

FOOD AND BEVERAGES ANALYSIS

ProductCa... ▾

Drink

Food

Channel ▾

Distri...

Online

Retail

Quarter ▾

Qtr 1

Qtr 2

Qtr 3

Qtr 4

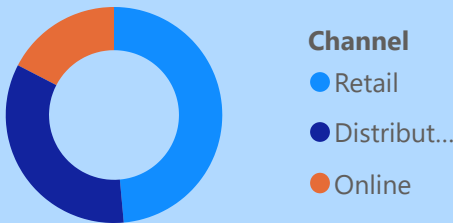
17.91M

Revenue

\$68.86

Avg_Ticket_Price

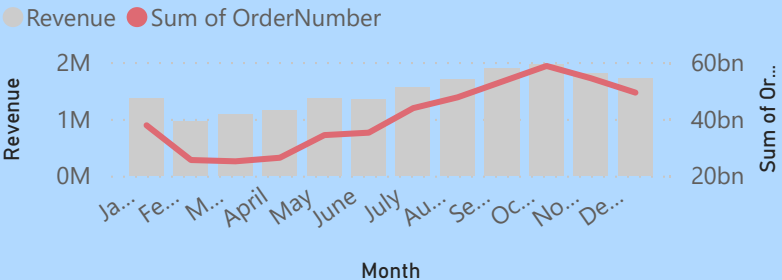
Revenue by Channel



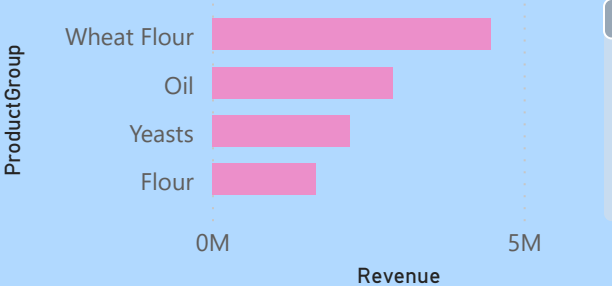
Revenue by ProductCategory



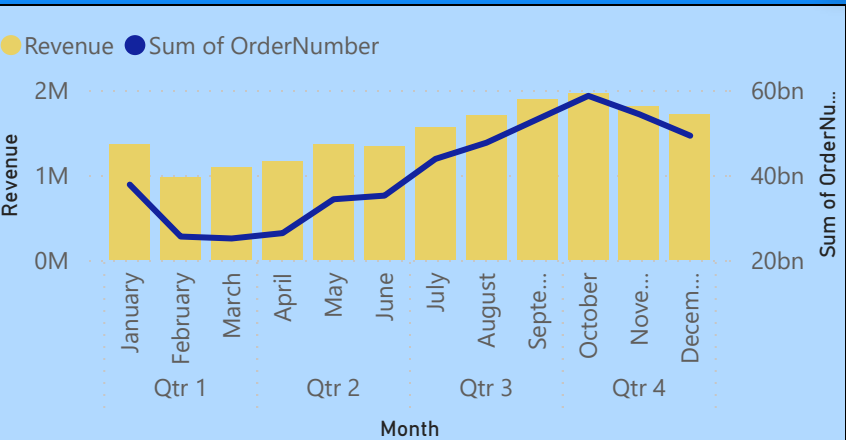
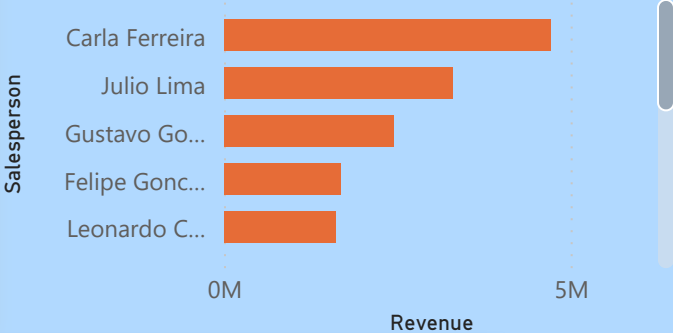
Revenue and Sum of OrderNumber by Month



Revenue by ProductGroup



Revenue by Salesperson



Salesperson	Avg_Ticket_Price	Count of OrderNumber	Revenue
Carla Ferreira	\$77.63	60642	47,07,402.55
Julio Lima	\$63.78	51765	33,01,482.32
Gustavo Gomes	\$73.56	33265	24,47,136.24
Felipe Goncalves	\$53.20	31508	16,76,337.10
Leonardo Cardoso	\$71.23	22571	16,07,711.70
Isabella Sousa	\$123.75	7033	8,70,301.84
Kaua Araujo	\$126.18	6510	8,21,424.61
Mateus Costa	\$60.77	12922	7,85,240.57
Gustavo Barros	\$54.90	12098	6,64,172.30
Julia Silva	\$43.44	15012	6,52,072.53
Total	\$68.86	260096	1,79,09,232.49