



COFFEE SHOP SALES

Sales Report

FILTER PANEL

Month

Jan 2023



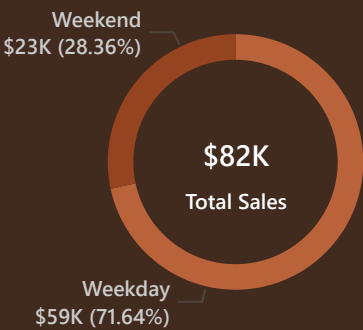
Jan 2023

Mon Tue Wed Thu Fri Sat Sun


						1
2	3	4	5	6	7	8
9	10	11	12	13	14	15
16	17	18	19	20	21	22
23	24	25	26	27	28	29
30	31					

Hover On this visual to see the details

Sales by weekday / weekend



Sales by store_location



Total Sales

\$82K

▲ +inf vs LM



Total orders

17314

▲ +inf vs LM




Total Quantity Sold

24870

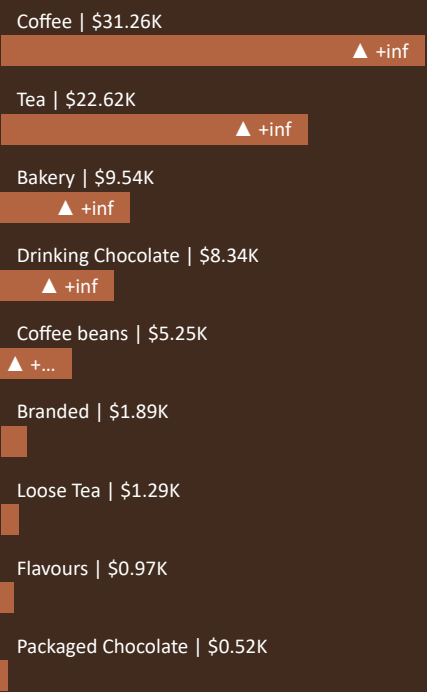
▲ +100.0% | +24.9k vs LM



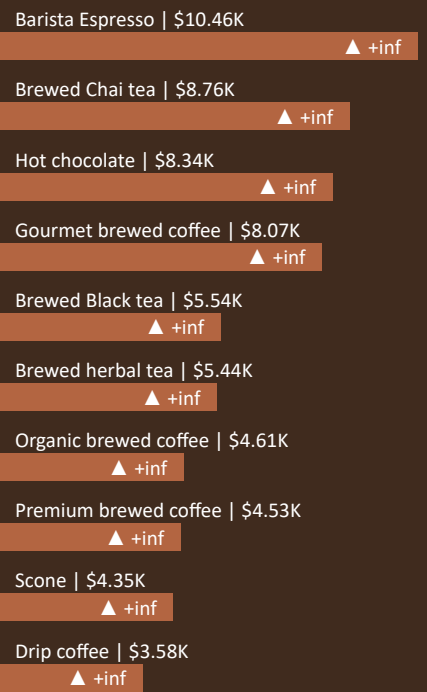
Sales trend over the period



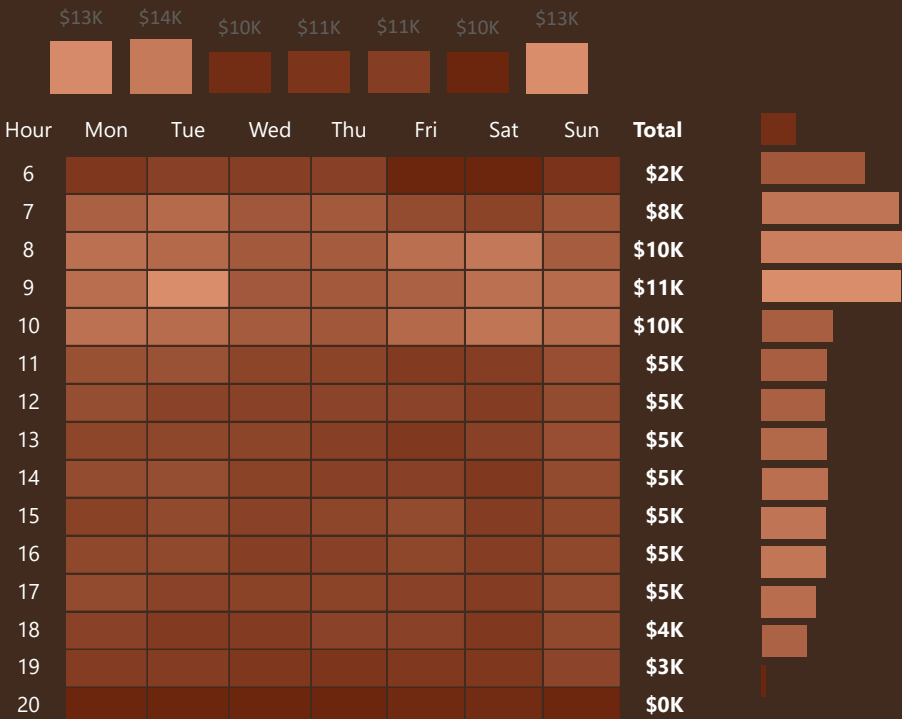
Sales by product category



Sales by product category



Sales by Days | Hours



Total Sales

\$6,98,812

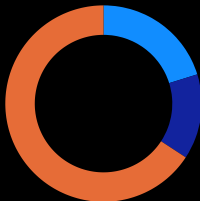
Total orders

149116

Total Quantity Sold

214470

01 January 2023



● Qua...

● orders

● Sales



vs LM

Total Sales

\$6,98,812

Total orders

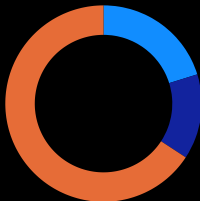
149116

Total Quantity Sold

214470

Fri

Hour No: 12



● Qua...

● orders

● Sales



vs LM