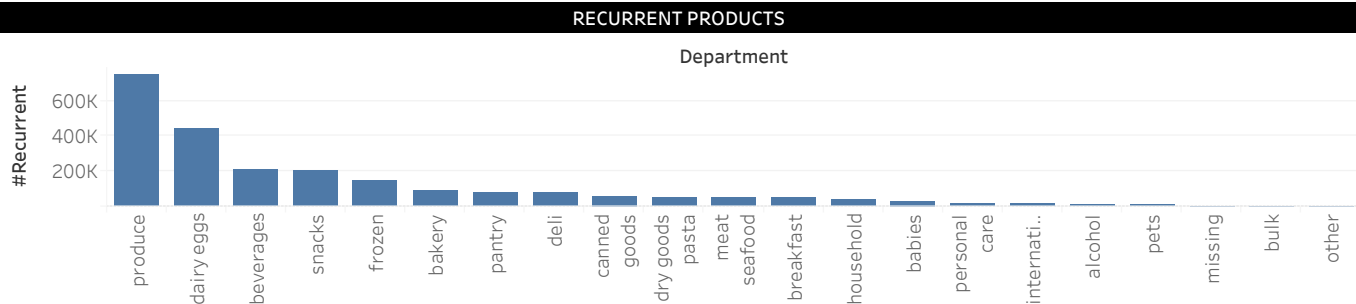
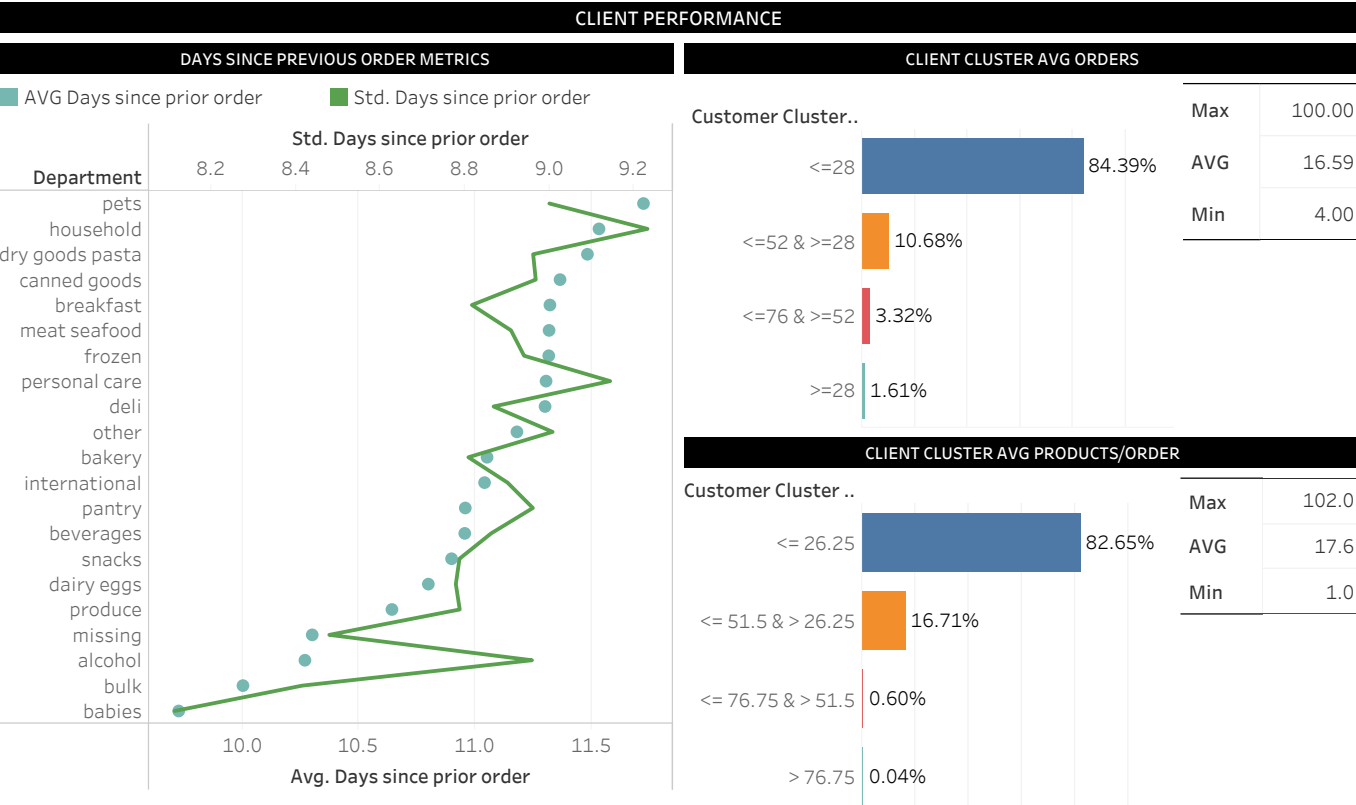
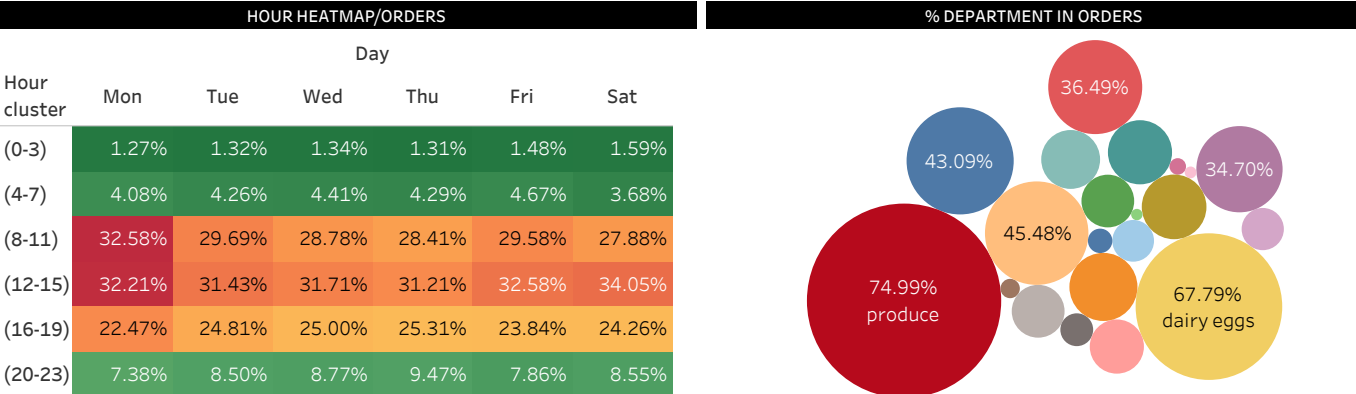
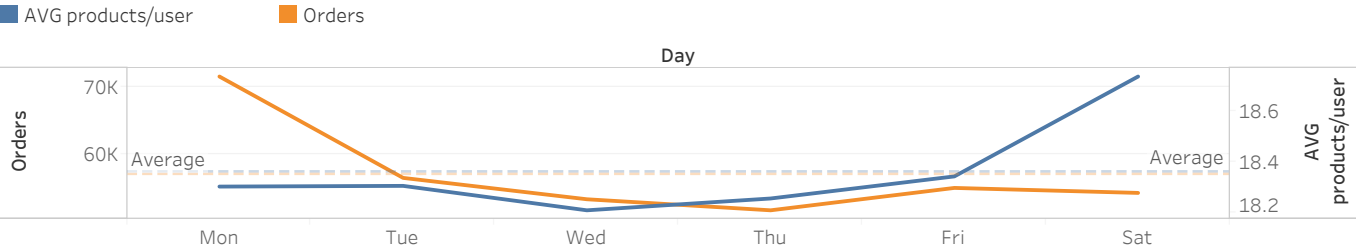


Users	Orders	Products	AVG orders/user	AVG products/user	AVG Days since prior order
25,000	414,772	3,923,788	17	18	11

WEEKDAY TENDENCY SALES



SALES DETAIL

PRODUCT PERFORMANCE DETAIL

Department	Avg. N Added to cart	Times first added	Orders	reordered	Users	AVG Days since prior order
alcohol	6	4,140	10,067	10,518	1,867	10
beverages	7	49,994	177,262	212,002	20,831	11
dairy eggs	7	79,491	264,223	439,044	23,160	11
pets	8	1,541	6,979	6,900	1,822	12
produce	8	109,555	292,303	747,775	23,463	11
bakery	8	14,094	105,700	88,076	16,958	11
household	8	10,244	56,932	35,807	13,476	12
meat seafood	8	8,466	69,125	47,842	13,892	11
other	9	539	4,098	1,672	2,166	11
deli	9	10,781	92,450	75,701	16,198	11
personal care	9	6,320	38,923	17,410	11,480	11
bulk	9	384	3,926	2,239	1,504	10
frozen	9	21,563	142,212	145,154	19,745	11
breakfast	9	6,732	63,436	47,217	13,856	11
snacks	9	27,115	167,968	200,321	21,097	11
missing	10	621	6,982	3,271	3,306	10
pantry	10	18,752	135,268	78,578	20,969	11
canned goods	10	7,655	81,961	57,852	16,093	11
international	10	2,372	26,944	12,275	9,347	11
dry goods pasta	10	6,314	72,513	48,194	15,143	11
babies	11	3,099	22,395	31,363	4,131	10

CLIENT PERFORMANCE DETAIL

user_id	Orders	N Products	AVG products/user	AVG Days since prior order
5360	57	2,561	74	7
23832	92	2,429	53	4
74315	100	2,367	42	4
6710	100	2,293	43	4
143402	88	2,277	58	4
145686	81	2,244	46	5
190736	66	2,213	58	6
97899	50	2,183	92	5
192287	98	2,006	69	4
193056	67	1,993	50	6
48632	74	1,950	58	4
151292	61	1,936	57	6
116698	90	1,883	40	4
95471	78	1,847	46	5
91263	100	1,840	33	1
112188	48	1,803	51	8
110479	100	1,744	43	4
25132	100	1,744	39	3
114229	100	1,733	48	2
188012	76	1,709	48	5
23170	100	1,684	30	3

