



# গ্রীণ লাইফ হসপিটাল Green Life Hospital









ডা. আহছান উল্যাহ খান টাওয়ার, উত্তর পাশ, পাবলিক হল সংলগ্ন, চৌমুহনী, নোয়াখালী।  
মোবাইল: 01886-232932, 01816-232933

ID No : 1689  
Patient's Name : Hasina Akter.  
Specimen : Whole Blood  
Ref. By : Self.

Test Date: 12-Dec-24  
Age : 38 Yrs.  
Sex : Female

(Estimations were carried out by Dymind Automated Haematology Analyzer & Verified manually)

## HAEMATOLOGY REPORT

Test Name	Result	Reference Range	Histogram
Hemoglobin (Hb%)	10.9 gm/dl	M: 12-18 g/dl. F & Child: 11.0-16.5 g/dl Infant: 13.0 - 19.0 g/dl	
ESR(Westergren)	25 mm/1st hr	Male:0-10, F:0-20 mm/1st hr	
TOTAL WBC COUNT	9,940 /cumm	Adult: 4000 - 11000, Infant: 6000-18000, Child: 5000-15000, At Birth: 10,000-25,000	
DIFFERENTIAL COUNT			
Neutrophils	67 %	Adult: 40 - 75, Child: 20-50 %	
Lymphocytes	29 %	Adult: 20 - 45, Child: 40 - 75 %	
Monocytes	03 %	02 - 08 %	
Eosinophils	01 %	01 - 06 %	
Basophils	00 %	00 - 01 %	
Total Cir. Eosinophils	99 /cumm	50 - 450/cumm	
RBC COUNT	4.47 m/ul	M: 4.5-6.5, F: 3.8-5.8 m/ul	
HCT/PCV	34.9 %	M: 40-54%, F:37-47%	
MCV	78.0 fL	76 - 94 fL	
MCH	24.5 pg	27 - 32 pg	
MCHC	31.4 g/dL	29 - 34 g/dL	
RDW-CV	15.1 %	10 - 16 %	
RDW-SD	40.5 fl	35 - 56 fl	
Platelet Count	4,18,000 /cumm	1,50,000 - 4,50,000/cumm	
MPV	9.0 fL	7.0 - 11.0 fL	
PDW	9.5 %	10 - 18 %	
PCT	0.375 %	0.1 - 0.2 %	
P-LCR	19.7 %	11.0-45.0 %	
P-LCC	82 fL	30 - 90 fL	

WBC Curve

RBC Curve

PLT Curve

Counter Signature By  
Medical Officer  
Green Life Hospital(PVT),  
Chowmuhani, Noakhali

Lab Incharge  
ANOWAR HOSSAIN  
Diploma In Pathology (BTEB).  
National Institute Of Technology(NIT).  
Reg:-4233381  
MT(Dept. Of Pathology & Immunology)  
Green Life Hospital, Chowmuhani