



# Regional Sales Revenue Analysis Dashboard

180.50K

Sum of Orders.Sales

23.2...

Sum of Orders.Profit

1

Count of  
Orders.Country

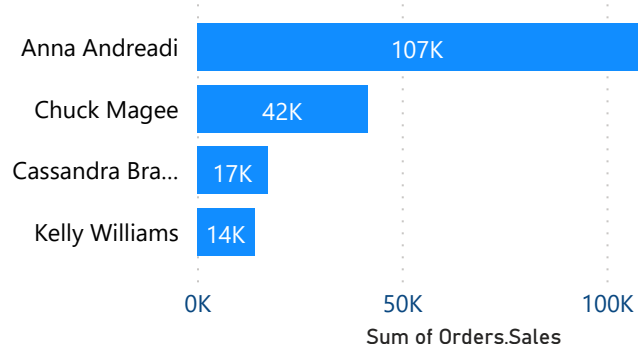
3K

Sum of  
Orders.Quantity

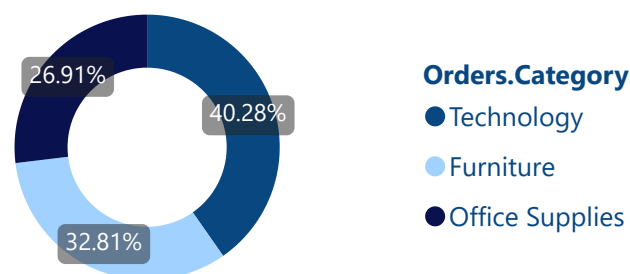
800

Count of  
Orders.Category

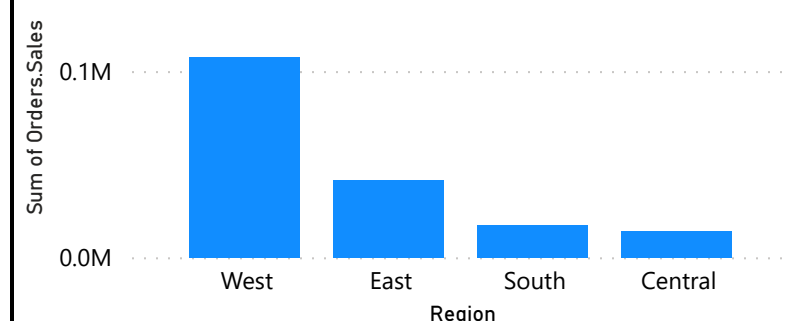
Sum of Orders.Sales by Person



Sum of Orders.Sales by Orders.Category



Sum of Orders.Sales by Region



Sum of Orders.Sales by Year and Month



Product Name

"While you Were Out"...	#10- 4 1/8" x 9 1/2"...
#10- 4 1/8" x 9 1/2"...	#10 Gummed Flap White...
#10 Self-Seal White...	#10 White Business...
#10-4 1/8" x 9 1/2"...	#6 3/4 Gummed Flap...

Person

Anna Andreadi	Cassandra...
Chuck Magee	Kelly Williams

Count of Month by Year

2014	2015	2016
2017		



22, Oke-Ila street, Ado Ekiti,  
Ekiti state  
Redge.ng



admin@redge.ng



02013309447

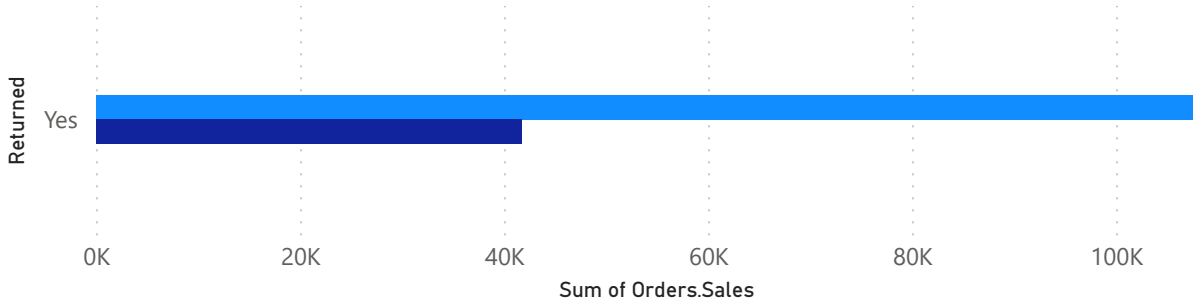
Auto recovery contains some recovered files that haven't been opened.

View recovered files

Person	Central	East	South	West	Total
Anna Andreadi				725,457.82	725,457.82
Chuck Magee		678,781.24			678,781.24
Kelly Williams	501,239.89				501,239.89
Cassandra Brandow			391,721.91		391,721.91
Total	501,239.89	678,781.24	391,721.91	725,457.82	2,297,200.86

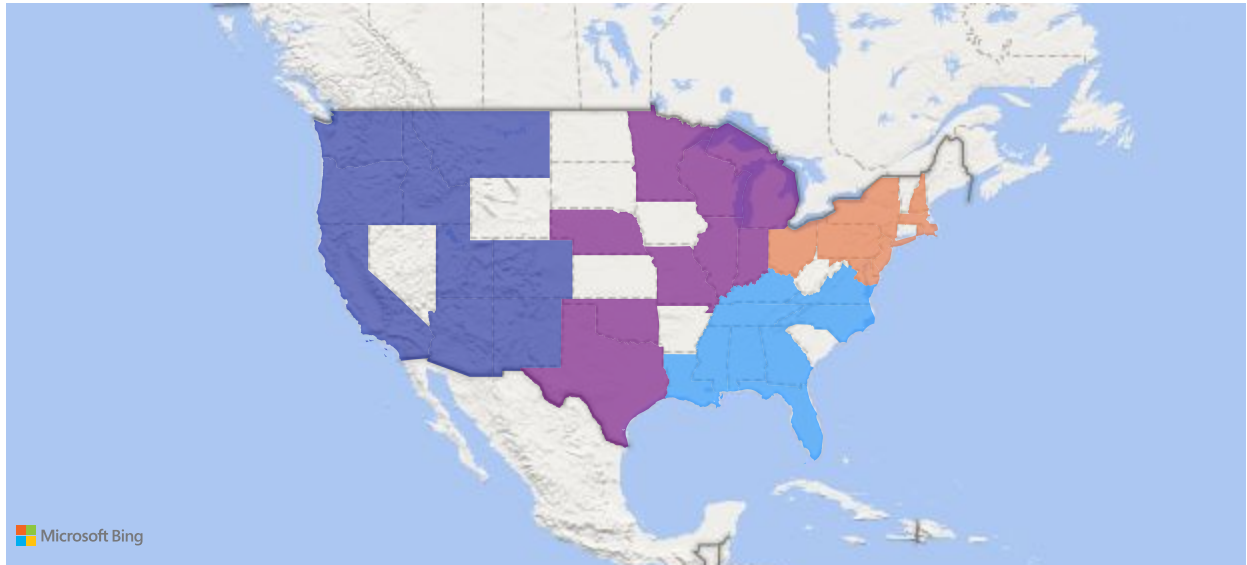
Sum of Orders.Sales by Returned and Person

Person Anna Andreadi Chuck Magee

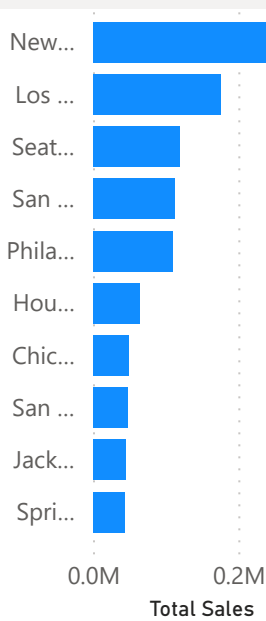


Sum of Orders.Sales by State and Region

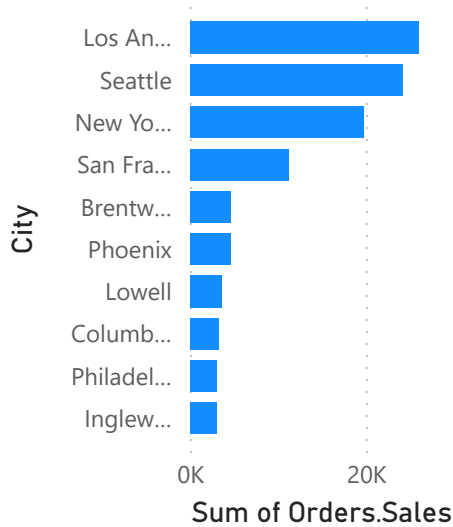
Region Central East South West



City	Sum of Sales
Jacksonville	22,638.48
2698	22,638.48
Lafayette	17,499.95
6827	17,499.95
Seattle	13,999.96
8154	13,999.96
New York City	11,199.97
2624	11,199.97
Newark	10,499.97
4191	10,499.97
Detroit	9,892.74
9040	9,892.74
Minneapolis	9,449.95
4000	9,449.95
Total	121,430.87



Retur... Yes



Sum of Sales by City and Ship Mode

Ship Mode First Class Same Day Second Class Standard Class

