
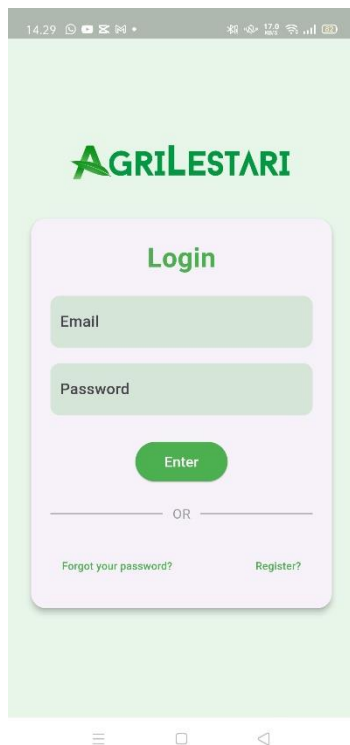


LAPORAN RESPONSI TAMPILAN USER INTERFACE APLIKASI FLUTTER

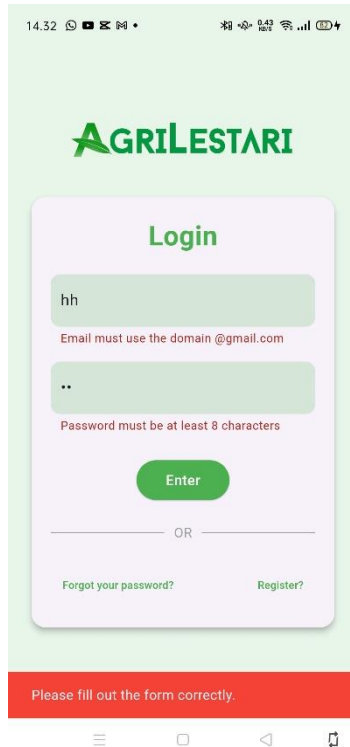
1) Tampilan Halaman Splash Screen



2) Tampilan Halaman Login

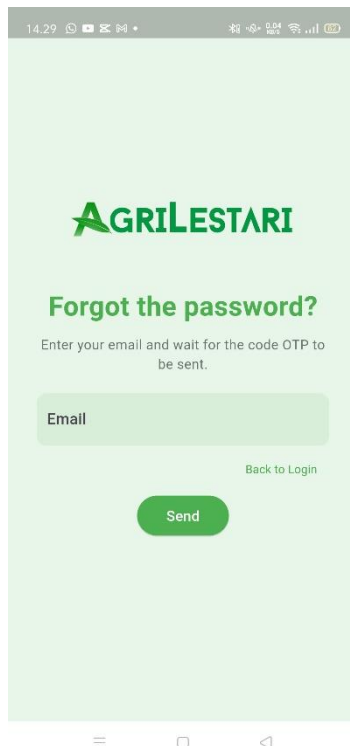


Pada semua pengisian form, jika inputan tidak sesuai ketentuan, maka muncul peringatan seperti pada contoh gambar berikut:



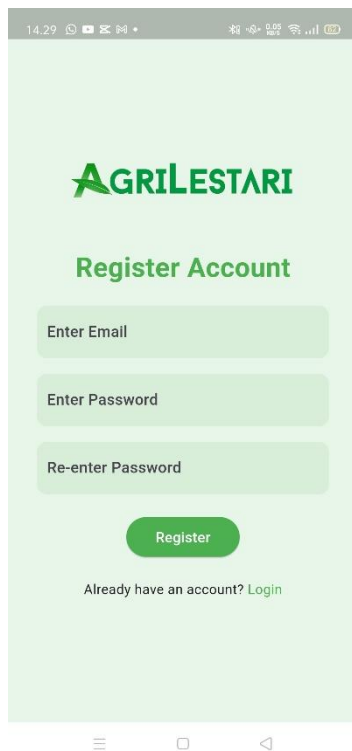
The screenshot shows the AGRILESTARI Login page. The email input field contains 'hh' and has a red error message below it: 'Email must use the domain @gmail.com'. The password input field contains two asterisks and has a red error message below it: 'Password must be at least 8 characters'. A green 'Enter' button is visible. Below the login form, there are links for 'Forgot your password?' and 'Register?'. At the bottom of the screen, a red banner displays the message: 'Please fill out the form correctly.'.

3) Tampilan Halaman Lupa Password

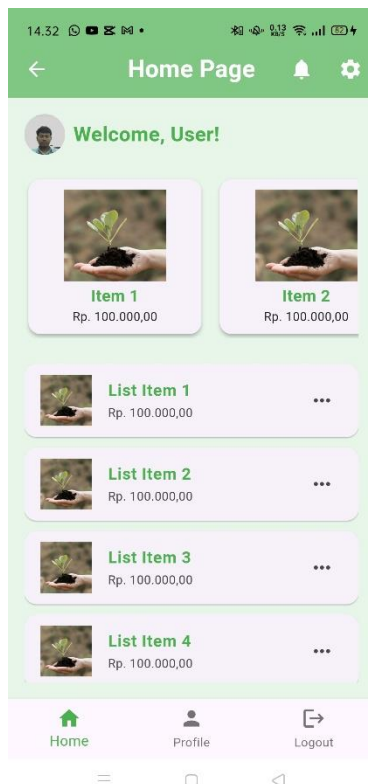


The screenshot shows the AGRILESTARI 'Forgot the password?' page. It features the AGRILESTARI logo at the top. Below the logo, the title 'Forgot the password?' is displayed in green. Underneath, a subtitle reads: 'Enter your email and wait for the code OTP to be sent.' There is an input field labeled 'Email'. To the right of the input field is a link that says 'Back to Login'. At the bottom, there is a green 'Send' button.

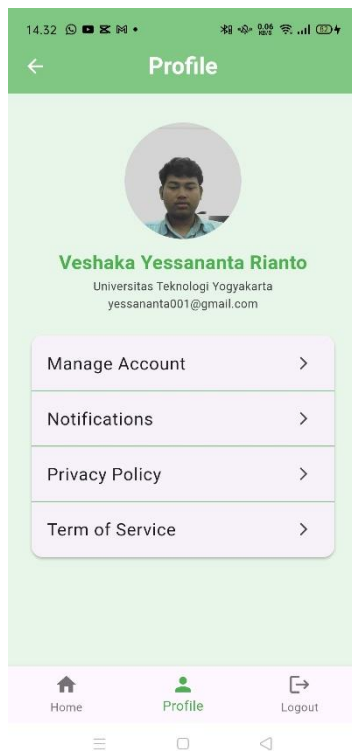
4) Tampilan Halaman Daftar Akun



5) Tampilan Halaman Home



6) Tampilan Halaman Profile



7) Tampilan Halaman Edit Profile

