



# UK Visas and Immigration

49.72M

Visa Decisions Made

42.34M

Visas Granted

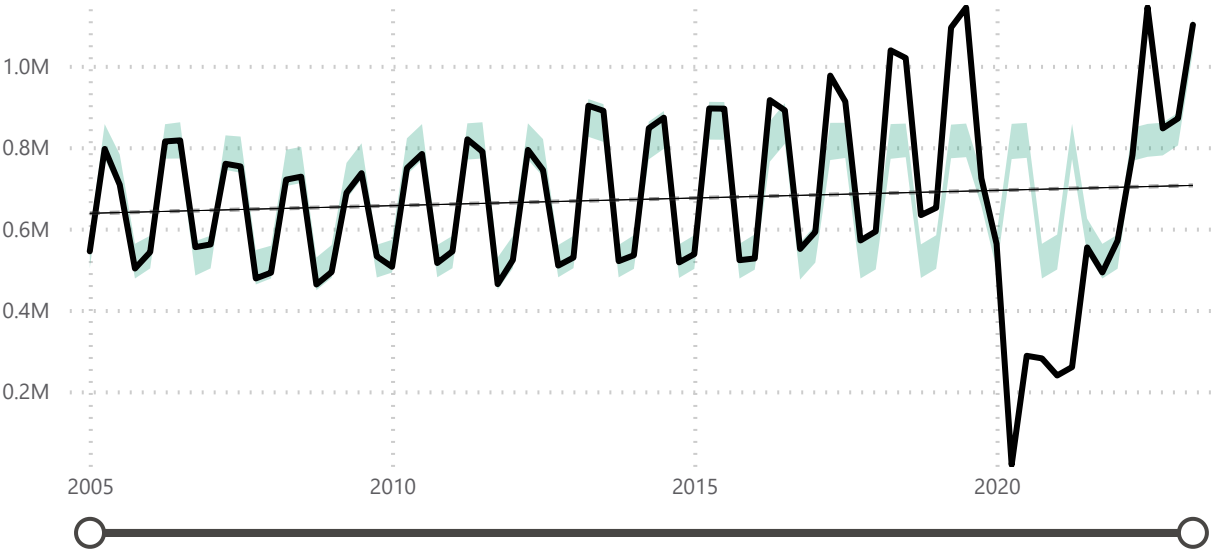
76

Visa Type Subgroups


14.18%

Overall Refused Rate

Quarterly Decisions Trending



Decisions by Visa Type Group



Top 10 Visa Type Subgroups	Total Decisions	Refused rate
Visitor	35,011,201	14.67%
Tier 4 - General Student	3,006,928	10.01%
Student - legacy route	1,328,929	30.79%
Student	1,243,190	1.91%
Short-term study (previously Student Visitor)	1,155,667	12.68%
Family: Partner	793,231	16.29%
EEA Family Permit	617,844	31.80%
Transit	534,465	8.31%
Work Permit	457,105	5.96%
Skilled Worker - Health & Care	396,903	3.68%

Quarterly Decisions Made

1,100.99K✓

Previous Quarter: 870.81K  
(+26.43%)

Quarterly Visas Granted

926.88K✓

Previous Quarter: 699.76K  
(+32.46%)

Quarterly Refused Rate

15.23%✓

Previous Quarter: 18.57%  
(+3.34%)

Most popular Visa Type:

Visitor

Most Refused Visa Type:

EU Settlement Scheme pe...

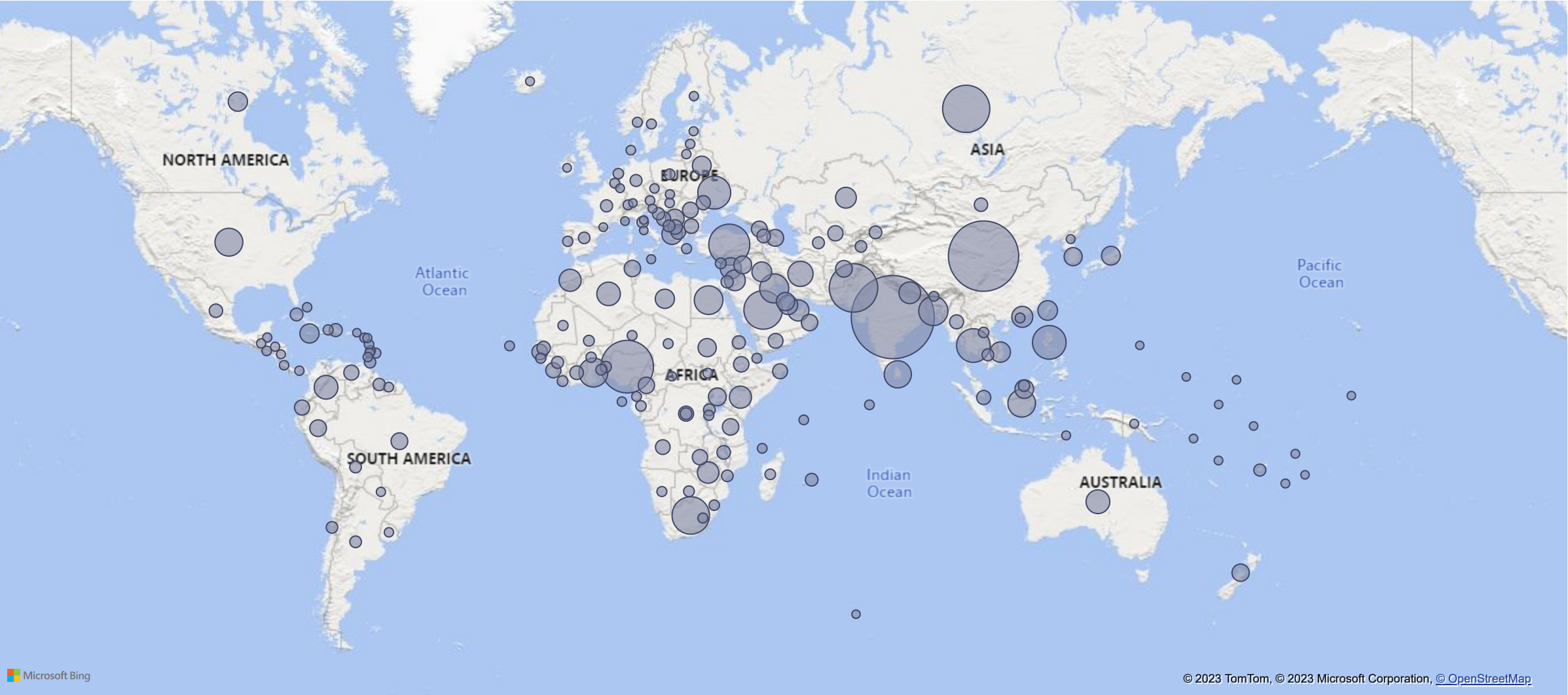




Select all	Africa Sub-Saharan	America North	Asia East	Asia South East	EU 2	EU Other	Middle East
Africa North	America Central and S...	Asia Central	Asia South	EU 14	EU 8	Europe Other	Oceania

Visa type group

All





## Visa Type Group ×

Work

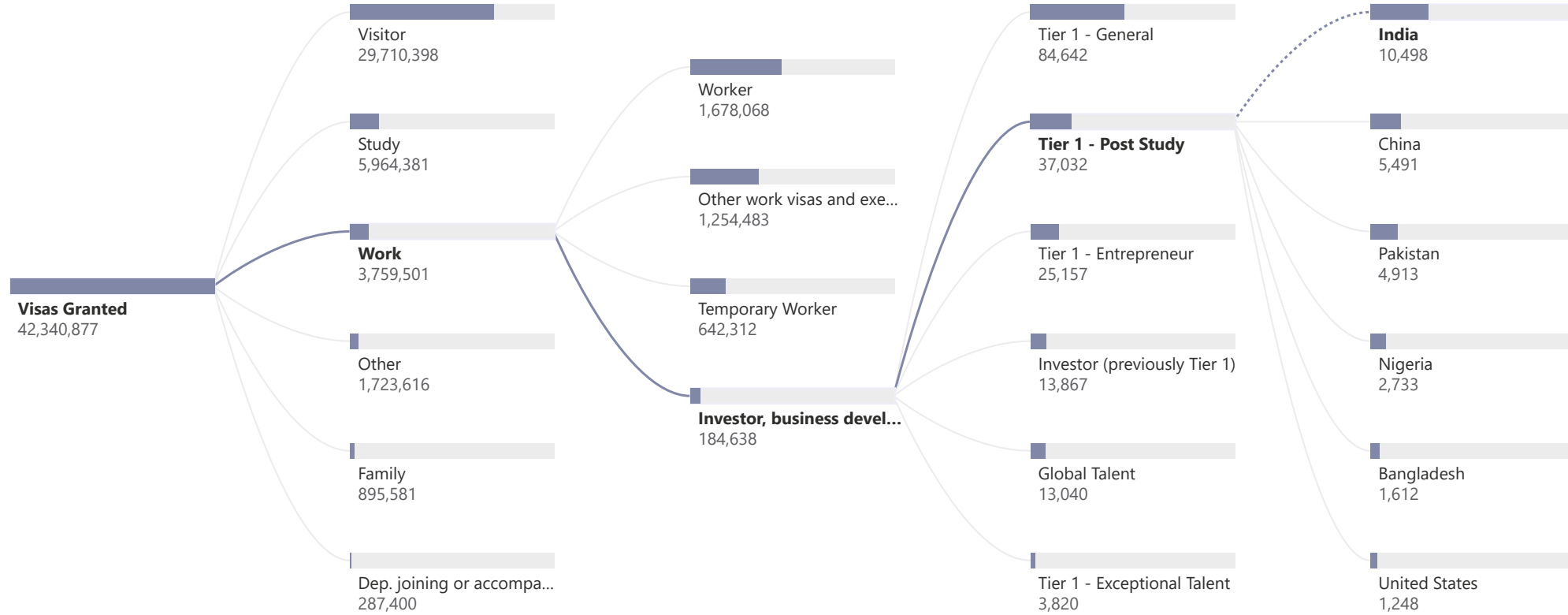
## Visa Type ×

Investor, business develo...

## Visa Type Subg... ×

Tier 1 - Post Study

## Nationality ×

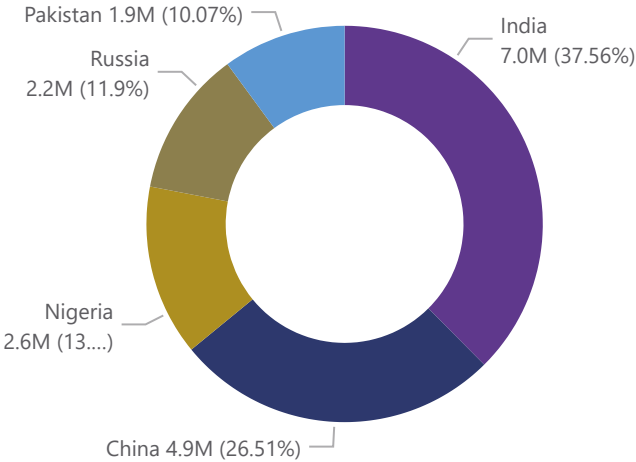




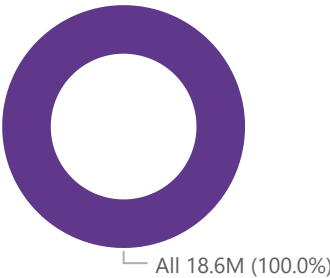
Selected Visa Subgroup:

Visitor

Total Decisions by Nationality



Total Decisions by Applicant type



2019

Most Decisions Made

2019

Most Visas Granted

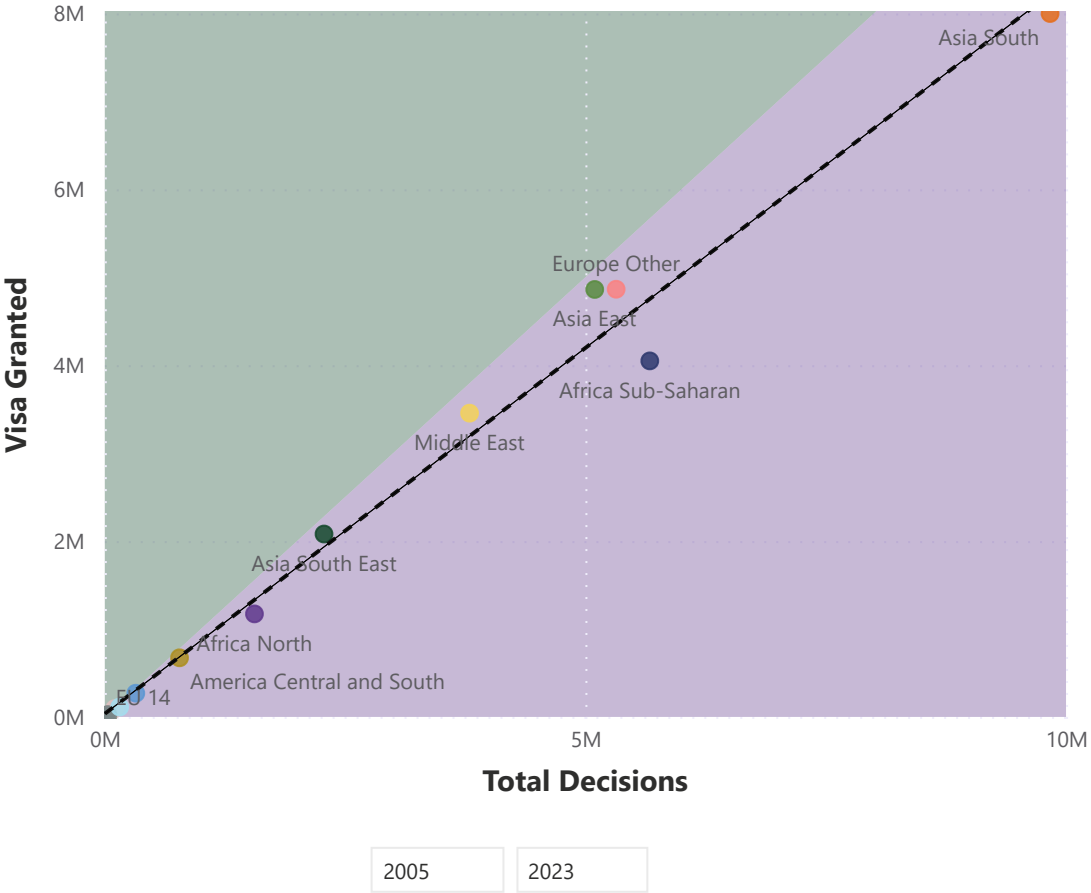
2021

Highest Refused Rate

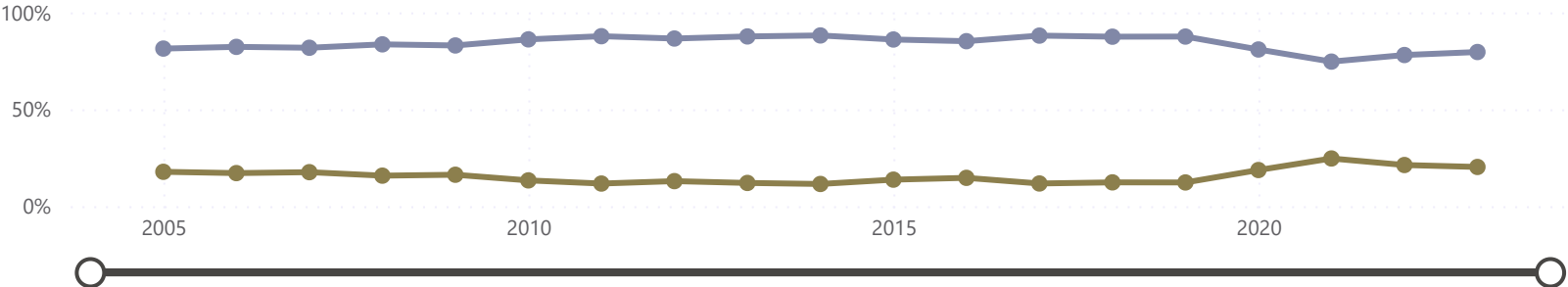
2014

Highest Issued Rate

Total Decisions vs. Visa Granted by Region



Issued rate Refused rate





As of 2022, there are 10 new visa subgroups. The majority of them are part of the work/temporary work Schemes and the Ukraine Visa Schemes.



35% of the Seasonal Worker Visas issued go to Central Asia's "-stan" countries ( Kazakhstan, Kyrgyzstan, Tajikistan, Turkmenistan, and Uzbekistan).



Oceania accounts for more than 56% of applicants for UK ancestry visas.



Joining or accompanying: other visa has a massive refused rate over 70% and it has been continuously rising since 2019.



For every Tier 1-Post Study main applicant from Bangladesh, there are on average 6.89 dependants while other countries have substantially less.



At 98.2%, The Netherlands has the highest percentage of student visas issued in all of Europe.



Nearly one-third of applications for children's students come from Hong Kong.

