



HOSPITAL EMERGENCY RESPONSE ANALYSIS

BY OKE OLAYINKA

TOTAL NO OF PATIENTS



MALE



FEMALE



MIN-MAX PATIENT'S AGE
1-79

MAX WAITING TIME
60:00:00

date 1

All Periods

MONTHS

2019

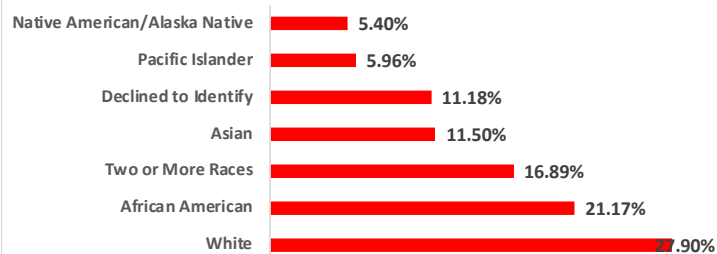
JAN

FEB

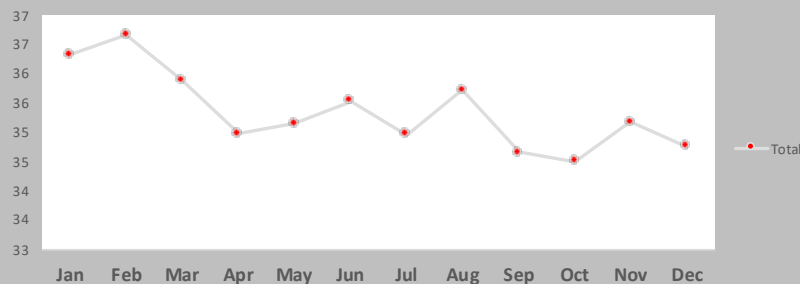
MAR

APR

PATIENT RACE DISTRIBUTION



AVERAGE WAIT TIME BY MONTH



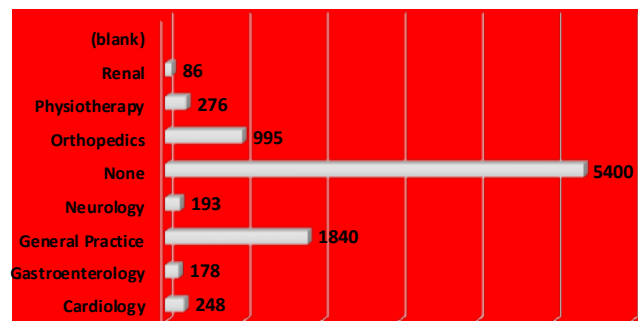
patient_gender

NC
M
F
(blank)

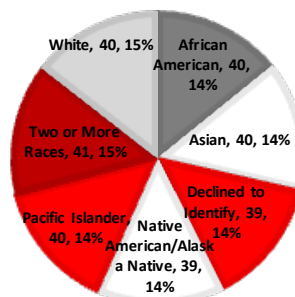
department_referral

Cardiology
Gastroenterology
General Practice
Neurology
None
Orthopedics
Physiotherapy
Renal
(blank)

PATIENT REFERRAL DISTRIBUTION



PATIENT RACE ,AVG PATIENT_AGE,AVG PATIENT_WAIT_TIME



DEPARTEMENT REFERRAL BY WAIT_TIME

