

Manufacturers

7

Average Calories

107

Average Fiber

2.15

Cereals Analysis

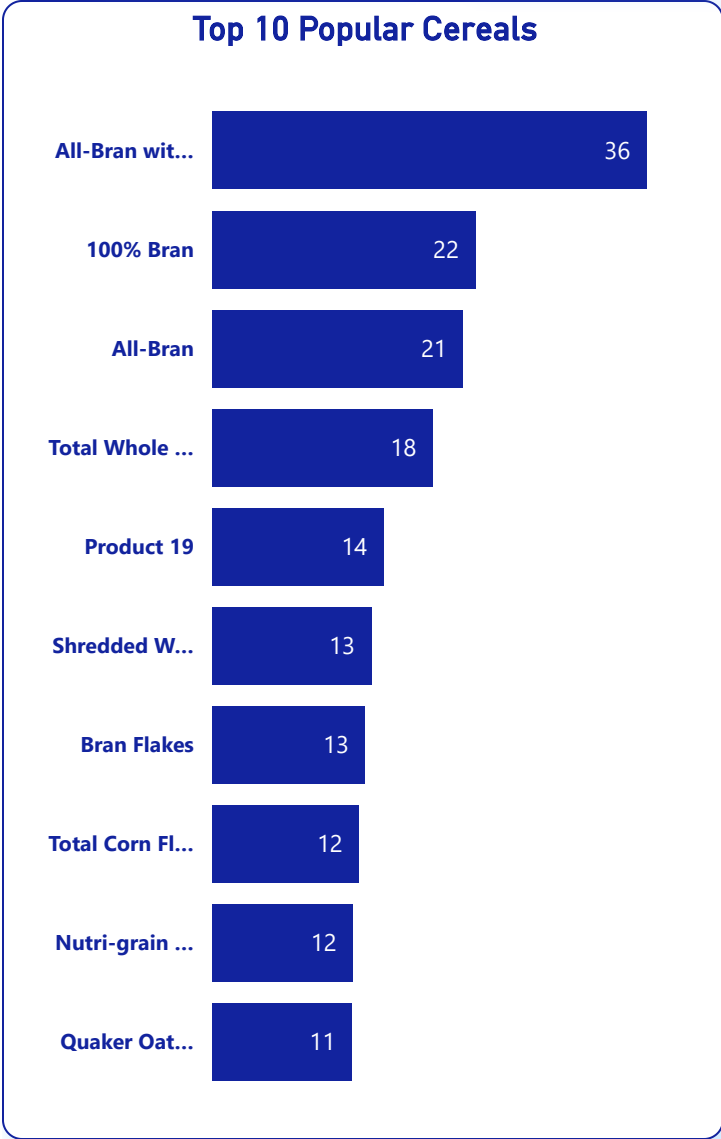
Cereal Name

All

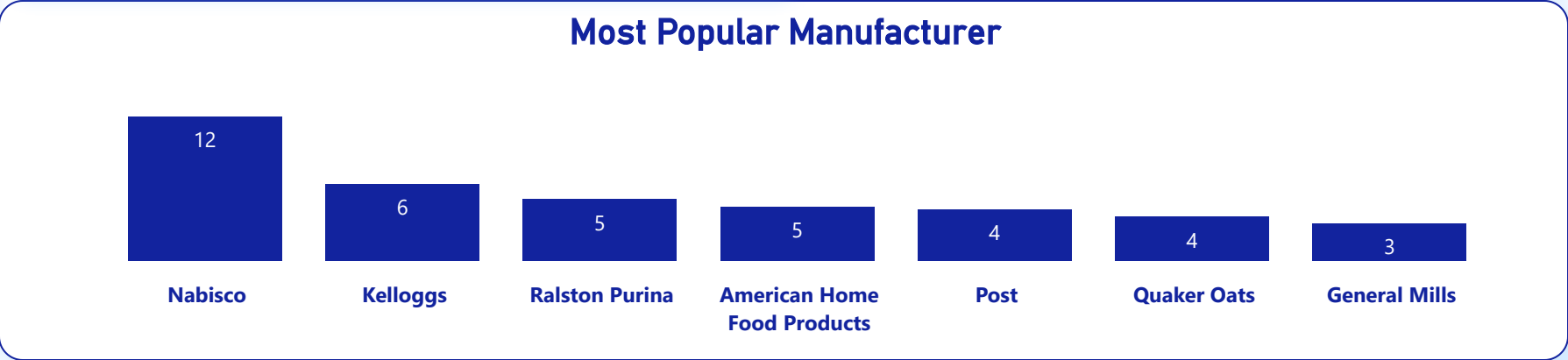
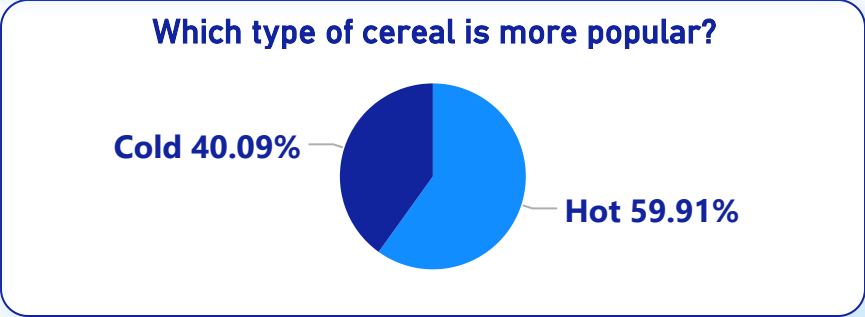
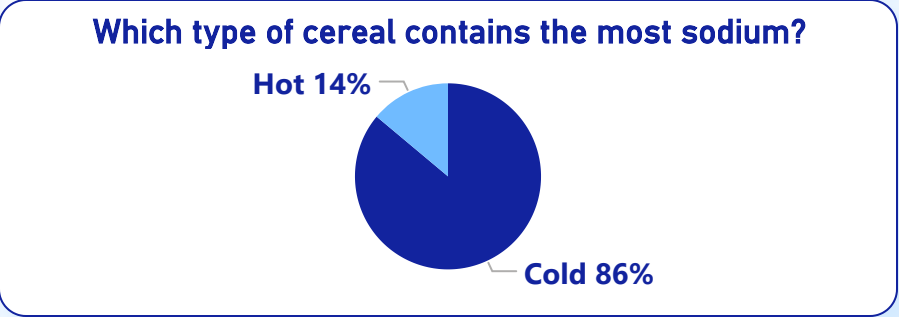
Cereal Type

Cold

Hot



Manufacturer	Average Calories	Average Fiber	Average Sugar	Average Vitamin	Average Fat	Average sodium
General Mills	111.36	1.27	7.95	35.23	1.36	200.45
Kelloggs	108.70	2.74	7.57	34.78	0.61	174.78
American Home Food Products	100.00	0.00	3.00	25.00	1.00	0.00
Post	108.89	2.78	8.78	25.00	0.89	146.11
Ralston Purina	115.00	1.88	6.13	25.00	1.25	198.13
Quaker Oats	95.00	1.34	5.25	12.50	1.75	92.50
Nabisco	86.67	4.00	1.83	8.33	0.17	37.50



Build visuals with your data

Select or drag fields from the **Data** pane onto the report canvas.

