

hello@yoannchevessier.fr
Kipers

Date: 27-05-19

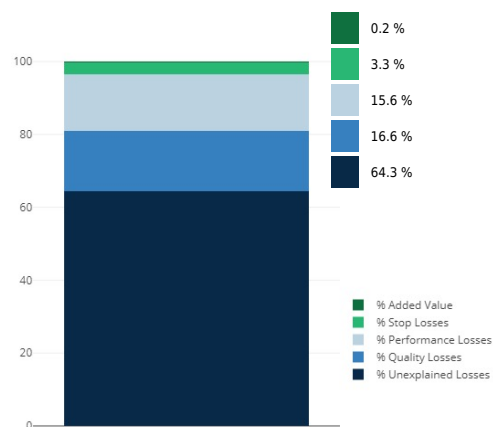
Data entered by you

NUMBER OF WORKING DAYS	WORK ROTATION	QUALITY RATE	PLANNED DOWNTIME	UNPLANNED DOWNTIME	NOMINAL LINE SPEED	REAL LINE SPEED
320 (days/year)	1 x 8h	95 %	31 (days/year)	48 (days/year)	8000 (ut/h)	6500 (ut/h)

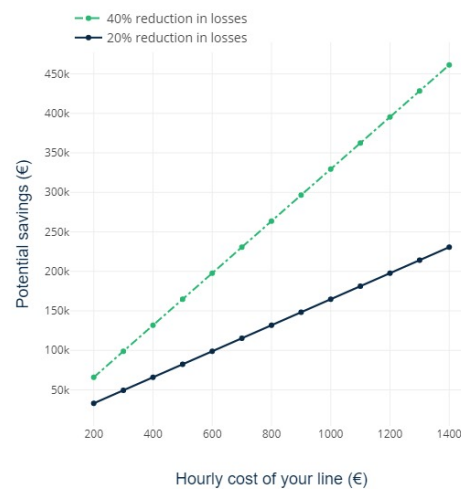
Aggregate indicators

RATES	
AVAILABILITY	83.3 %
PERFORMANCE	81.2 %
QUALITY	95.0 %
Added-values time 64.3 %	

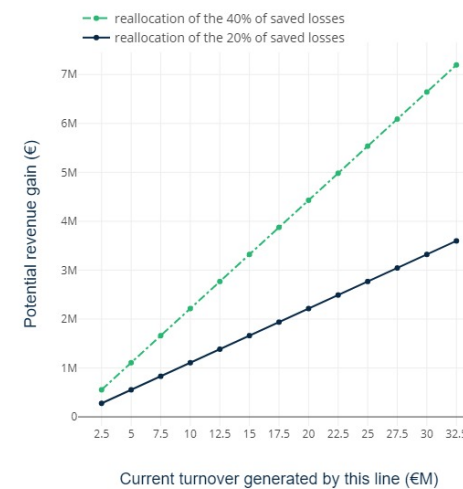
Breakdown of your activity (% time)



Estimated savings by reducing your losses



Potential revenue gain



These results are simplified estimates based on the information you have entered.
Contact us for a more detailed analysis appropriate to your situation.