

# Super store Sales Dashboard

Central East South West

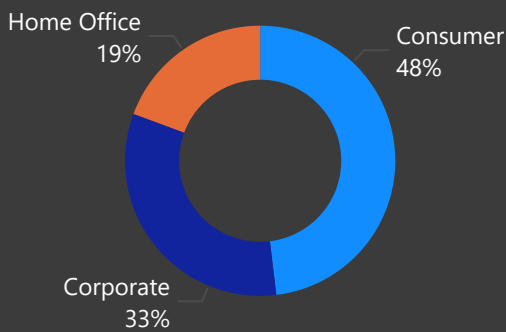
Sales  
1.6M

Sales  
22K

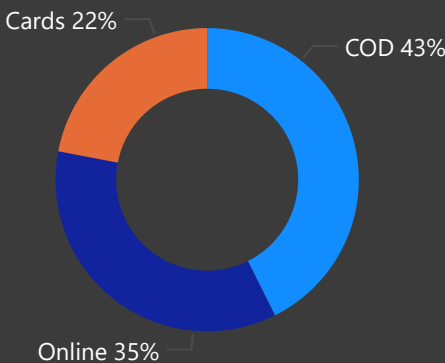
Sales  
175K

Sales  
4

## Sum of Sales by Segment

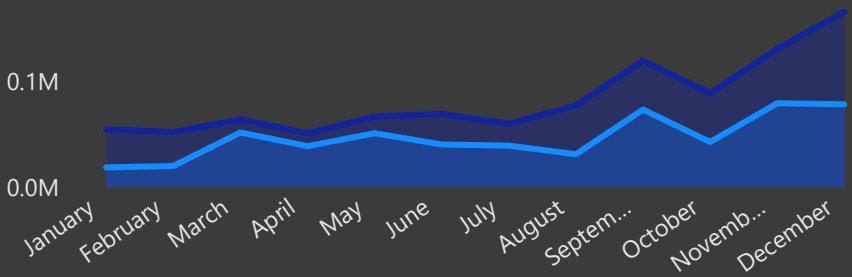


## Sum of Sales by Payment Mode

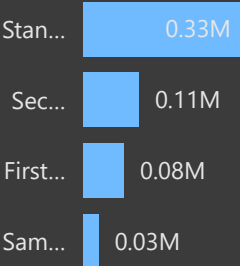


## Monthly sales of YoY

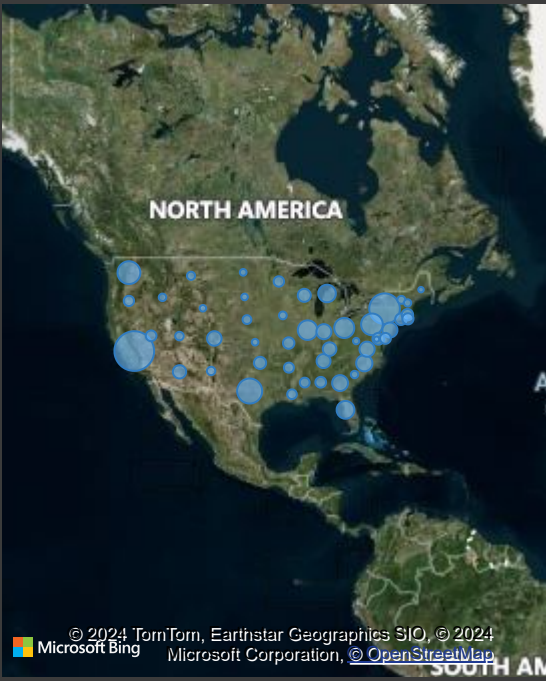
Year ● 2019 ● 2020



## Sales by ship mode

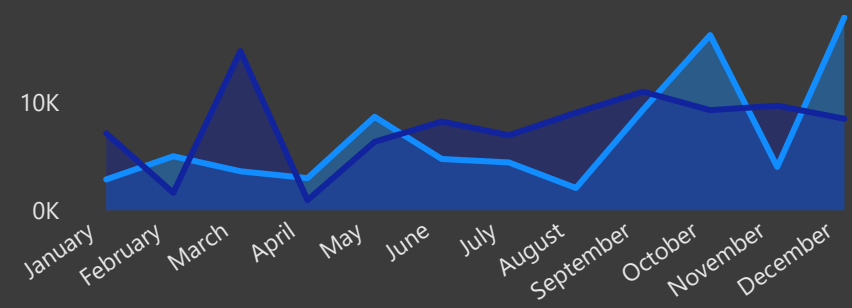


## Sum of Sales and Sum of Profit by State




## Monthly Profit of YoY


Year ● 2019 ● 2020



## Sub Category

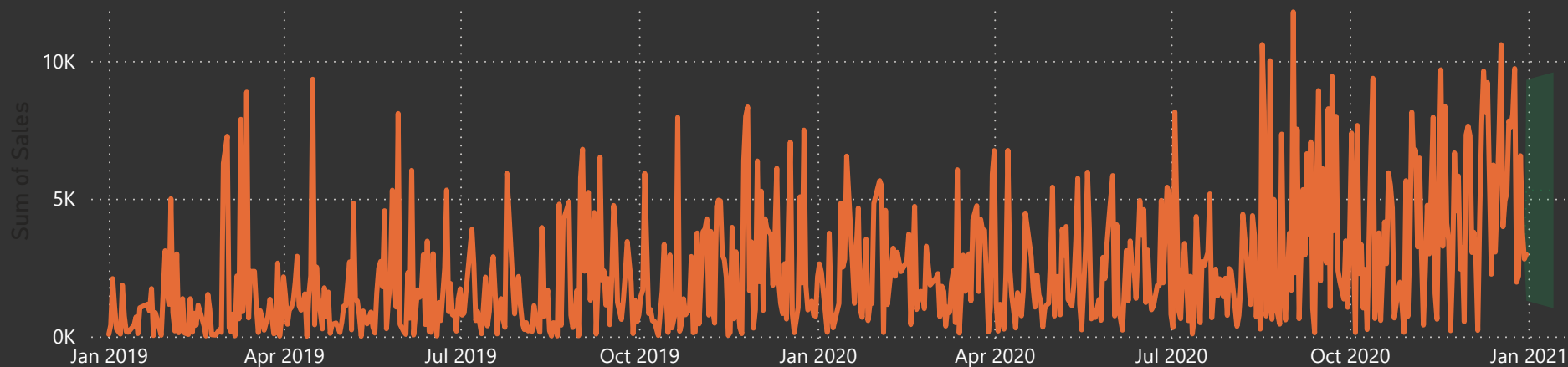


## Sales by Category

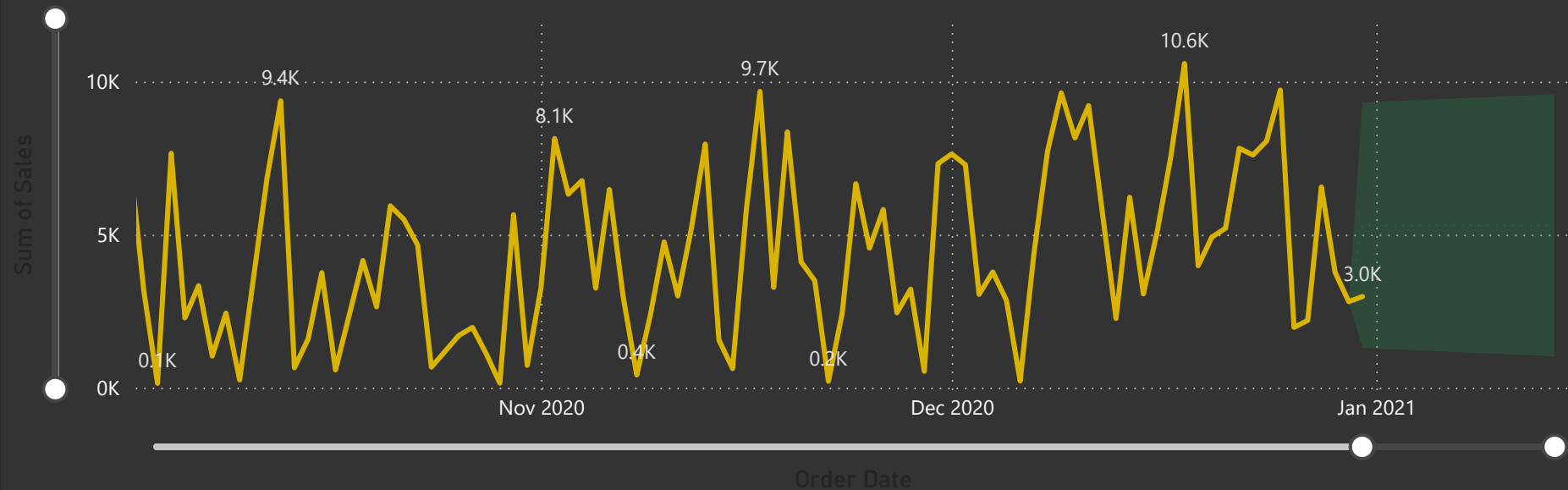


# Superstore Sales Forecast- 15 Days Forecast

## Sales forecast- 15 Days



## Sales forecast-15 days



## Sales by States

S... 0.00M 0.34M

Calif...	0.34M
New ...	0.19M
Texas	0.12M
Wash...	0.09M
Penn...	0.08M
Ohio	0.07M
Illinois	0.06M
Florida	0.05M
Michi...	0.05M
Nort...	0.04M
Geor...	0.04M
Virgi...	0.03M
New ...	0.03M
India...	0.03M
Color...	0.03M
Tenn...	0.03M
Kent...	0.02M
Arizo...	0.02M
Wisc...	0.02M
Okla...	0.02M
Maryl...	0.02M
Conn...	0.02M
Miss...	0.01M
Mass...	0.01M
Rhod...	0.01M