

Credit Card Customer Report

Q4

Q3

Q2

Q1

Week_Start_Date

All

Total Revenue

55M

Total Interest

7.84M

Transaction
Income

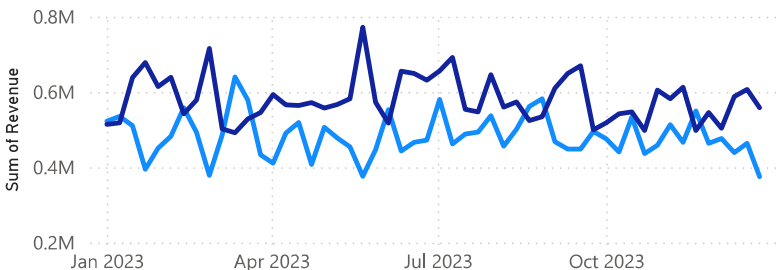
576M

CSS

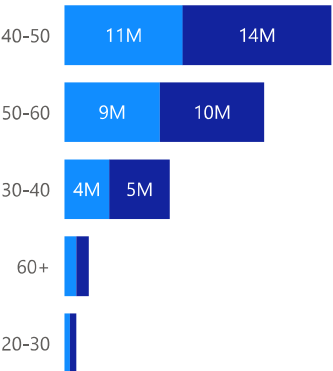
3.19

Revenue by Week

Gender ● F ● M



Age Group



F

M

Silver

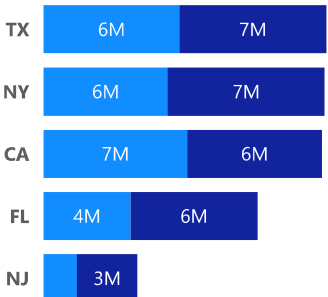
Blue

Gold

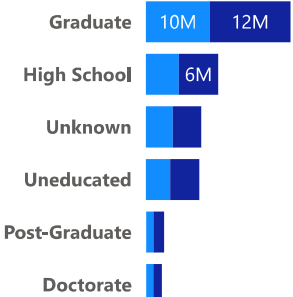
Platinum

Customer_Job	Sum of Revenue	Sum of Total_Trans_Amt	Sum of Income
White-collar	10114656	8221742	103930055
Selfemployed	8261758	6395026	75313288
Retirees	4535184	3623120	48675030
Govt	8111701	6507875	88773989
Businessman	17387832	14285412	186959919
Blue-collar	6904279	5488838	72262158
Total	55315410	44522013	575914439

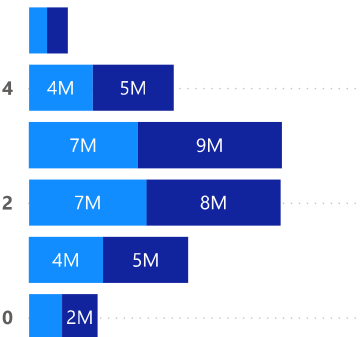
Top 5 States



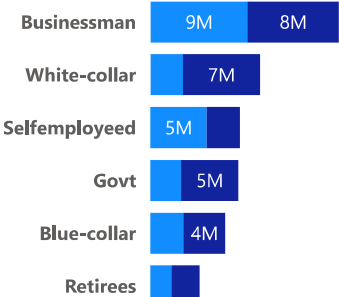
Education Level



Dependent Count



Customer Job



Revenue by Marital Status

