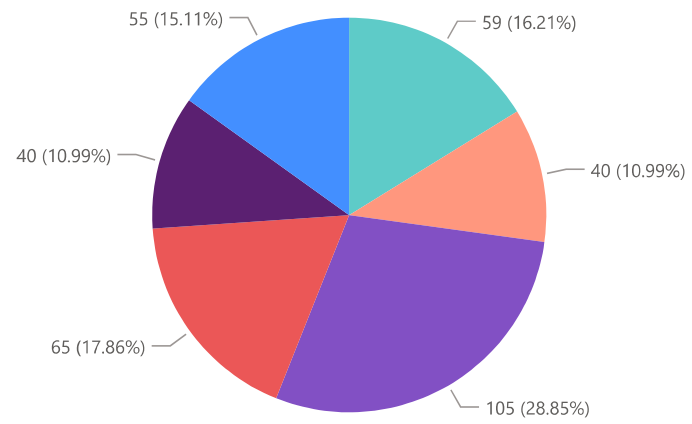


Quantity by Vendors

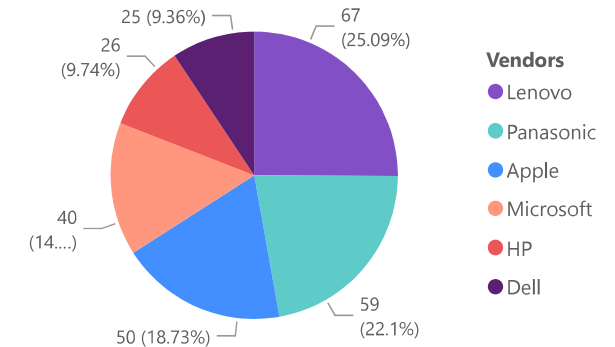
Vendors ● Panasonic ● Microsoft ● Lenovo ● HP ● Dell ● Apple



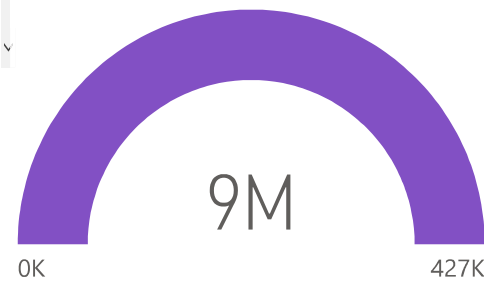
Title	Vendors	Customer name	Quantity	Price	City	Total_sales
Desktop	Apple	Jeff	6	35000	Columbus	210000
Desktop	Apple	Jeff	9	41000	Texas	369000
Desktop	Dell	Mark	10	28000	Washington	280000
Desktop	Dell	Robert	15	25000	California	375000
Desktop	HP	John	11	29000	NewYork	319000
Desktop	Lenovo	John	12	35000	NewYork	420000
Laptop	HP	Paul	15	35000	Chicago	525000
Laptop	Lenovo	Mark	23	42000	Texas	966000
Laptop	Lenovo	Paul	12	35000	Chicago	420000
SmartPhone	Apple	John	10	17000	NewYork	170000
SmartPhone	Apple	Robert	25	61000	California	1525000
SmartPhone	Lenovo	John	20	15000	Columbus	300000
SmartPhone	Microsoft	Jason	18	25000	NewYork	450000
SmartPhone	Panasonic	Mark	23	20000	Texas	460000
TV	Microsoft	Donald	8	35000	Columbus	280000
TV	Microsoft	Jeff	10	40000	Columbus	400000
Total			267	634000		8549000

Title	MAX_PRICE
Desktop	41000
Laptop	42000
SmartPhone	61000
TV	40000
Total	61000

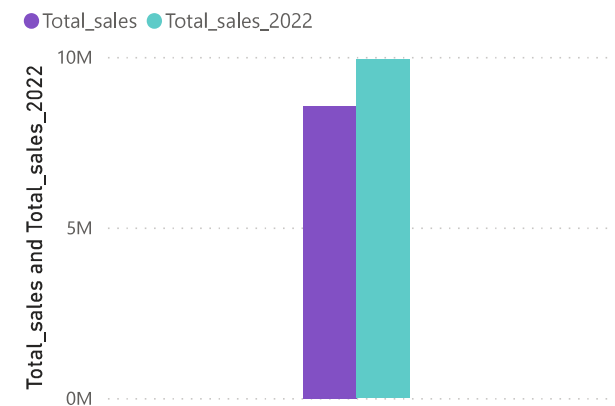
Quantity by Vendors



Total_sales, avg_total_sales and Total_sales_2022



Total_sales and Total_sales_2022



495.84K

avg_total_sale_2022

427K

avg_total_sales