

FileHomeInsertModelingViewOptimizeHelp

ThemesPage viewMobile layoutGridlinesLock objectsSnap to gridFiltersBookmarksSelectionPerformance analyzerSync slicers

HR3 • Last saved: 11/17/2023 at 4:32 PM

Search


Sign in

Share

FiltersVisualizationsData


HR ANALYTICS DASHBOARD

DEMOGRAPHICS




Ademograohics report summarizes employee statistics,including age groups,gender ,distancefrom home and marutal status,providing insighths into workforce diversity and community patterns for informed decision-making.

TURNOVER ANALYSIS II




The turnover analysis II report consolidates employee data featuring strition by job level,overtime performance ratings,monthly income and attrition increases levels ,offering critical insights for effective HR strategies and decision-making.

TURNOVER ANALYSIS I



The Turnover Analysis I report provides insights into employee attrition, including departures by department , job roles affected, business travel impact and total years in the current role, aiding in workforce management and retention strategies.

EMPLOYEE WELLNESS



Employee wellness consists of total attrition by environment satisfaction , relationship satisfaction , job satisfaction , job involvement , performance rating and work life.

Page 1Page 2Page 3Page 4Page 5

Page 1 of 5

26°C Sunny

Search

ENG IN

11:33 AM 19-11-2023

