

# UK Bank Customer Report

total customer ID



4014

Count of Customer ID

Age groups

15

64



Region

- ☐ England
- ☐ Northern Ireland
- ☐ Scotland
- ☐ Wales

Gender

- ☐ Female
- ☐ Male

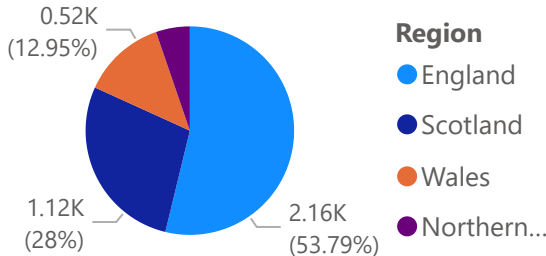
Quarter

- ☐ Qtr 1
- ☐ Qtr 2
- ☐ Qtr 3
- ☐ Qtr 4

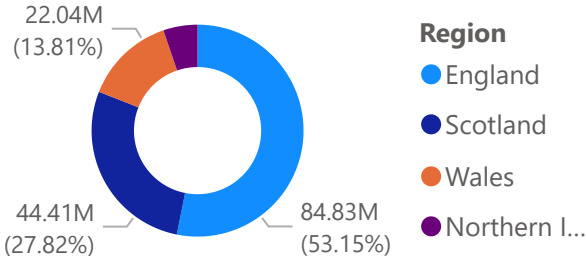
Job Classifica...

- ☐ Select all
- ☐ Blue Collar
- ☐ Other
- ☐ White Collar

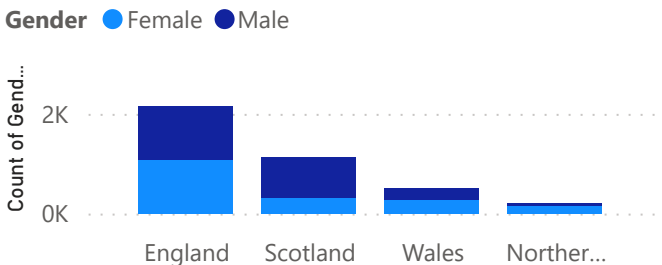
## Count of Gender by Region



## Sum of Balance by Region



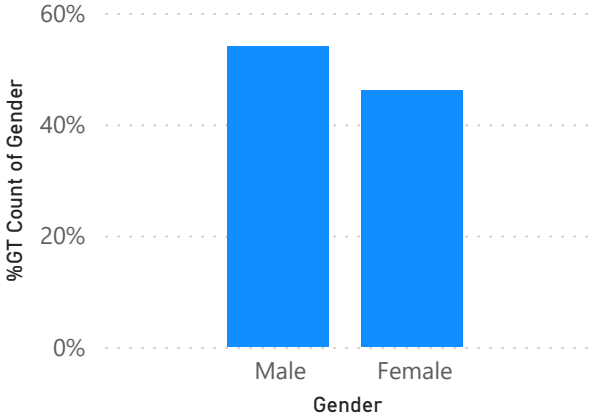
## count of Gender by Region



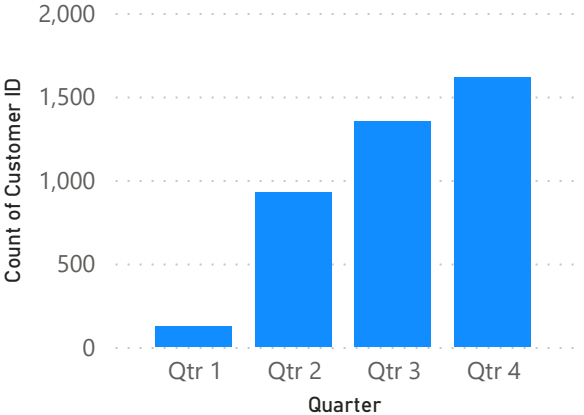
## Average of Balance Job Classification

39,931.40	White Collar
39,824.34	Other
39,403.29	Blue Collar
39,766.45	

## %GT Count of Gender by Gender



## Count of Customer ID by Quarter



Customer ID	Name	Surname	Sum of Balance
100000001	Simon	Walsh	1,13,810.15
100000003	Liam	Brown	1,01,536.83
100000005	Deirdre	Pullman	35,639.79
100000007	Dorothy	Thomson	42,879.84
100000010	Dominic	Parr	10,912.45
100000011	Dominic	Lewis	39,667.83
100000012	Benjamin	Grant	32,281.62
100000013	Ryan	MacDonald	40,781.63
100000016	Nicholas	Newman	2,116.85
Total			15,96,22,523.37

## Sum of Balance by Job Classification and Gender

