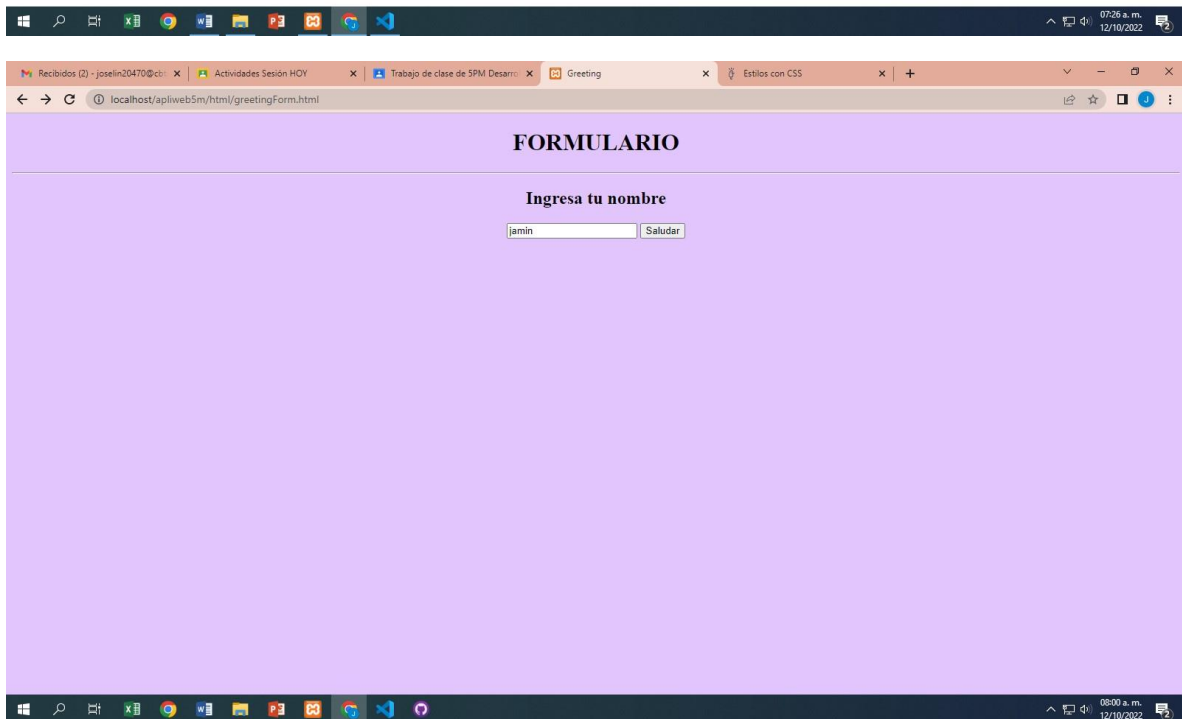
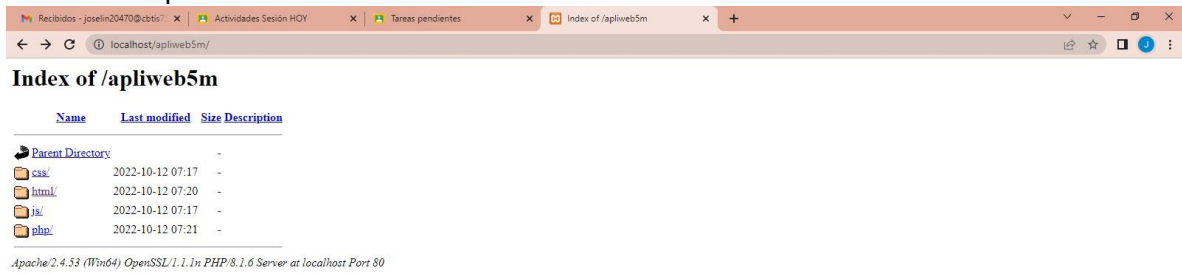
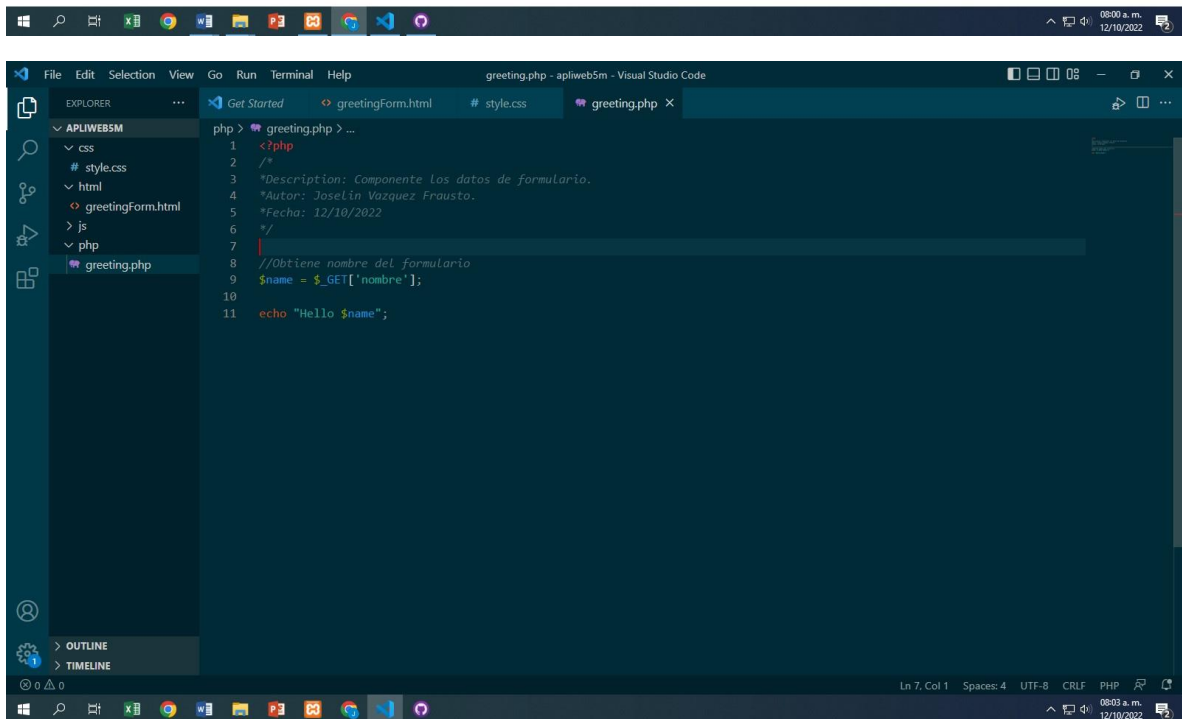


## Actividad. -6 Forma Greeting & Tablas de multiplicar

Joselin Vázquez Frausto





```
1 <!--  
2     description: Formulario que capture el nombre.  
3     Autor: Joselin Vazquez Frausto.  
4     Fecha: 12/10/2022  
5 -->  
6 <!DOCTYPE html>  
7 <html lang="en">  
8 <head>  
9     <meta charset="UTF-8">  
10    <meta http-equiv="X-UA-Compatible" content="IE=edge">  
11    <meta name="viewport" content="width=device-width, initial-scale=1.0">  
12    <title>Greeting</title>  
13    <link rel="stylesheet" href="../css/style.css">  
14 </head>  
15 <body>  
16 <center><h1>FORMULARIO</h1>  
17 <hr>  
18 <!--  
19 |     Forma de captura nombre con el metodo GET  
20 -->  
21 <form action="../php/greeting.php" method="get">  
22 <label for="Nombre"><h2>Ingresa tu nombre</h2></label>  
23 <input type="text" name="nombre" id="Nombre">  
24 <input type="submit" value="Saludar">  
25 </center>  
26 </form>  
27 </body>  
28 </html>
```

```
1 body {  
2  
3     background-color: rgb(226, 197, 253);  
4 }
```

The screenshot shows the Visual Studio Code editor with the file 'greeting.php' open. The Explorer sidebar on the left shows the project structure: 'APLIWEB5M' containing 'css' (with 'style.css'), 'html' (with 'greetingForm.html'), 'js', and 'php' (with 'greeting.php'). The main editor area displays the PHP code for 'greeting.php'.

```
php > greeting.php > ...
1 <?php
2 /*
3  *Description: Componente Los datos de formulario.
4  *Autor: Joselin Vazquez Frausto.
5  *Fecha: 12/10/2022
6  */
7
8 //Obtiene nombre del formulario
9 $name = $_GET['nombre'];
10
11 echo "Hello $name";
```

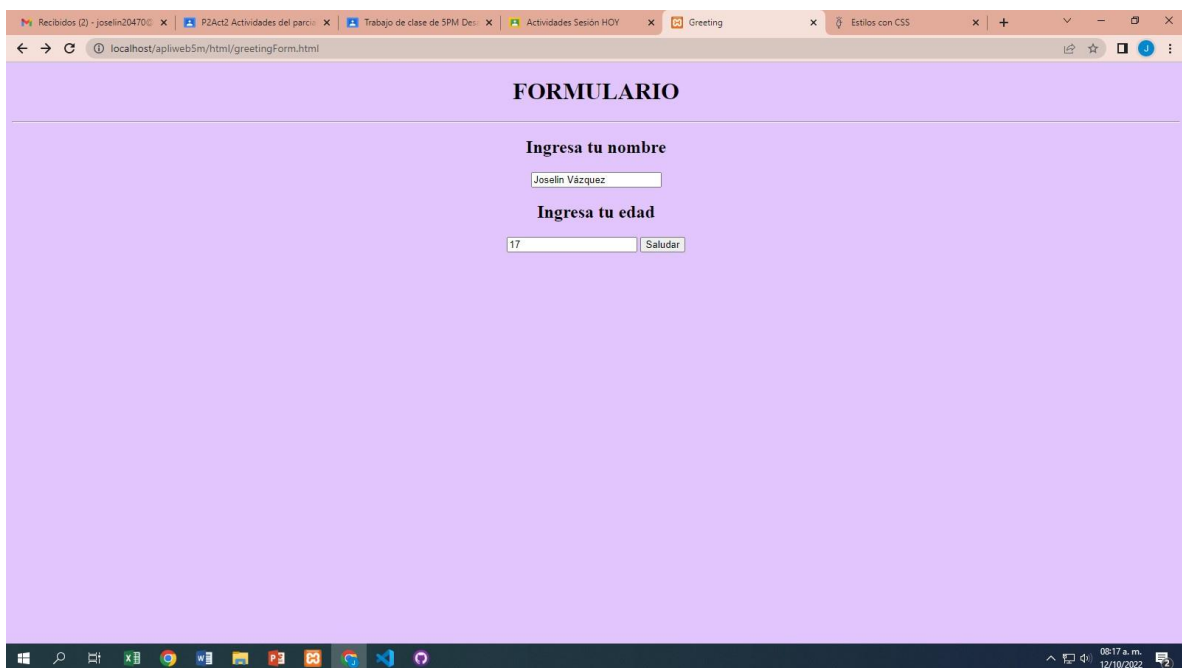
The status bar at the bottom indicates the cursor is at Line 3, Column 25, with 4 spaces, UTF-8 encoding, CRLF line endings, and the PHP file type.

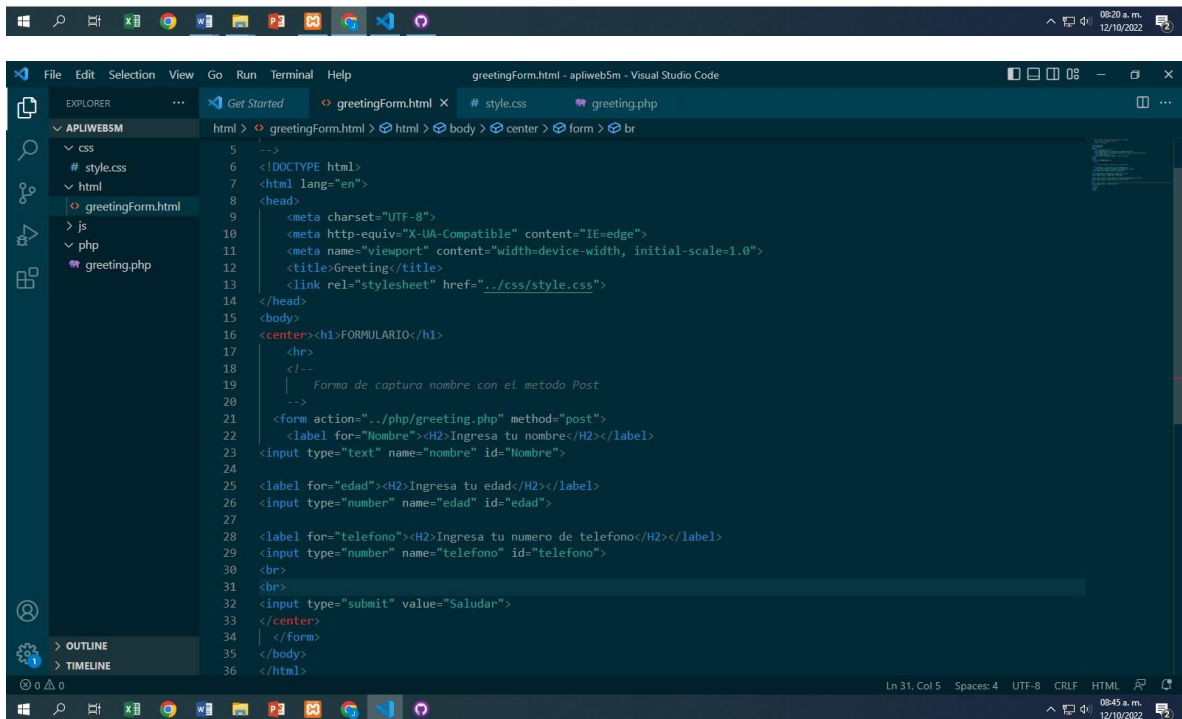
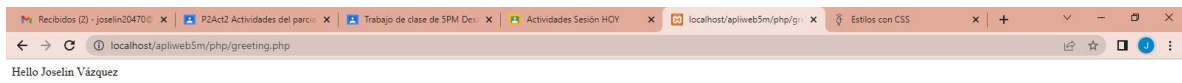
The screenshot shows the Visual Studio Code editor with the file 'greetingForm.html' open. The Explorer sidebar on the left shows the project structure: 'APLIWEB5M' containing 'css' (with 'style.css'), 'html' (with 'greetingForm.html'), 'js', and 'php' (with 'greeting.php'). The main editor area displays the HTML code for 'greetingForm.html'.

```
html > greetingForm.html > html > body > center
1 <!--
2  description: Formulario que capture el nombre.
3  Autor: Joselin Vazquez Frausto.
4  Fecha: 12/10/2022
5  -->
6 <!DOCTYPE html>
7 <html lang="en">
8 <head>
9
10 <meta charset="UTF-8">
11 <meta http-equiv="X-UA-Compatible" content="IE=edge">
12 <meta name="viewport" content="width=device-width, initial-scale=1.0">
13 <title>Greeting</title>
14 <link rel="stylesheet" href="../css/style.css">
15 </head>
16 <body>
17 <center><h1>FORMULARIO</h1>
18 <hr>
19 <!--
20  Forma de captura nombre con el metodo Post
21  -->
22 <form action="../php/greeting.php" method="post">
23 <label for="Nombre"><H2>Ingresa tu nombre</H2></label>
24 <input type="text" name="nombre" id="Nombre">
25
26 <label for="edad"><H2>Ingresa tu edad</H2></label>
27 <input type="number" name="edad" id="edad">
28 <input type="submit" value="Saludar">
29 </center>
30 </form>
31 </body>
32 </html>
```

The status bar at the bottom indicates the cursor is at Line 19, Column 51, with 4 spaces, UTF-8 encoding, CRLF line endings, and the HTML file type.

```
1 <?php
2 /*
3  *Description: Componente los datos de formulario.
4  *Autor: Joselin Vazquez Frausto.
5  *Fecha: 12/10/2022
6  */
7
8 //Obtiene nombre del formulario
9 $name = $_POST['nombre'];
10
11 echo "Hello $name";
```

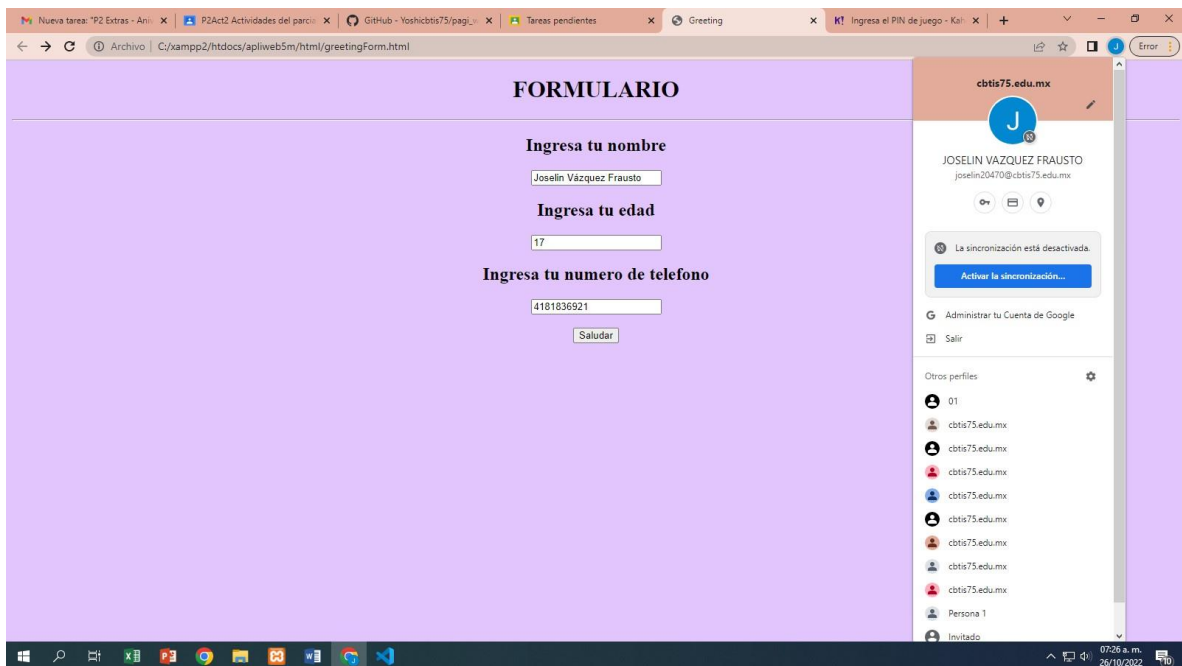


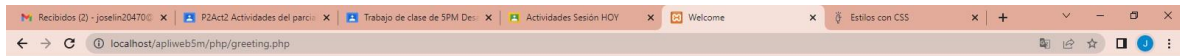


The screenshot shows the Visual Studio Code editor with the following code:

```
greetingForm.html
1 <!DOCTYPE html>
2 <html lang="en">
3 <head>
4   <meta charset="UTF-8">
5   <meta http-equiv="X-UA-Compatible" content="IE=edge">
6   <meta name="viewport" content="width=device-width, initial-scale=1.0">
7   <title>Welcome</title>
8 </head>
9 <body>
10
11 <?php
12 /*
13  *Description: Componente los datos de formulario.
14  *Autor: Joselin Vazquez Frausto.
15  *Fecha: 12/10/2022
16  */
17
18 //Obtiene nombre de formulario
19 $name = $_POST['nombre'];
20 $age = $_POST['edad'];
21 $phone = $_POST['telefono'];
22
23 echo "<h1>";
24 echo "hello $name <br>";
25 echo "You have $age years old <br>";
26 echo "Your phone is $phone";
27 echo "</h1>";
28
29 echo "<br><br><br>";
30 echo "<a href='../html/greetingForm.html'>Regresar</a>";
31 ?>
32 </body>
```

```
greeting.php
1 <?php
2 /*
3  *Description: Componente los datos de formulario.
4  *Autor: Joselin Vazquez Frausto.
5  *Fecha: 12/10/2022
6  */
7
8 //Obtiene nombre de formulario
9 $name = $_POST['nombre'];
10 $age = $_POST['edad'];
11 $phone = $_POST['telefono'];
12
13 echo "<h1>";
14 echo "hello $name <br>";
15 echo "You have $age years old <br>";
16 echo "Your phone is $phone";
17 echo "</h1>";
18
19 echo "<br><br><br>";
20 echo "<a href='../html/greetingForm.html'>Regresar</a>";
21 ?>
```



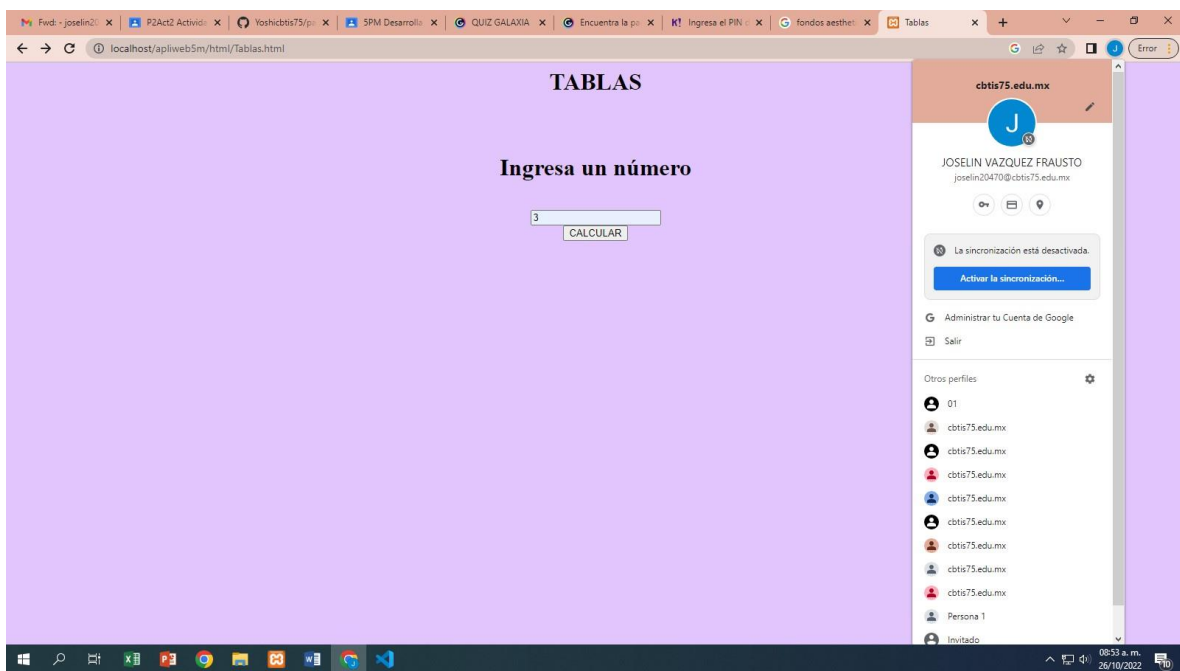


hello Joselin Vázquez  
You have 17 years old  
Your phone is 4181836921

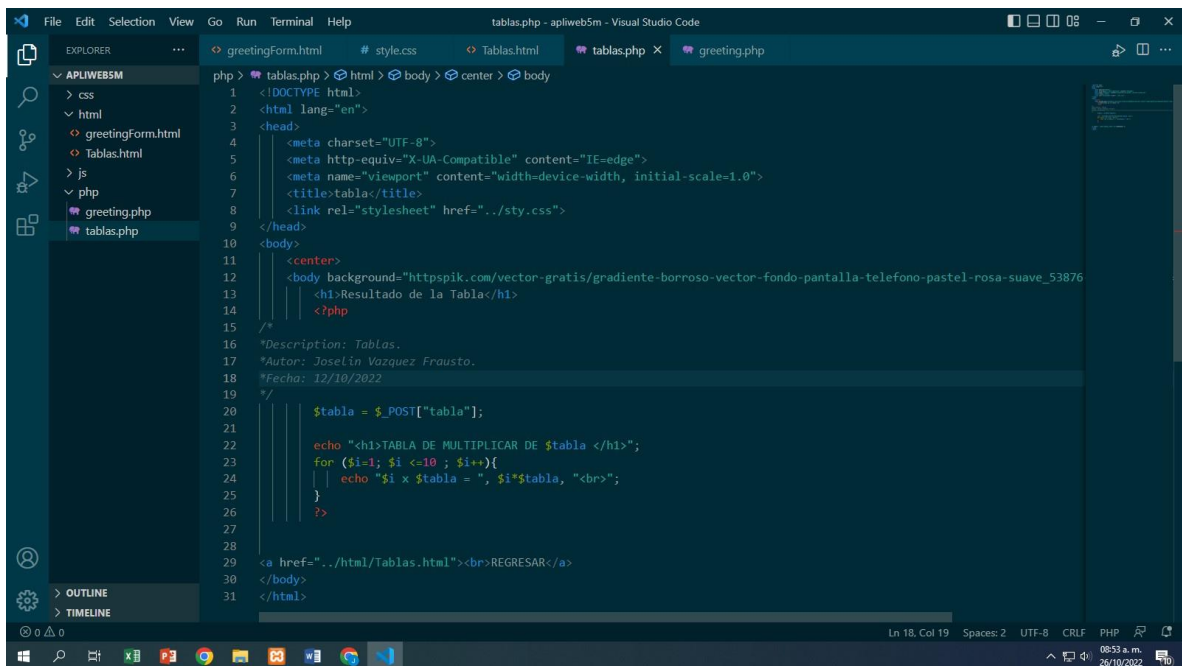
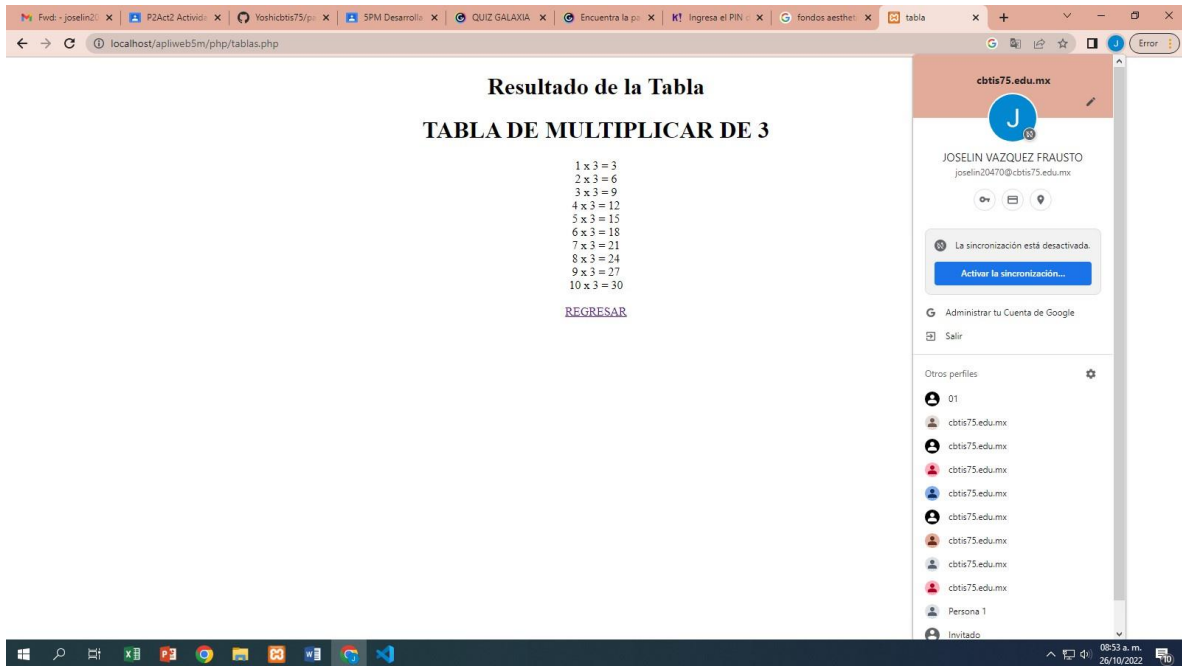
[Regresar](#)



## Tablas







```
1  <!--
2      description: tablas.
3      Autor: Joselin Vazquez Frausto.
4      Fecha: 12/10/2022
5  -->
6  <html lang="en">
7  <head>
8      <meta charset="UTF-8">
9      <meta http-equiv="X-UA-Compatible" content="IE=edge">
10     <meta name="viewport" content="width=device-width, initial-scale=1.0">
11     <link rel="stylesheet" href="css/style.css">
12     <title>Tablas</title>
13 </head>
14 <center>
15 <body>
16     <body background="https://www.transparenttextures.com/patterns/cyan-square-pattern.png">
17     <div><h1>TABLAS</h1></div><br>
18     <form action="php/tablas.php" method="post">
19         <label for="nombre"><h1>Ingresa un número </h1></label><br>
20         <input type="text" name="tabla" id="tabla"><br>
21         <input type="submit" value="CALCULAR">
22     </form>
23 </center>
24 </body>
25 </html>
```