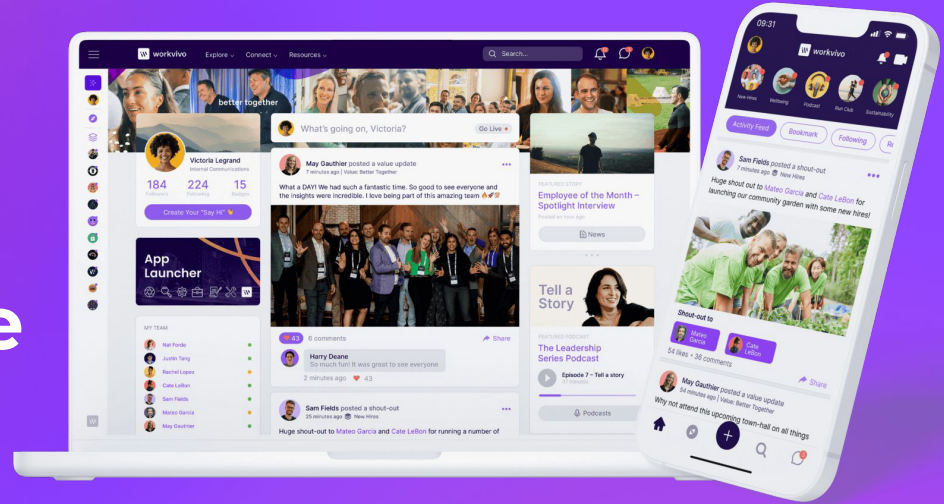


Workvivo

One Time Passcode



Yosuke Sawamura
Workvivo Solution Engineer March, 2025



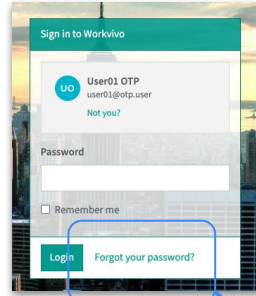
Here are some options for you, I hope they are helpful.

High-level Overview (1)

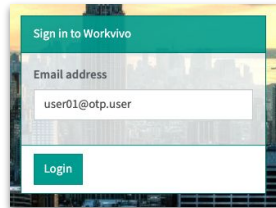
Workvivo



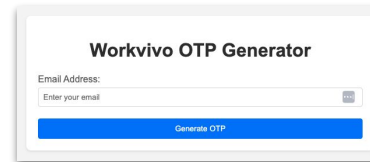
2. User clicks “Forgot your password?”



Third party Web Infrastructure



1. User tries to login using his user id.



3. User will be seeing the page provided from third party.

High-level Overview (2)

Workvivo



6. Once the passcode is generated, user can try to login again with the same user id.

4. User will enter id to be reset.

Third party Web Infrastructure



5. Site will make a API request to generate the passcode to Workvivo.

This example will show the passcode in the UI but can be sent through email or any other way depending on the capability where this third party has..

7. Then Workvivo will ask the "Access Code" which is the generated passcode. After entering the code, you will be asked to reset your password.



One Time Passcode Sample Demo

Workvivo-OTP

<https://github.com/Yosuke-workvivo/Workvivo-OTP/>

Workvivo Support Documents

Unwired - Users One Time Passcode

<https://developer.workvivo.com/#aa34c835-aefb-4ff4-b1ad-232d00d37a9a>

SCIM API Direct

<https://support.workvivo.com/hc/en-gb/articles/27440099322141-SCIM-API-Direct>

Thank you!



workvivo
by zoom