

Store Sales Dashboard

Overview

Trends

Region Data

Total Sales

56.25M

Total_sales

Total Profit

32.45M

Total_Profit

Order Quantity

251K

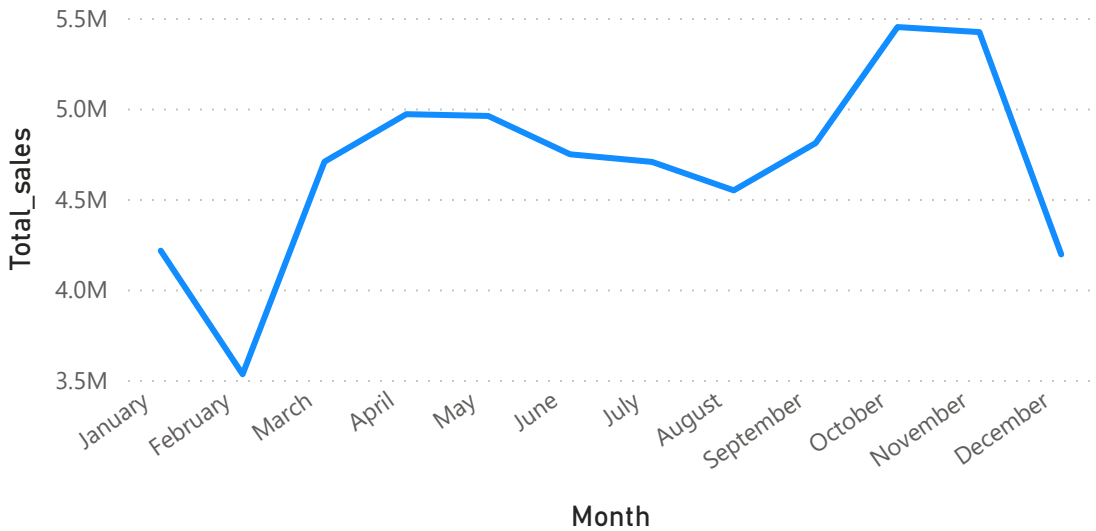
Order_Quantity

Total Products

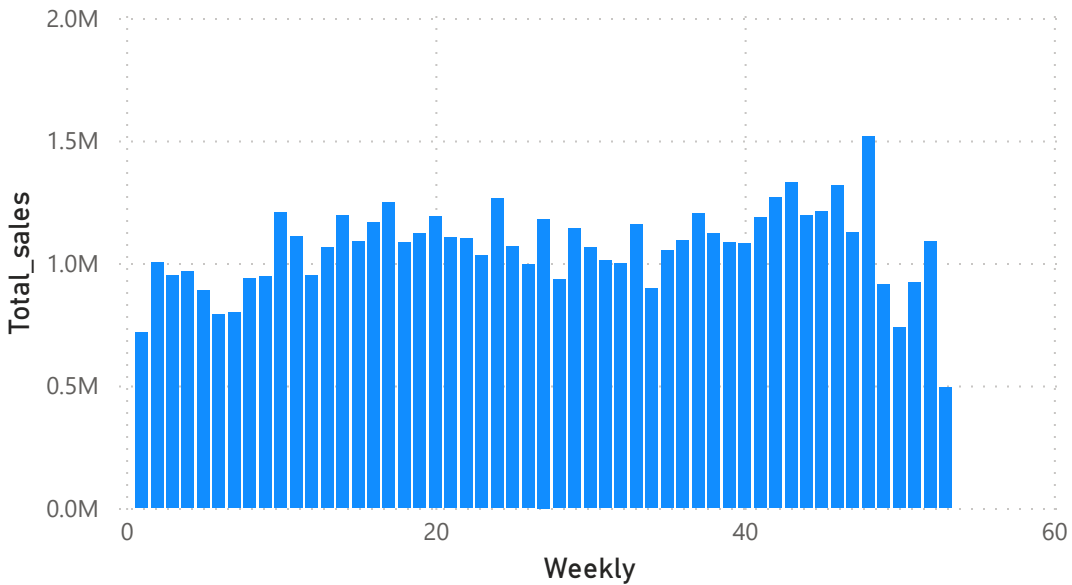
15K

Total_Products

Total_sales by Month



Total_sales by Weekly



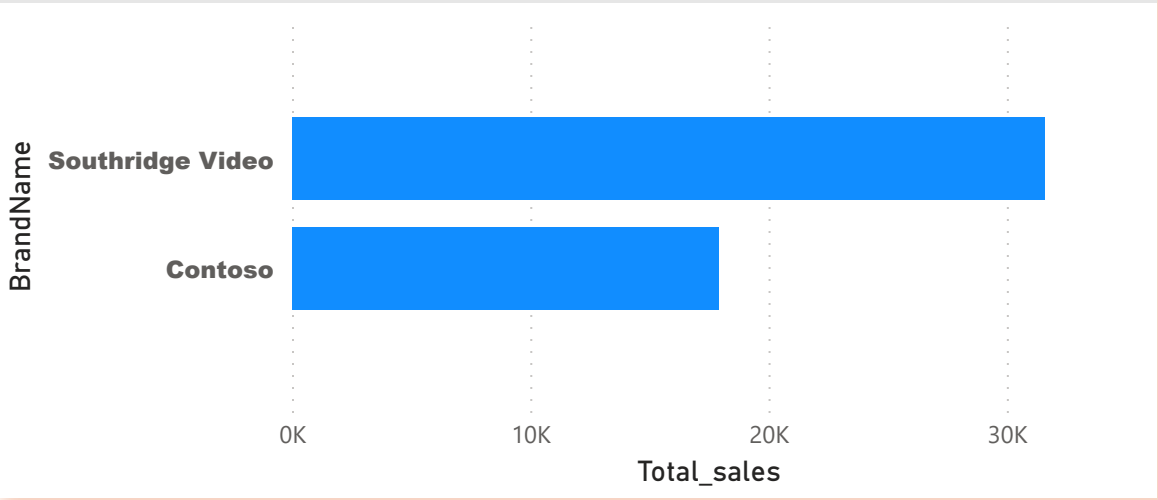
Store Sales Dashboard

Trends

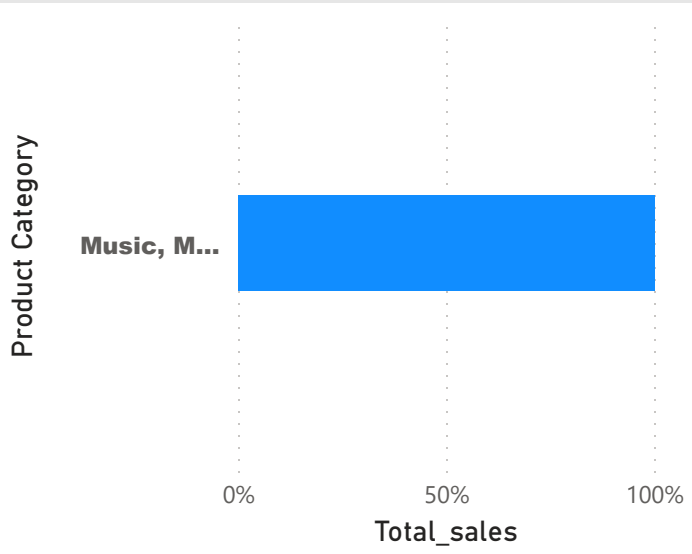
Top 10 Products by Total sales and order Quantity

ProductName	Order_Quantity	Total_sales
SV DVD 7-Inch Player Portable E200 Black	78	8,579.22
SV DVD 15-Inch Player Portable L200 White	29	8,409.71
SV DVD 15-Inch Player Portable L200 Silver	36	10,439.64
SV DVD 14-Inch Player Portable L100 Silver	8	2,079.92
Contoso DVD Recorder L230 Grey	10	2,190.00
Contoso DVD 9-Inch Player Portable M300 Silver	12	1,919.88
Contoso DVD 8-Inch Player Portable M200 Black	22	6,070.62
Total	243	45,417.67

Total_sales by BrandName



Total_sales by Product Category



Filter by Order Date

- Order Date
- ☐ Wednesday, January 25, 2012
 - ☐ Tuesday, February 21, 2012
 - ☐ Wednesday, February 22, 2012
 - ☐ Thursday, April 19, 2012
 - ☐ Wednesday, April 25, 2012
 - ☐ Thursday, May 24, 2012
 - ☐ Friday, June 01, 2012
 - ☐ Tuesday, June 19, 2012

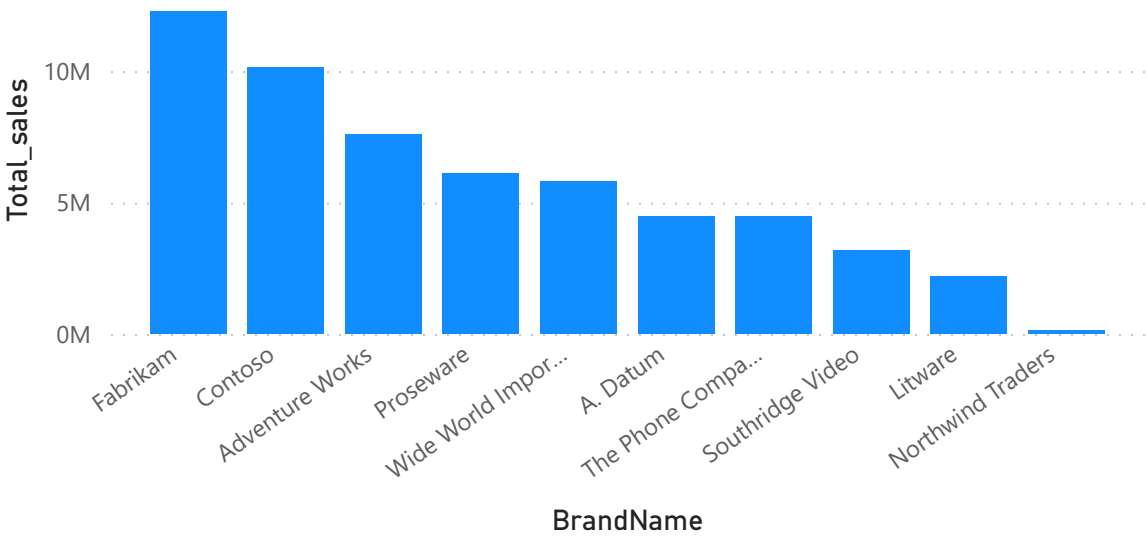
Filter by Product Category

- Product Category
- ☐ Audio
 - ☐ Cameras and camcorders
 - ☐ Cell phones
 - ☐ Computers
 - ☒ Music, Movies and Audio Books
 - ☐ TV and Video

Filter by State

- State
- ☒ Abia
 - ☐ Adamawa
 - ☐ Akwa Ibom
 - ☐ Anambra
 - ☐ Bauchi
 - ☐ Bayelsa
 - ☐ Benue
 - ☐ Borno

Total_sales by BrandName



Total Profit

32.45M

Total_Profit

Total Order Quantity

251K

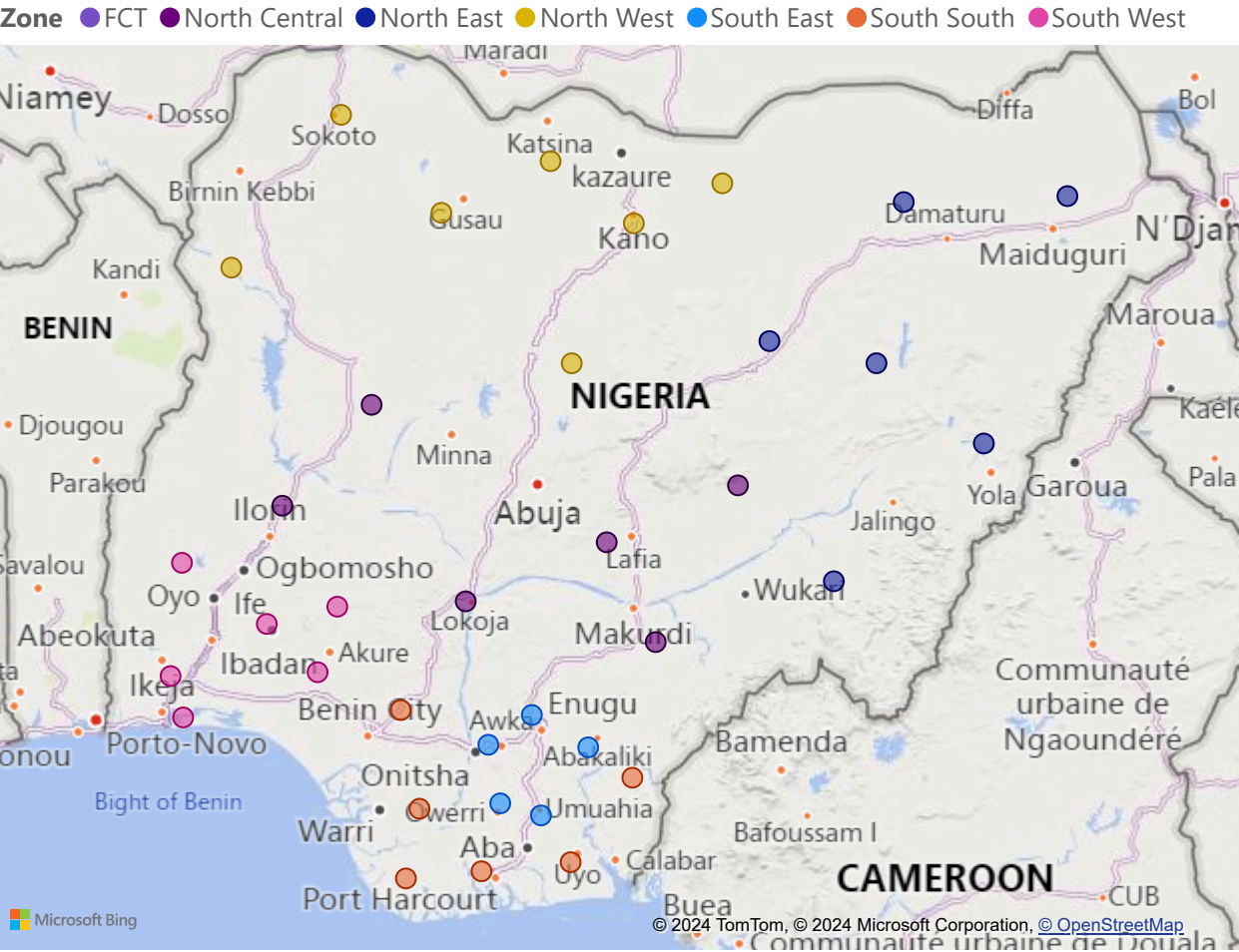
Order_Quantity

Total Sales

56.25M

Total_sales

First Capital by State and Zone



Total_Profit by Product Category and BrandName

