

HR Analytics: Absenteeism



6.95

Average Absenteeism
Time in Hours

Overwieght had the highest Sum of Absenteeism_time_in_hours at 1931, followed by Healthy at 1732 and Obese at 1461.

Overwieght accounted for 37.69% of Sum of Absenteeism_time_in_hours.



Employee and Categories

How Many Employees?

How many Total Hou...

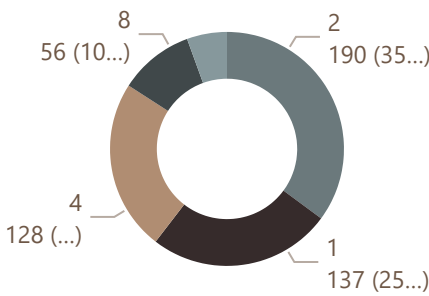
737

Employees

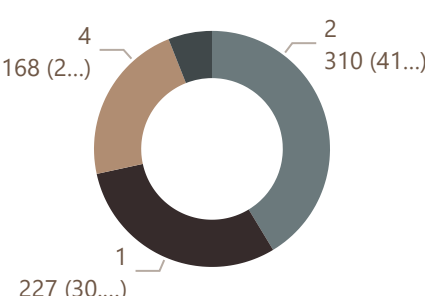
5124

Absence Hours

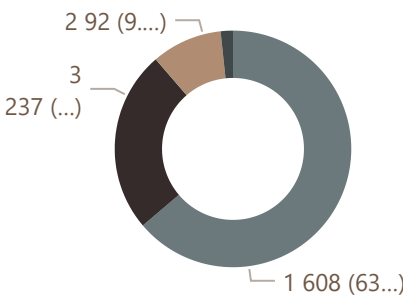
Pets



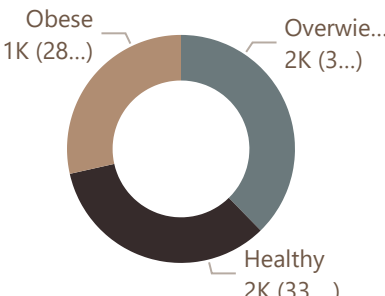
Children



Education

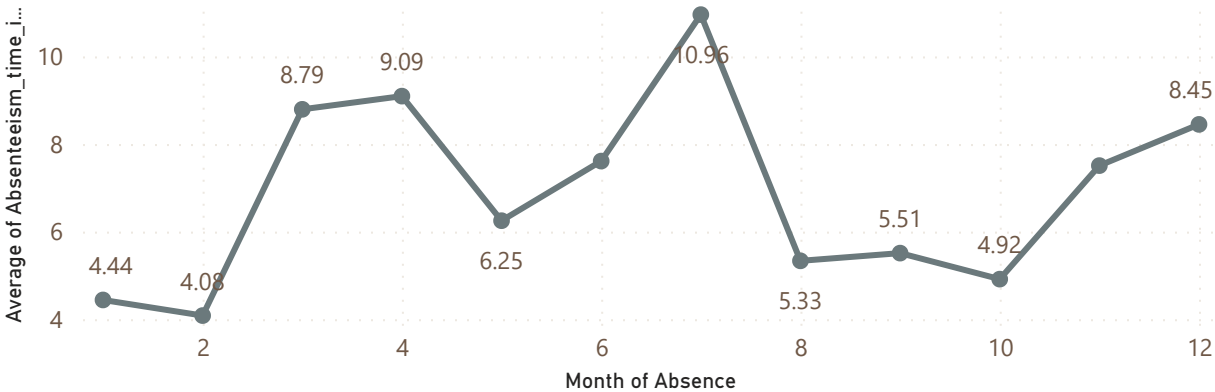


BMI

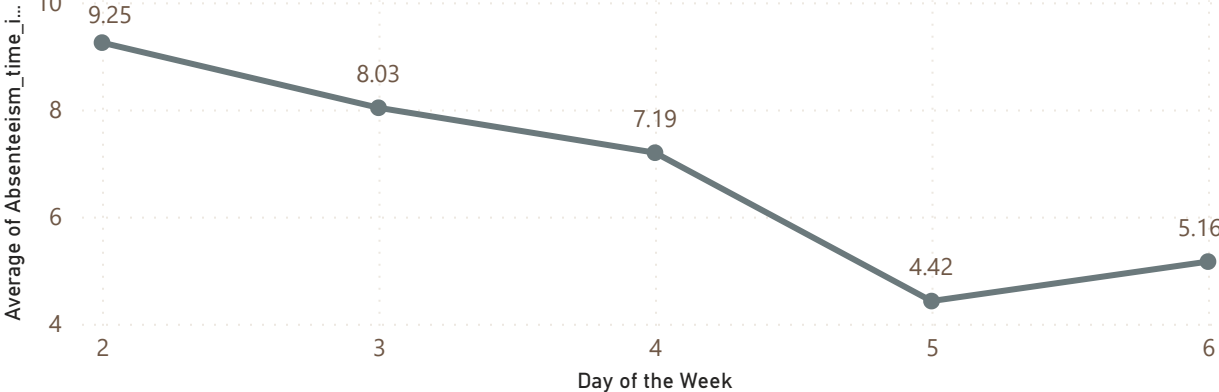


Trends and Time

Average of Absenteeism Time in Hours by Month Of Absence



Average of Absenteeism Time in Hours by Day of the Week



Reasons and Comparisons

Reason	Count of Reason
medical consultation	149
dental consultation	112
physiotherapy	69
Diseases of the musculoskeletal system and connective tissue	55
Injury, poisoning and certain other consequences of external causes	40
Unkown	40
patient follow-up	38
unjustified absence	33
laboratory examination	31
Diseases of the digestive system	26
Total	737

Average of Work Load Average day by Transportation Expense

