



Premier League Analysis – Last 20 Seasons

13/08/2005

25/05/2025

Overview Home

Overview Away

Form Home

Form Away

Odds Home

Odds Away

380

Total Matches

586

Select the page
you want to see

47.63

Home Win %

1.54

Avg Goals Home

25.26

Draw Win %

27.11

Away Win %

Home Team
☐ Crystal Palace

☐ Derby

☒ Everton

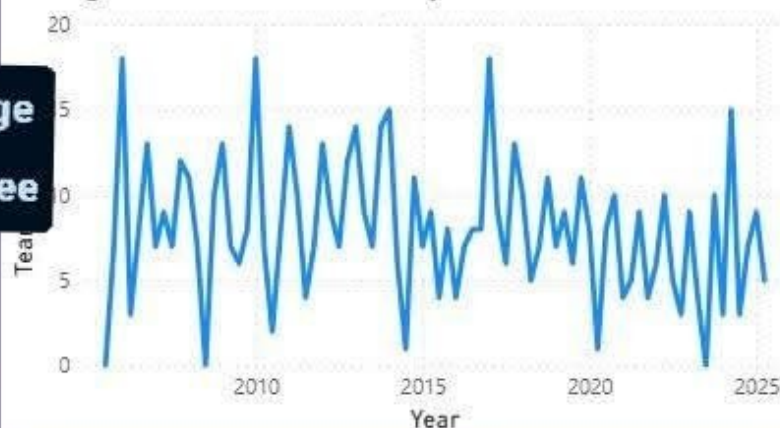
☐ Fulham

☐ Huddersfield

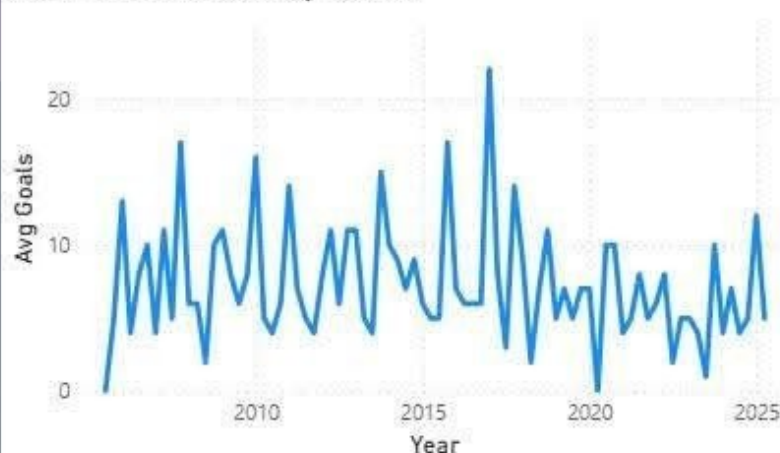
☐ Hull

☐ Ipswich

Average Points of Home Team by Quarter



Goals of Home Team by Quarter



Matches Results for Home Team

Wins Draws Losses

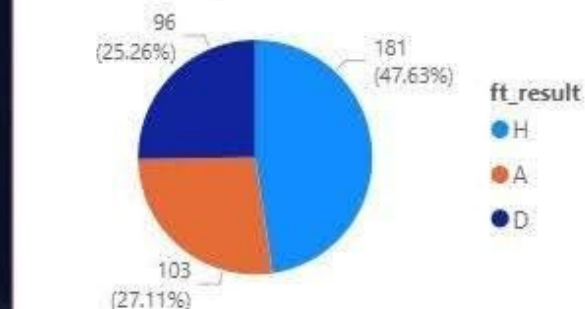


Goals/Goals Against for Home Team

Goals For H Goals Against H



Won Percentages %





Premier League Analysis – Last 20 Seasons

13/08/2005

25/05/2025

Select the First
Date and End Date

586

Total Goals

47.63

Home Win %

1.54

Avg Goals Home

25.26

Draw Win %

27.11

Away Win %

- Home Team
- ☐ Crystal Palace
 - ☐ Derby
 - ☒ Everton
 - ☐ Fulham
 - ☐ Huddersfield
 - ☐ Hull
 - ☐ Ipswich

Overview Home

Overview Away

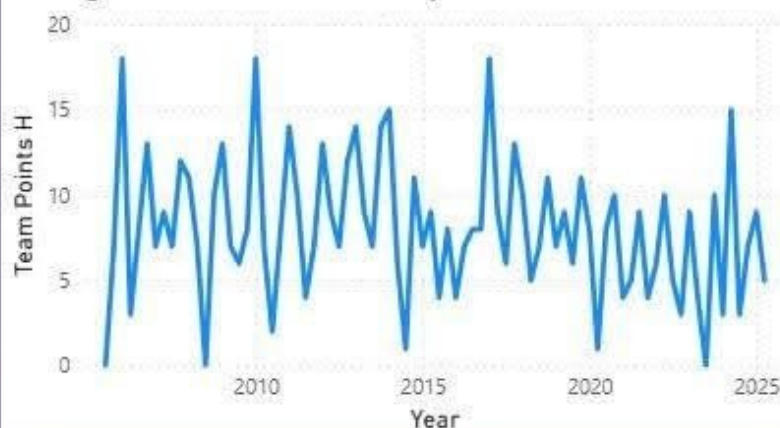
Form Home

Form Away

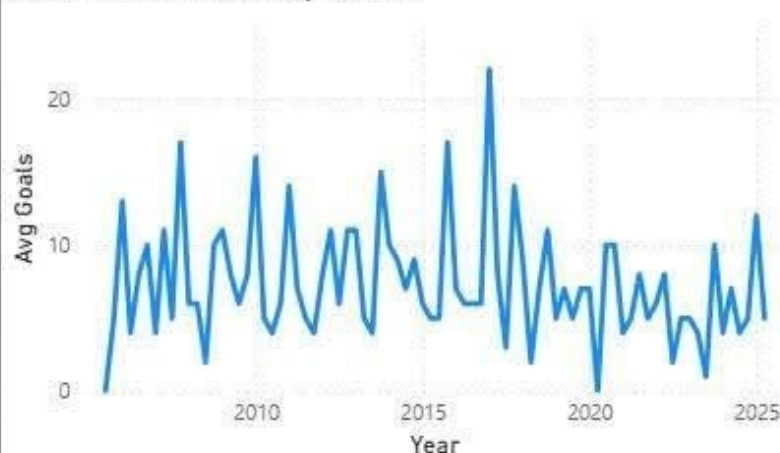
Odds Home

Odds Away

Average Points of Home Team by Quarter



Goals of Home Team by Quarter



Matches Results for Home Team

Wins Draws Losses

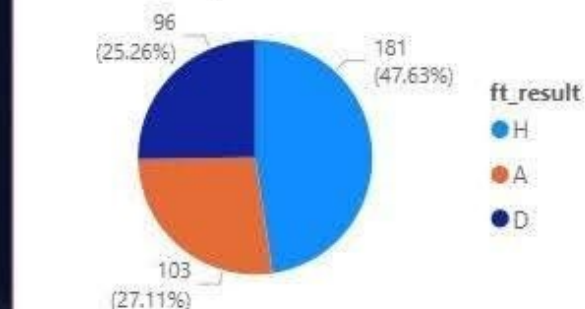


Goals/Goals Against for Home Team

Goals For H Goals Against H



Won Percentages %





Premier League Analysis – Last 20 Seasons

13/08/2005

25/05/2025

Overview Home

Overview Away

Form Home

Form Away

Odds Home

Odds Away

380

Total Matches

586

Total Goals

47.63

Home Win %

1.54

Avg Goals Home

Select the Team you
want to see its data

2

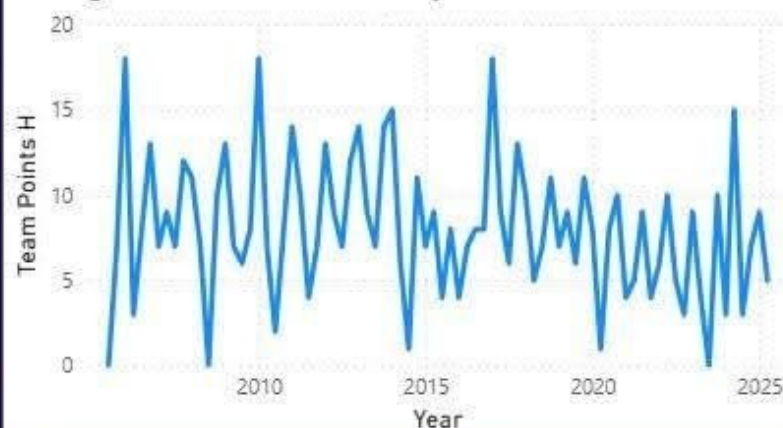
Draw Win %

27.11

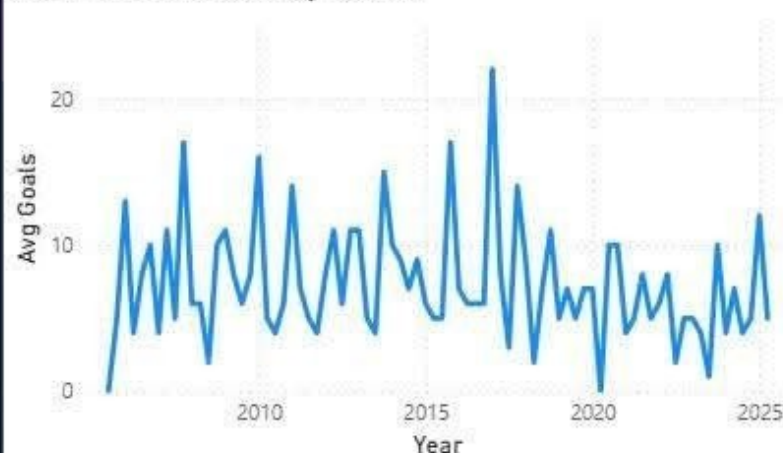
Away Win %

- Home Team
- ☒ Crystal Palace
 - ☐ Derby
 - ☒ Everton
 - ☐ Fulham
 - ☐ Huddersfield
 - ☐ Hull
 - ☐ Ipswich

Average Points of Home Team by Quarter



Goals of Home Team by Quarter



Matches Results for Home Team

Wins Draws Losses

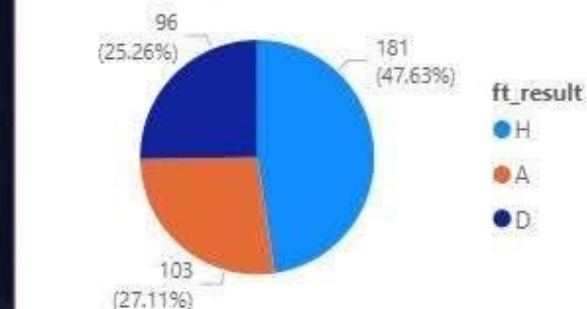


Goals/Goals Against for Home Team

Goals For H Goals Against H



Won Percentages %





Premier League Analysis – Last 20 Seasons

13/08/2005

25/05/2025

Overview Home

Overview Away

Form Home

Form Away

Odds Home

Odds Away

380

Total Matches

586

Total Goals

47.63

Home Win %

1.54

Avg Goals Home

25.26

Draw Win %

27.11

Away Win %

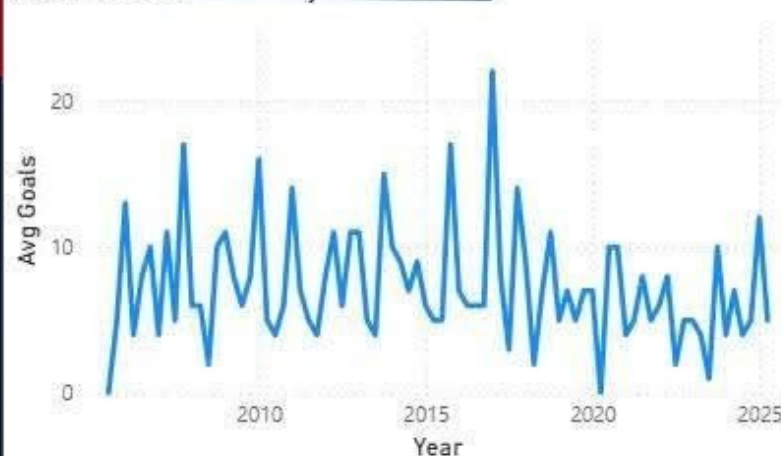
- Home Team
- ☐ Crystal Palace
 - ☐ Derby
 - ☒ Everton
 - ☐ Fulham
 - ☐ Huddersfield
 - ☐ Hull
 - ☐ Ipswich

Average Points of Home Team by Quarter



Here is the KPIs
for each Page

Goals of Home



Matches Results for Home Team

Wins Draws Losses

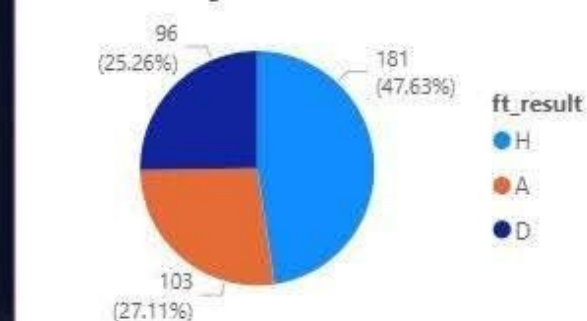


Goals/Goals Against for Home Team

Goals For H Goals Against H



Won Percentages %





Premier League Analysis – Last 20 Seasons

13/08/2005

25/05/2025

Overview Home

Overview Away

Form Home

Form Away

Odds Home

Odds Away

380

Total M

Here is the Charts
for each Page

47.63

Home Win %

1.54

Avg Goals Home

25.26

Draw Win %

27.11

Away Win %

Home Team
☐ Crystal Palace

☐ Derby

☒ Everton

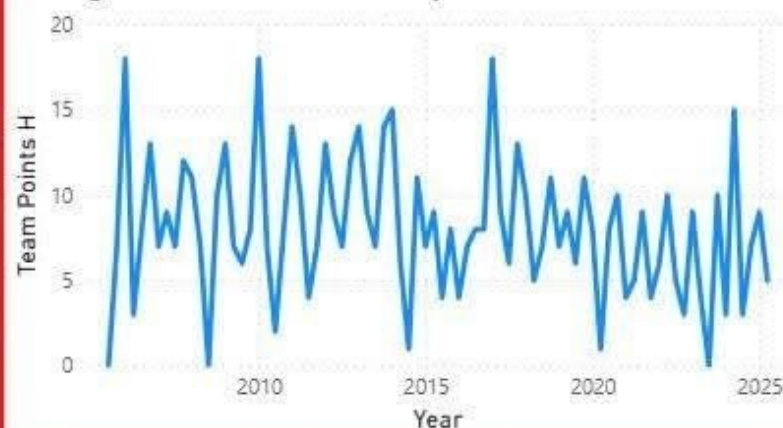
☐ Fulham

☐ Huddersfield

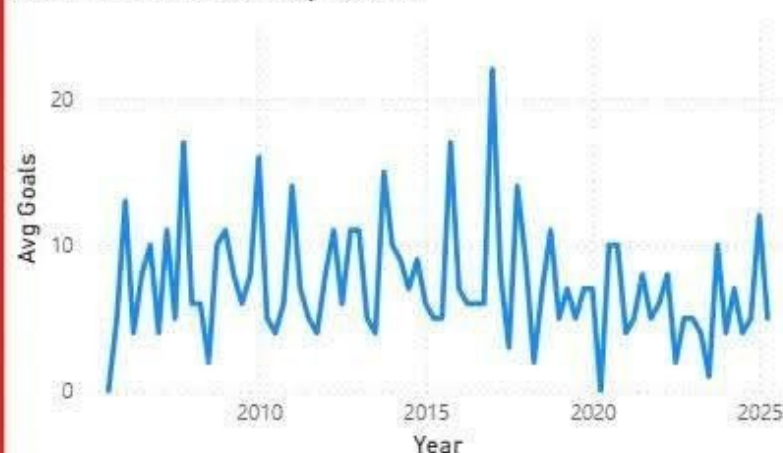
☐ Hull

☐ Ipswich

Average Points of Home Team by Quarter



Goals of Home Team by Quarter



Matches Results for Home Team

Wins Draws Losses



Goals/Goals Against for Home Team

Goals For H Goals Against H



Won Percentages %

