

Project Name	NopCommece Demo
Tester Name	Youssef Abdellah Mohamed
Software Version	v114.0(Chrome)
Date	6/3/2023

Software QA								
Project Name		NopCommerce Demo						
Tester Name		Youssef Abdellah Mohamed						
Software Version		V 110.0 (Chrome)						
Date		6/3/2023						
ID	Test Suite	Test Title	Pre-Condition	Test Steps	Test Data	Expected result	Actual Result	Status
TC_001	Signup	Signup should not be possible with an empty first name	To be in the signup page	1- Keep the first name empty. 2- Fill a correct last name. 3- Fill a correct email format, and the email 4- Fill a correct password. 5- Fill a correct confirm password. 6- Click on signup button	1- First name: empty 2- Last name: abdellah 3- temail: test@gmail.com. 4- password: Test123! 5- confirm password: Test123!	Should show the error message	This error message	Pass
TC_002	Signup	Signup should not be possible with an empty last name	To be in the signup page	1- Fill a correct first name. 2- keep last name empty 3- Fill a correct email format, and the email 4- Fill a correct password. 5- Fill a correct confirm password. 6- Click on signup button	1- First name: Youssef 2- Last name: empty 3- temail: test@gmail.com. 4- password: Test123! 5- confirm password: Test123!	Should show the error message	This error message	Pass
TC_003	Signup	Signup should not be possible with a wrong email format	To be in the signup page	1- Fill a correct first name. 2- Fill la correct last name. 3- Fill a wrong email formate 4- Fill a correct password. 5- Fill a correct confirm password. 6- Click on signup button	1- First name: Youssef 2- Last name: Abdellah 3- temail: test3@com 4- password: Test123! 5- confirm password: Test123!	Signup should be successful	Signup failed	Pass
TC_004	Signup	Signup should not be possible with an empty email	To be in the signup page	1- Fill a correct first name. 2- Fill la correct last name. 3- Fill an empty email 4- Fill a correct password. 5- Fill a correct confirm password. 6- Click on signup button	1- First name: Youssef 2- Last name: Abdellah 3- temail: tempty email 4- password: Test123! 5- confirm password: Test123!	Signup should be successful	Signup failed	Pass
TC_005	Signup	Signup should not be possible with an already registered email	To be in the signup page	1- Fill a correct first name. 2- Fill la correct last name. 3- Fill an email that is already registered in the system 4- Fill a correct password. 5- Fill a correct confirm password. 6- Click on signup button	1- First name: Youssef 2- Last name: Abdellah 3- temail: me@gmail.com 4- password: Test123! 5- confirm password: Test123!	Signup should be successful	Signup failed	Pass
TC_006	Signup	Signup should be possible if the email is not registered in the system	To be in the signup page	1- Fill a correct first name. 2- Fill la correct last name. 3- Fill a correct email that is not registered in the system 4- Fill a correct password. 5- Fill a correct confirm password. 6- Click on signup button	1- First name: Youssef 2- Last name: Abdellah 3- temail: test3@gmail.com. 4- password: Test123! 5- confirm password: Test123!	Signup should be successful	Signup was successful	Pass
TC_007	Signup	Signup should fail if the password is not correct	To be in the signup page	1- Fill a correct first name. 2- Fill la correct last name. 3- Fill a correct email 4- Fill a not correct password. 5- Fill a correct confirm password. 6- Click on signup button	1- First name: Youssef 2- Last name: Abdellah 3- temail: test4@gmail.com. 4- password: <One of the below> 5- confirm password: Test123!	Signup should be successful	Signup failed	Pass
TC_008	Signup	Signup should fail if the confirm password is not correct	To be in the signup page	1- Fill a correct first name. 2- Fill la correct last name. 3- Fill a correct email 4- Fill a correct password. 5- Fill a not correct confirm password. 6- Click on signup button	1- First name: Youssef 2- Last name: Abdellah 3- temail: test4@gmail.com. 4- password: Test123! 5- confirm password: <One of the below> Passwords: "Test1234", "Test!!!!", "test1234"	Signup should be successful	Signup failed	Pass

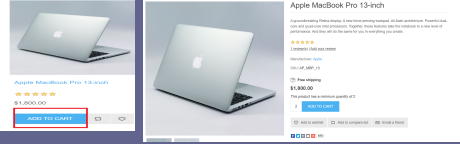


TC_009	Signup	Signup should fail if both the	To be in the signup p	1- Fill a correct first name. 2- Fill la correct last name. 3- Fill a correct email 4- Fill a correct password. 5- Fill a correct confirm password but not ec 6- Click on signup button	1- First name: Youssef 2- Last name: Abdellah 3- email: test3@gmail.com. 4- password: Test123! 5- confirm password: Test123!!	Signup should	Signup failed a	Pass
TC_010	Signup	Signup should work correctl	To be in the signup p	1- Fill a correct first name. 2- Fill la correct last name. 3- Fill a correct email 4- Fill a correct password. 5- Fill a correct confirm password that is equ 6- Click on signup button	1- First name: Youssef 2- Last name: Abdellah 3- email: test3@gmail.com 4- password: Test123! 5- confirm password: Test123!	Signup should	Signup is corre	Pass
TC_011	Signup	Signup should work correct	To be in the signup p	1-Select gender 2- Fill a correct first name. 3- Fill la correct last name. 4- Fill a correct email 5- Fill a correct password. 6- Fill a correct confirm password that is equ	1-Gender:Male 2- First name: Youssef 3- Last name: Abdellah 4- email: test3@gmail.com 5- password: Test123! 6- confirm password: Test123!	Signup should	Signup is corre	Pass
TC_012	Signup	Signup should work correct	To be in the signup p	1-Select gender 2- Fill a correct first name. 3- Fill la correct last name. 4- Fill a correct email 5- Fill a correct password. 6- Fill a correct confirm password that is equ	1-Gender:Female 2- First name: Youssef 3- Last name: Abdellah 4- email: test3@gmail.com 5- password: Test123! 6- confirm password: Test123!	Signup should	Signup is corre	Pass
TC_013	Signup	After signup success must be is dispalyed "Your registratic	To be in the signup p	fill the valid data automation	after fill valid data automation	Signup is corre the message "	Signup is corre the message "	Pass

Software QA Checklist								
Project Name		NopCommece Demo						
Tester Name		Youssef Abdellah Mohamed						
Software Version		v110.0 (Chrome)						
Date		6/3/2023						
ID	Test Suite	Test Title	Pre-Condition	Test Steps	Test Data	xpected resu	Actual Result	Status
TC_001	Login	Login with correct email and password	1- User is at the Login 2- User is registered i	1- Fill the email input 2- Fill the password 3- Click on Login Bu	Email: test3@g Password: Test	Login Success	Login Success	Pass
TC_002	Login	Login with valid email and invalid password	1- User is at the Login 2- User is registered i	1- Fill the email input 2- Fill the password 3- Click on Login Bu	Email: test3@g Password: Test	Login Faild	Login Faild and message is dist "Login was uns The credentials	Pass
TC_003	Login	Login with valid email and empty password	1- User is at the Login 2- User is registered i	1- Fill the email input 2- Keep the passwo 3- Click on Login Bu	Email: me@ha Password: <Ke	Login Faild	Login Faild and message is dist "Login was uns The credentials	Pass
TC_004	Login	Login with invalid email and correct password	1- User is at the Login 2- User is registered i	1- Fill the email input 2-Fill the password 3- Click on Login Bu	Email: test33@ Password: Test	Login Faild	Login Faild and message is dist "Login was uns No customer a	Pass
TC_005	Login	Login with empty email and correct password	1- User is at the Login 2- User is registered i	1- Fill the email input 2- Keep the passwo 3- Click on Login Bu	Email: <Keep e Password: Test	Login Faild	Login Faild and message is dist "Please enter y	Pass
TC_006	Remeber password	Login correct with remember password	1- User is at the Login 2- User is registered i	1- Fill the email input 2- Fill the password 3-Click on remeber 4- Click on Login Bu	Email: test3@g Password: Test	Login Success	Login Success with remeber p success	Pass
TC_007	Forget password	Login correct with forget password	1- User is at the Login 2- User is registered i	1- Fill the email input 2- Click on forget pa 3-Enter correct ema	Email: test3@g	Recovery Succ	Recovery Suces and will display "Email with ins	Pass

ID	Test Suite	Test Title	Pre-Condition	Test Steps	Expected result	Actual Result	Status
TC_001	Home Page	The currency	1-User is at the home page 2- User login success. 3- User is registered in the database	User select currency whether (Euro Or Dollar)	When user select any currency is shown on all the products	The currency is shown on all the products	Pass
TC_002	Home Page	My account	1-User is at the home page 2- User login success. 3- User is registered in the database	User click on my account	When click on my account is shown all data about him	The all data for the user is displayed	Pass
TC_003	Home Page	Logout	1-User is at the home page 2- User login success. 3- User is registered in the database	User click on logout	When click on my log out should return him in the home page to click on login page again	Success when the user logout and return him in the home page to login again.	Pass
TC_004	Home Page	Whishlist	1-User is at the home page 2- User login success. 3- User is registered in the database	User select the products and put them in the wish	The products add in whishlist sucessfully	Some products not add in the whishlist	Fail
TC_005	Home Page	Shopping cart	1-User is at the home page 2- User login success. 3- User is registered in the database	User select the products and put them in the cart shopping	The products add in cart shopping sucessfully	Some products not add in the cart shopping	Fail
TC_006	Home Page	Search	1-User is at the home page 2- User login success. 3- User is registered in the database	User search any product about the keywords Or SKU	The result for any search is successfully	The result for any search is successfuely	Pass
TC_007	Home Page	Image slider	1-User is at the home page 2- User login success. 3- User is registered in the database	User click on image slider to read more about the product	The result when click on image should transfer him to page details for product	The result when click on image not transfer him to read more about product	Fail
TC_008	Home Page	Categories	1-User is at the home page 2- User login success. 3- User is registered in the database	The user select subcategories from categories as like (computers,electronics,apparel,...) and transfer him the details for subcategories	The result for select any sub-categoris is successfully	The result for select any categoris is successfully	Pass
TC_009	Home Page	Comparison	1-User is at the home page 2- User login success. 3- User is registered in the database	The user select the products and add them in the comparison and delet them after the comparison	The result for select any products and comparison them ,deleted after comparison is work successfully, and the green message is displayed	The result for select any products and comparison them and deleted after comparison is work successfully and message is displayed	Pass
TC_010	Home Page	News	1-User is at the home page 2- User login success. 3- User is registered in the database	The user select the news as like (New online store is open, nopcommerce,about nopcommerce)	The result for select any news and add comments is work successfully	The result for select any news and add comments is work successfully	Pass
TC_011	Home Page	Vote	1-User is at the home page 2- User login success. 3- User is registered in the database	The user can vote the website as he like when after the journey in the site	The result when the user vote the site is work successfully and displayed him the votes for the people	The result for vote is work successfully with displaying the votes people	Pass

ID	Test Suite	Test Title	Pre-Condition	Test Steps	Expected result	Actual Result	Status
TC_001	Check out Page "Billing Address"	Check out should n	1-User is at the check out page 2- User login success. 3- User is registered in the data	1- Keep the first name empty. 2- Fill a correct last name. 3- Fill a correct email formate. 4- Fill a correct country.	When the user click on continue should the error message is dispalyed tell him "First name is required."	When the user click on continu the error message is dispalyed "First name is required."	Pass
TC_002	Check out Page "Billing Address"	Check out should n	1-User is at the check out page 2- User login success. 3- User is registered in the data	1- Fill a correct first name. 2- Keep the last name empty. 3- Fill a correct email formate. 4- Fill a correct country.	When the user click on continue should the error message is dispalyed tell him "Last name is required."	When the user click on continu the error message is dispalyed "Last name is required."	Pass
TC_003	Check out Page "Billing Address"	Check out should n	1-User is at the check out page 2- User login success. 3- User is registered in the data	1- Fill a correct first name. 2-Fill a correct last name. 3- Keep the email empty. 4-Fill a correct country. 5-Fill a correct city.	When the user click on continue should the error message is dispalyed tell him "Email is required."	When the user click on continu the error message is dispalyed "Email is required."	Pass
TC_004	Check out Page "Billing Address"	Check out should	1-User is at the check out page 2- User login success. 3- User is registered in the data	1- Fill a correct first name. 2-Fill a correct last name. 3- Fill a correct email. 4-Keep the county empty. 5-Fill a correct city. 6-Fill a correct address. 7-Fill a correct ZIP code. 8-Fill a correct phone number. 9- Click on continue.	When the user click on continue should the error message is dispalyed tell him "Country is required."	When the user click on continu the error message is dispalyed "Country is required."	Pass
TC_005	Check out Page "Billing Address"	Check out should n	1-User is at the check out page 2- User login success. 3- User is registered in the data	1- Fill a correct first name. 2-Fill a correct last name. 3- Fill a correct email. 4-Fill a correct country. 5-keep the city empty. 6-Fill a correct address. 7-Fill a correct ZIP code. 8-Fill a correct phone number. 9- Click on continue.	When the user click on continue should the error message is dispalyed tell him "City is required."	When the user click on continu the error message is dispalyed "City is required."	Pass
TC_006	Check out Page "Billing Address"	Check out should n	1-User is at the check out page 2- User login success. 3- User is registered in the data	1- Fill a correct first name. 2-Fill a correct last name. 3- Fill a correct email. 4-Fill a correct country. 5-Fill a correct city. 6-Keep a address empty. 7-Fill a correct ZIP code. 8-Fill a correct phone number. 9- Click on continue.	When the user click on continue should the error message is dispalyed tell him "address is required."	When the user click on continu the error message is dispalyed "address is required."	Pass
TC_007	Check out Page "Billing Address"	Check out should n	1-User is at the check out page 2- User login success. 3- User is registered in the data	1- Fill a correct first name. 2-Fill a correct last name. 3- Fill a correct email. 4-Fill a correct country. 5-Fill a correct city.	When the user click on continue should the error message is dispalyed tell him "ZIP code is required."	When the user click on continu the error message is dispalyed "ZIP code is required."	Pass
TC_008	Check out Page "Billing Address"	Check out should	1-User is at the check out page 2- User login success. 3- User is registered in the data	1- Fill a correct first name. 2-Fill a correct last name. 3- Fill a correct email. 4-Fill a correct country. 5-Fill a correct city.	When the user click on continue should the error message is dispalyed tell him "Phone number is required."	When the user click on continu the error message is dispalyed "Phone number is required."	Pass
TC_009	Check out Page "Billing Address"	Check out should a valid all data	1-User is at the check out page 2- User login success. 3- User is registered in the data	1- Fill a correct first name. 2-Fill a correct last name. 3- Fill a correct email. 4-Fill a correct country. 5-Fill a correct city.	after fill correct all data should transfer m "Shipping method"	Success for transfer me to the s "Shipping method"	Pass
TC_010	Check out Page "Shipping method"	Check the shippin	1-User is at the check out pag 2-User is at the check out pag 3- User login success. 4- User is registered in the da	User select the shipping method as he like (Ground, Next Day Air, 2nd Day	after the user select he like for shippin should transfer him to the "Payment Method"	Success for transfer hime to the second method that is "Payment method"	Pass

TC_011	Check out Page "Payment Method"	Check the Payment Method	1-User is at the check out page 2-User is at the check out page 3- User login success. 4- User is registered in the database	User select the payment method as he like (Pay by cheque or money order) Pay by credit / debit card)	after the user select he like for payment should transfer him to the "Payment information"	Success for transfer him to the second method that is "Payment information"	Pass
TC_012	Check out Page Payment information	Check the Payment Method	1-User is at the check out page 2-User is at the check out page 3- User login success. 4- User is registered in the database	1-If the user select "Pay by cheque or money order". 2-should read the conditions pay carefully 3-click on continue.	After user click on continue 1-should displayed the all details for the product and all methods for checkout. 2-and the button to confirm the order	Success for transfer him to see all details about product, all methods for checkout, and the confirm button.	Pass
TC_013	Check out Page Payment information	Check the Payment Method	1-User is at the check out page 2-User is at the check out page 3- User login success. 4- User is registered in the database	1-the user selected "Pay by credit / debit card." 2-select credit card from drop down list. 3-Keep the Cardholder name empty. 4-Fill a correct card number	After user click on continue 1-should displayed error message display "Enter cardholder name"	Success and the error message is display	Pass
TC_014	Check out Page Payment information	Check the Payment Method	1-User is at the check out page 2-User is at the check out page 3- User login success. 4- User is registered in the database	1-the user selected "Pay by credit / debit card." 2-select credit card from drop down list. 3-Fill a correct Cardholder name. 4-Keep a card number empty	After user click on continue 1-should displayed error message display "Wrong card number"	Success and the error message is display	Pass
TC_015	Check out Page Payment information	Check the Payment Method	1-User is at the check out page 2-User is at the check out page 3- User login success. 4- User is registered in the database	1-the user selected "Pay by credit / debit card." 2-select credit card from drop down list. 3-Fill a correct Cardholder name. 4-Fill correct a card number	After user click on continue 1-should displayed error message display "Card is expired"	Success and the error message is display	Pass
TC_016	Check out Page Payment information	Check the Payment Method	1-User is at the check out page 2-User is at the check out page 3- User login success. 4- User is registered in the database	1-the user selected "Pay by credit / debit card." 2-select credit card from drop down list. 3-Fill a correct Cardholder name. 4-Fill correct a card number	After user click on continue 1-should displayed error message display "Wrong card code"	Success and the error message is display	Pass
TC_017	Check out Page Payment information	Check the Payment Method	1-User is at the check out page 2-User is at the check out page 3- User login success. 4- User is registered in the database	1-the user selected "Pay by credit / debit card." 2-select credit card from drop down list. 3-Fill a correct Cardholder name. 4-Fill correct a card number	After user click on continue 1-should displayed error message display "Wrong card code"	Success and the error message is display	Pass
TC_018	Check out Page Payment information	Check the Payment Method	1-User is at the check out page 2-User is at the check out page 3- User login success. 4- User is registered in the database	1-If the user select "Pay by credit / debit card." 2-should fill correct data. 3-click on continue.	After user click on continue 1-should displayed the all details for the product and all methods for checkout. 2-and the button to confirm the order	Success for transfer him to see all details about product, all methods for checkout, and the confirm button.	Pass

Defect Report			Defect Report			Defect Report		
Release	V1.0		Release	V1.0		Release	V1.0	
Title	User is not able to add product in the cart		Title	User is not able to add product in the wishlist		Title	User is not able to click on image slider	
Description	It happen in some the products when the user click on the add to cart		Description	It happen in some the products when the user click on the wishlist		Description	It happen when the user click on image slider	
Steps	Go to the home page and select,for example (Apple MacBook Pro 13 inch) and click on add to cart		Steps	Go to the home page and select,for example (Apple MacBook Pro 13 inch) and click on wishlist		Steps	1- Go to the home page 2-Click on image slider to read more	
Expected Results	When select the product and click on the add to cart the product should add to cart		Expected Results	When select the product and click on the wishlist the product should add to wishlist		Expected Results	When click on the image slider to read more about the product not transfer him to details the product	
Actual Result	When click on the add to cart the result is transfer me in the details for the product		Actual Result	When click on the wishlist the result is transfer me in the details for the product		Actual Result	when click on the image slider not transfer the user for details the product	
Environment	Chrome V97		Environment	v110.0(Chrome)		Environment	v110.0(Chrome)	
Screenshot/video			Screenshot/video			Screenshot/video		
Rate	5/5		Rate	5/5		Rate	5/5	
Priority	Highest		Priority	Highest		Priority	Highest	
Status	Ready To Test		Status	Ready To Test		Status	Ready To Test	