

[Home](#)[Period](#)[Segment](#)[Country](#)[Product](#)[All](#)

Sales Analysis Report

This Report Provide Valuable insights related to the sales of our amazing Products



Units Sold



Between Sep/21 - Dec/22 we have sold a total of **1,125,788** Units within **5** segments and **5** Countries.

[Learn More](#)

Net Sales



Between Sep/21 - Dec/22 our gross Sales Totaled **\$127,931,599**, we allowed **\$9,205,248.24** in discounts. therefore our net sales totaled **\$118,726,350.26**.

[Learn More](#)

Cost of Goods



Between Sep/21 - Dec/22 Our cost of goods totaled **\$101,832,648**.

[Learn More](#)

Net Profit



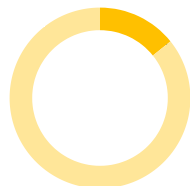
Between Sep/21 - Dec/22 we had a net profit of **\$16,893,702.26**. Our over all profit Margin is **+14%**.

[Learn More](#)

Next Level Reports



Welcome !



Home

Period

Segment

Country

Product

Help

Export



1,125,788

Units Sold



\$127,931,599

Gross Sales



\$9,205,248

Discounts



\$118,726,350

Net Sales



\$101,832,648

Cost Of Goods



+14%

\$16,893,702


Profit




Units Sold by Country



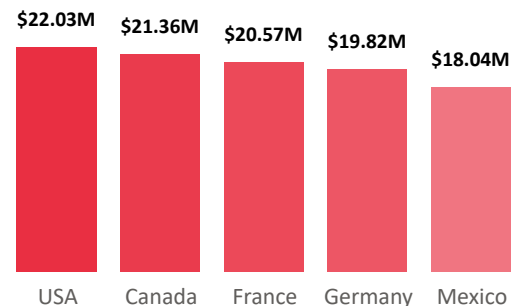
Net Sales by Country



Profit by Country



COGs by Country



Country	Units Sold	Gross Sales	Discounts	Net Sales	COGs	Profit	Profit Margin
Mexico	203325	£22,726,935	\$1,777,583	\$20,949,352	\$18,041,829	<div> \$2,907,523 </div>	+14%
USA	232623	£27,269,358	\$2,239,528	\$25,029,830	\$22,034,290	<div> \$2,995,541 </div>	+12%
Canada	247422	£26,932,164	\$2,044,509	\$24,887,655	\$21,358,426	<div> \$3,529,229 </div>	+14%
Germany	201493	£24,921,468	\$1,416,127	\$23,505,341	\$19,824,952	<div> \$3,680,38 </div>	+16%
Total	1125788	£127,931,599	\$9,205,248	\$118,726,350	\$101,832,648	<div> \$16,893,702 </div>	+14%



Welcome ! Click the links below tot if you want any help or send an email

 Home Period Segment Country Product Help

Export



Help Center

Check out the training videos below for help.
if you need further assistance, email me at

Help_Center@Gmail.com



Overview

Learn about the report data that makes up this report

[Watch Here](#)

Navigation

Learn how to navigate through this report

[Watch Here](#)

How to Use

Learn how to use and utilize this report with examples

[Watch Here](#)



1,125,788

Units Sold



Home

Period

Segment

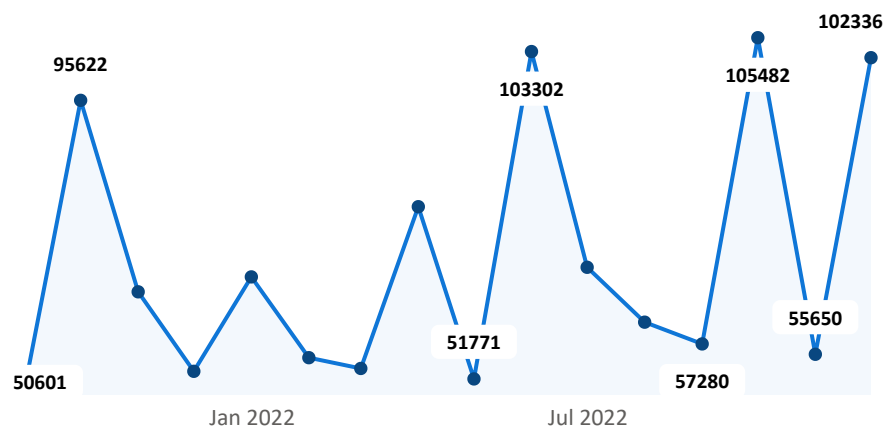
Country

Product

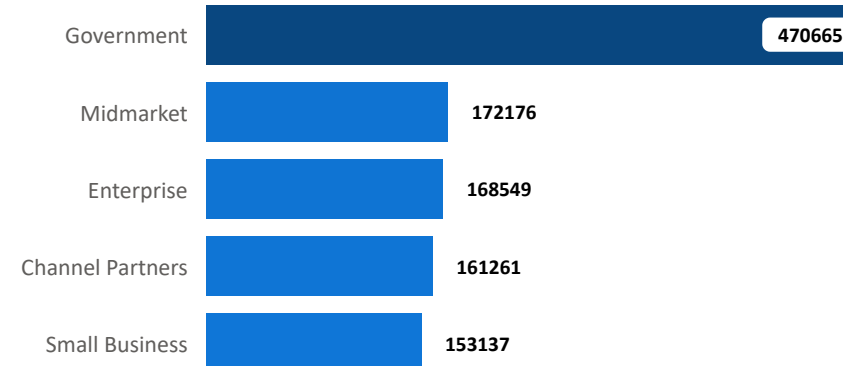
Help

Export

Units Sold by Period



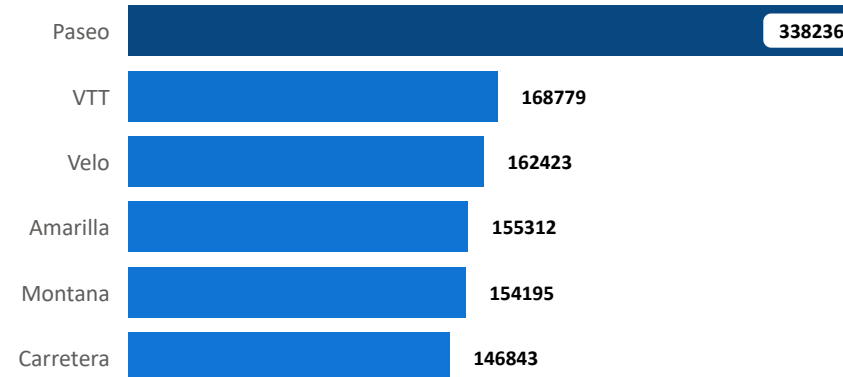
Units Sold by Segment



Units Sold by Country



Units Sold by Product





\$118,726,350

Net Sales



Home

Period

Segment

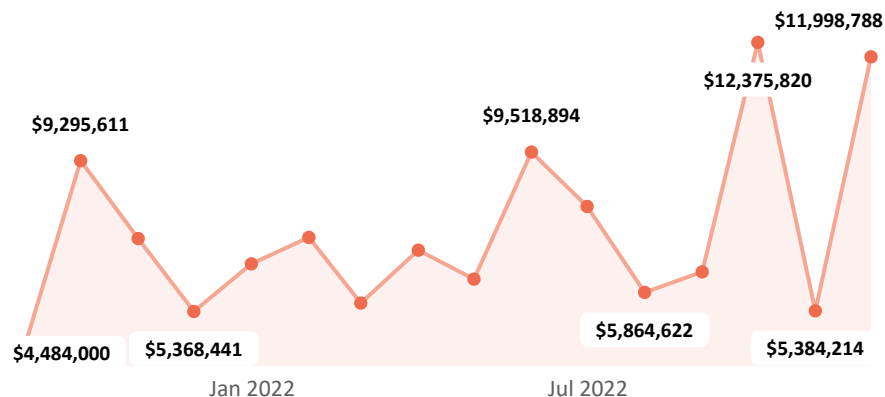
Country

Product

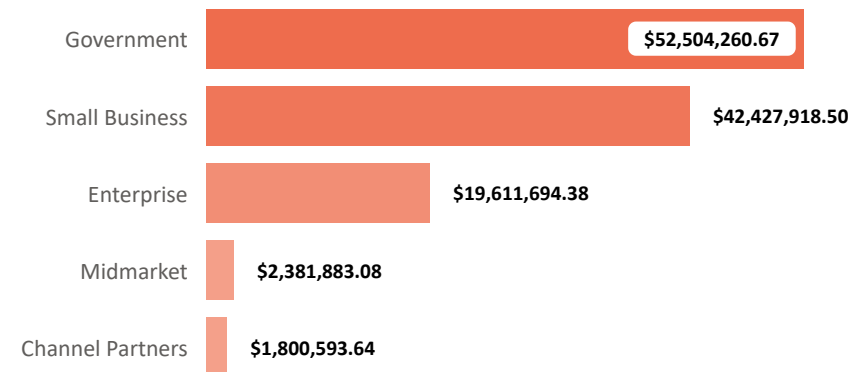
Help

Export

Net Sales by Period



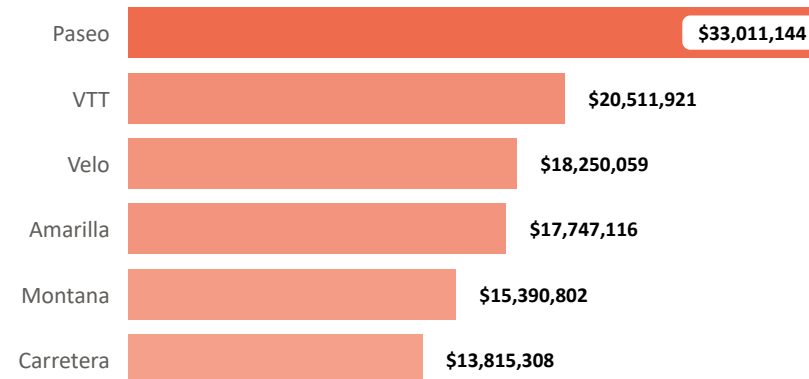
Net Sales by Segment



Net Sales by Country



Net Sales by Product





+14%

\$16,893,702

Profit



Home

Period

Segment

Country

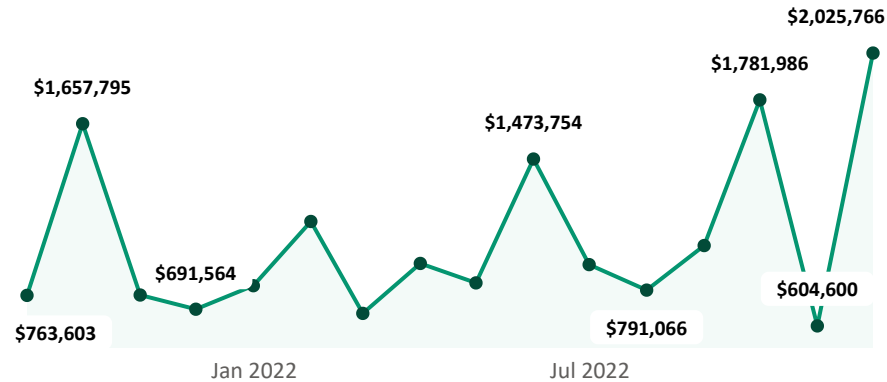
Product

Help

Export

Profit by Period

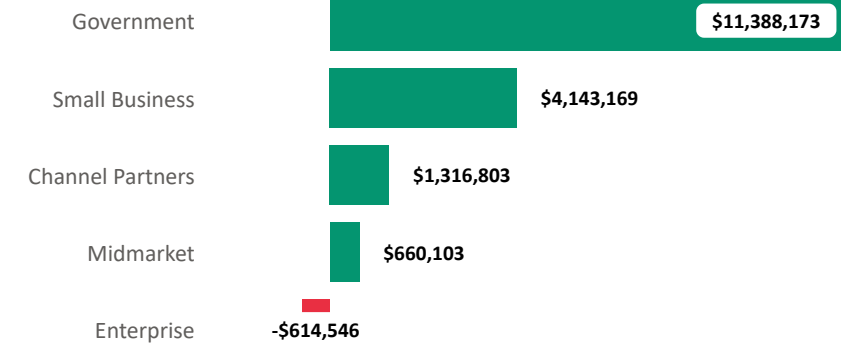
YOY: 236%



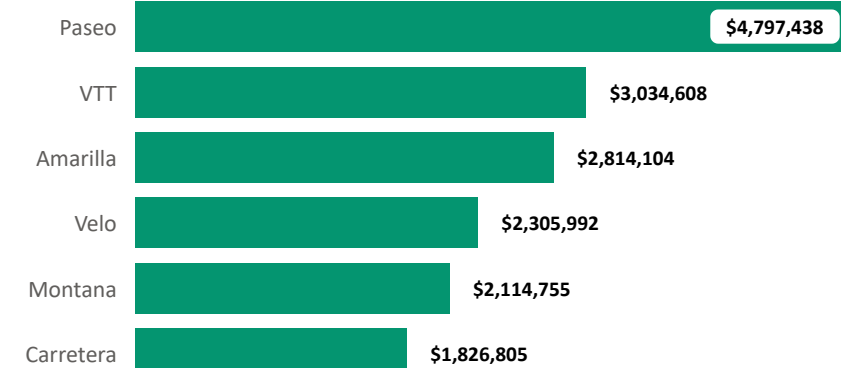
Profit by Country



Profit by Segment



Profit by Product





\$101,832,648

Cost Of Goods



🏠 Home

📅 Period

🗳️ Segment

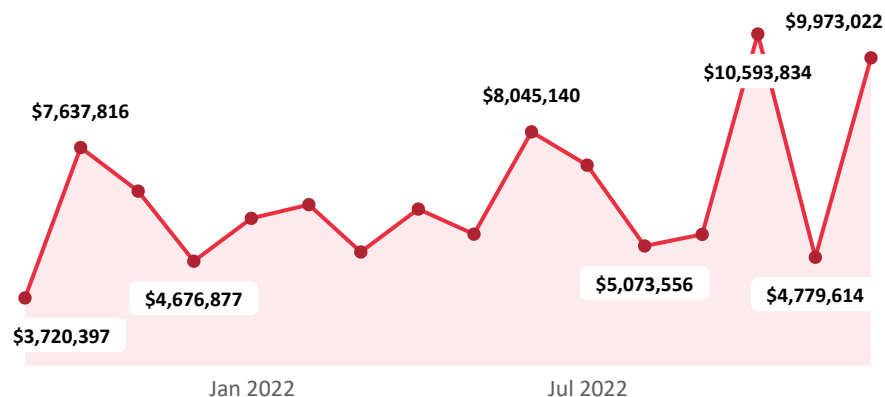
🚩 Country

🌟 Product

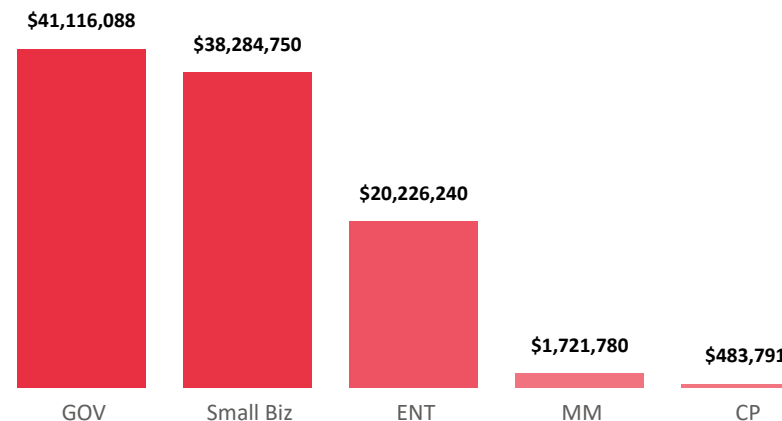
📘 Help

Export

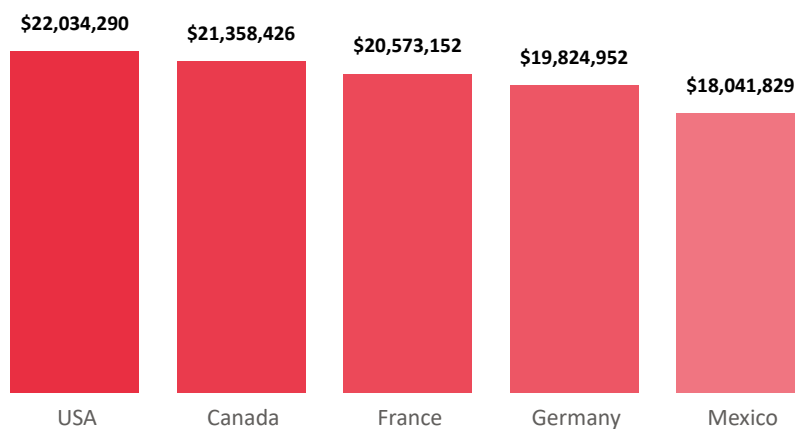
COGs by Period



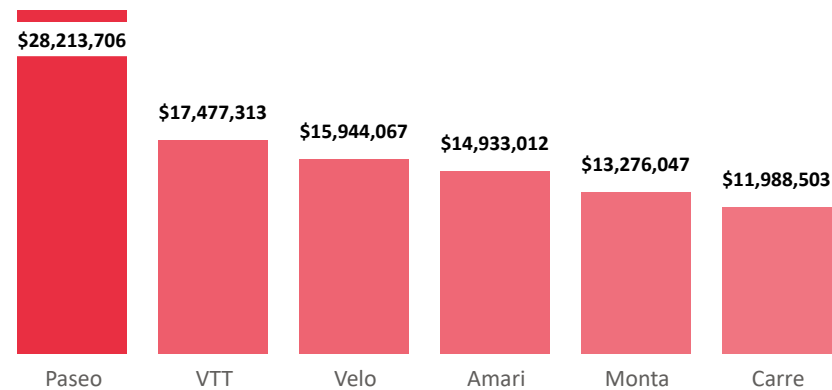
COGs by Segment



COGs by Country



COGs by Product





Units Sold

Sep/21 - Dec/22

1,125,788

Top 5 Managers



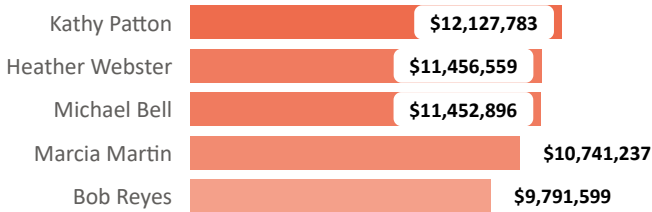


Net Sales

Sep/21 - Dec/22

\$118,726,350

Top 5 Managers





Net Profit

Sep/21 - Dec/22

\$16,893,702

Top 5 Managers

Kathy Patton	\$2,709,915
Michael Bell	\$2,677,176
Marcia Martin	\$2,258,472
Bob Reyes	\$2,039,159
Ethel Cohen	\$1,703,451



Cost of Goods

Sep/21 - Dec/22

\$101,832,648

Top 5 Managers

Heather Web...

\$10,384,500

Kathy Patton

\$9,417,868

Michael Bell

\$8,775,720

Marcia Martin

\$8,482,765

Geoffrey Paul

\$8,276,750