

股票技術分析查詢

股票代碼:

0050.TW

起始日(預設前180天):

2024/06/01

結束日(預設今天):

2024/12/13

查詢

基本資訊

年化波動率: 28.95%

區間報酬: 15.69%

生成式AI技術分析報告

1. 綜合技術分析：

過去30天，該股票價格從190.50上揚到195.15，漲幅為2.44%。然而，成交量相對於30天和90天的平均成交量大幅下滑，這可能表示市場對這一上漲趨勢的態度較為保守或者猶豫。再來看技術指標，MA5, MA20, MA60分別為194.88, 192.19, 191.07，顯示出短期內股價呈現上揚趨勢。KD指標K值30.09低於D值42.23，顯示股價短期可能有回調的壓力。MACD值0.82大於Signal值0.50，表示股價中長期仍有上升空間。RSI指標為55.16，介於30-70之間，未顯示明顯的超買或超賣狀態。

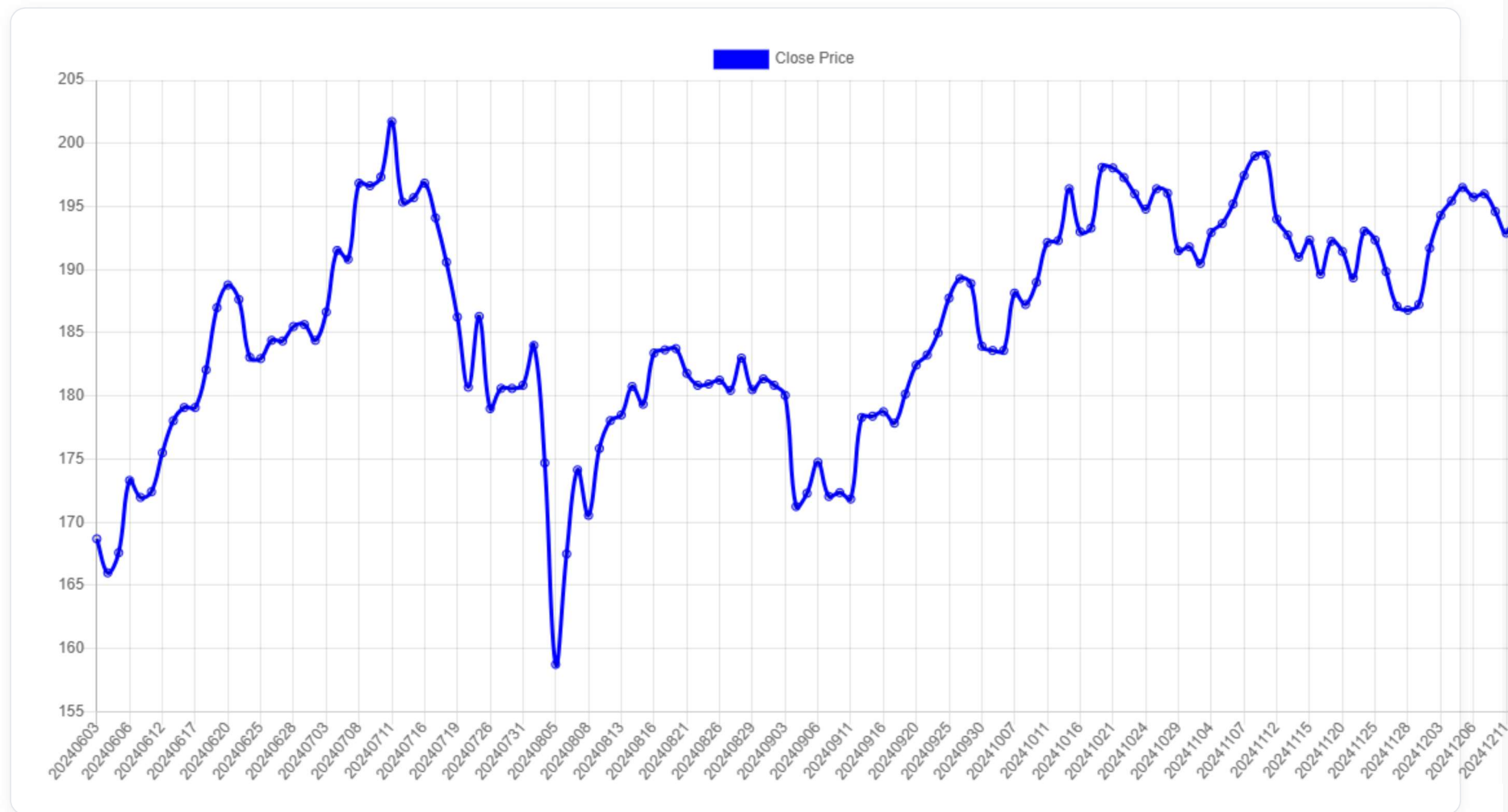
2. 短期、長期走勢研判：

短期來看，該股票可能會有小幅度的回調壓力，但只要價格能維持在MA5線上方，短期上漲趨勢仍可維持。長期來看，MACD指標顯示該股票仍有上升的可能，但需要留意成交量是否有所回升，否則可能會對長期上漲趨勢形成壓力。

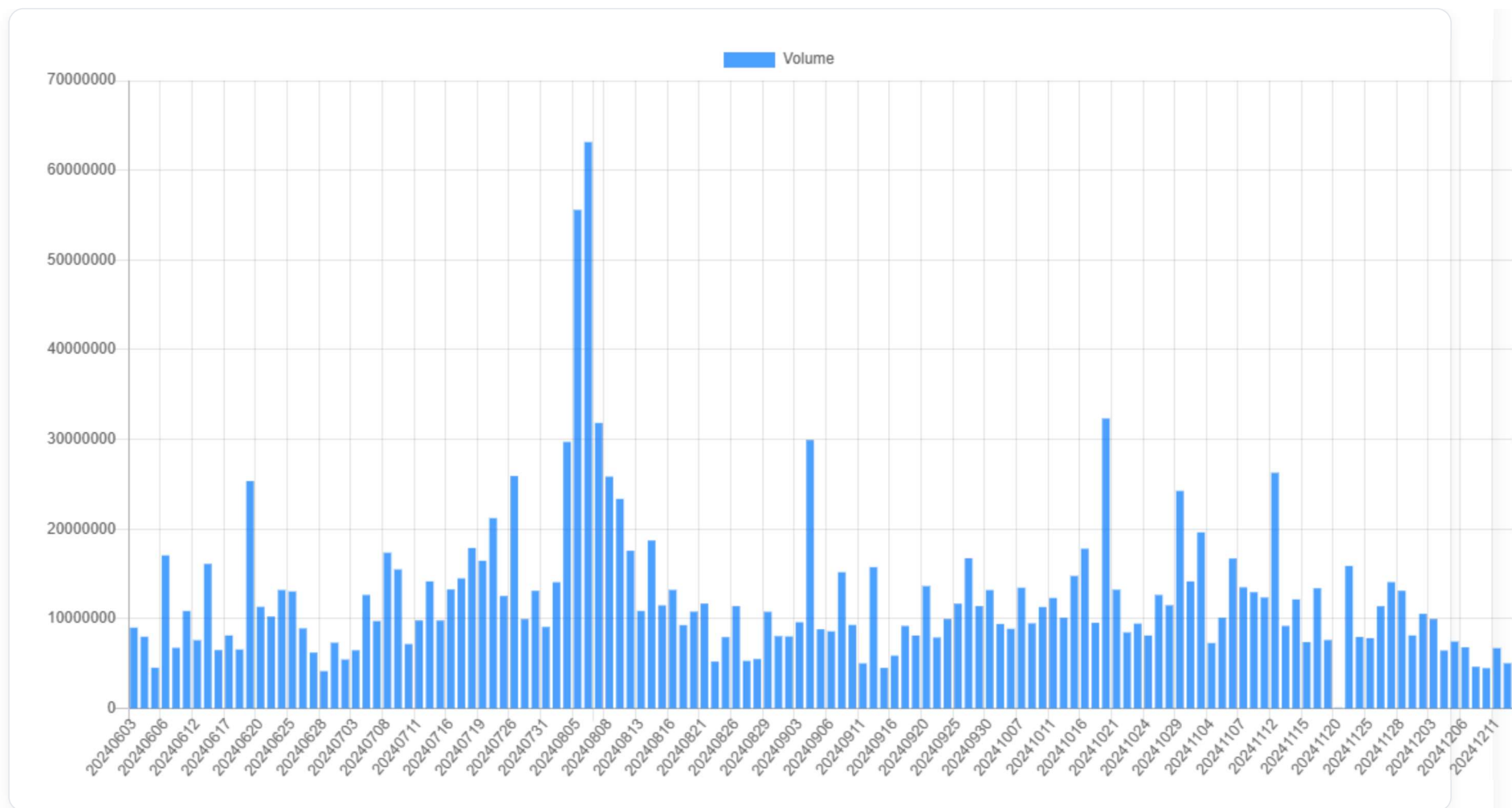
3. 建議操作策略：

投資者可以考慮在股價回調至MA5線附近時進行佈局，設定止損點在MA20線以下。如果股價能突破近期高點195.75，並且成交量有明顯放大，則可以考慮加碼買入。相反，如果股價跌破MA20線，並且成交量放大，則應考慮減碼或全面出場，防止可能的長期下跌趨勢。

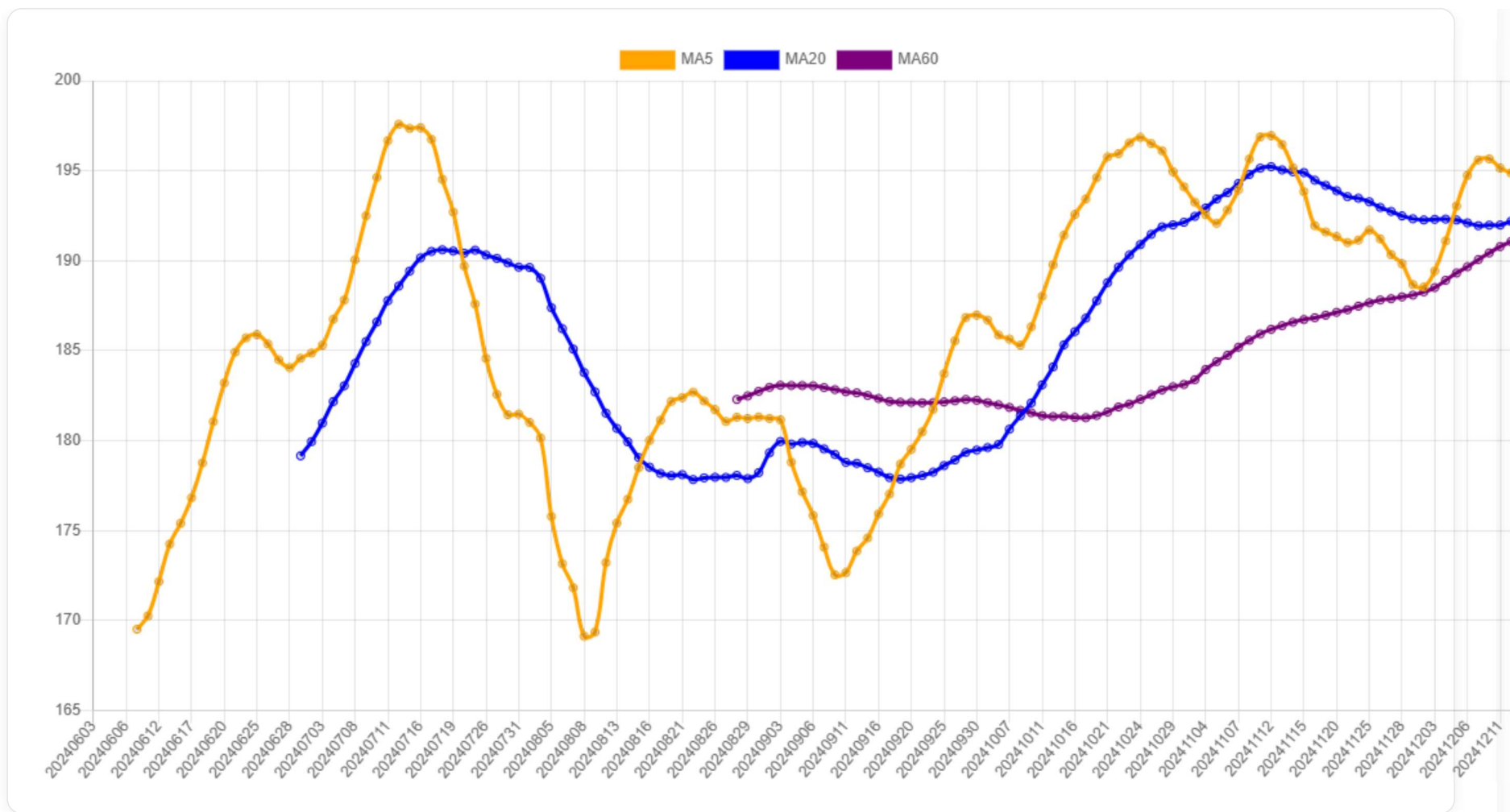
收盤價走勢圖



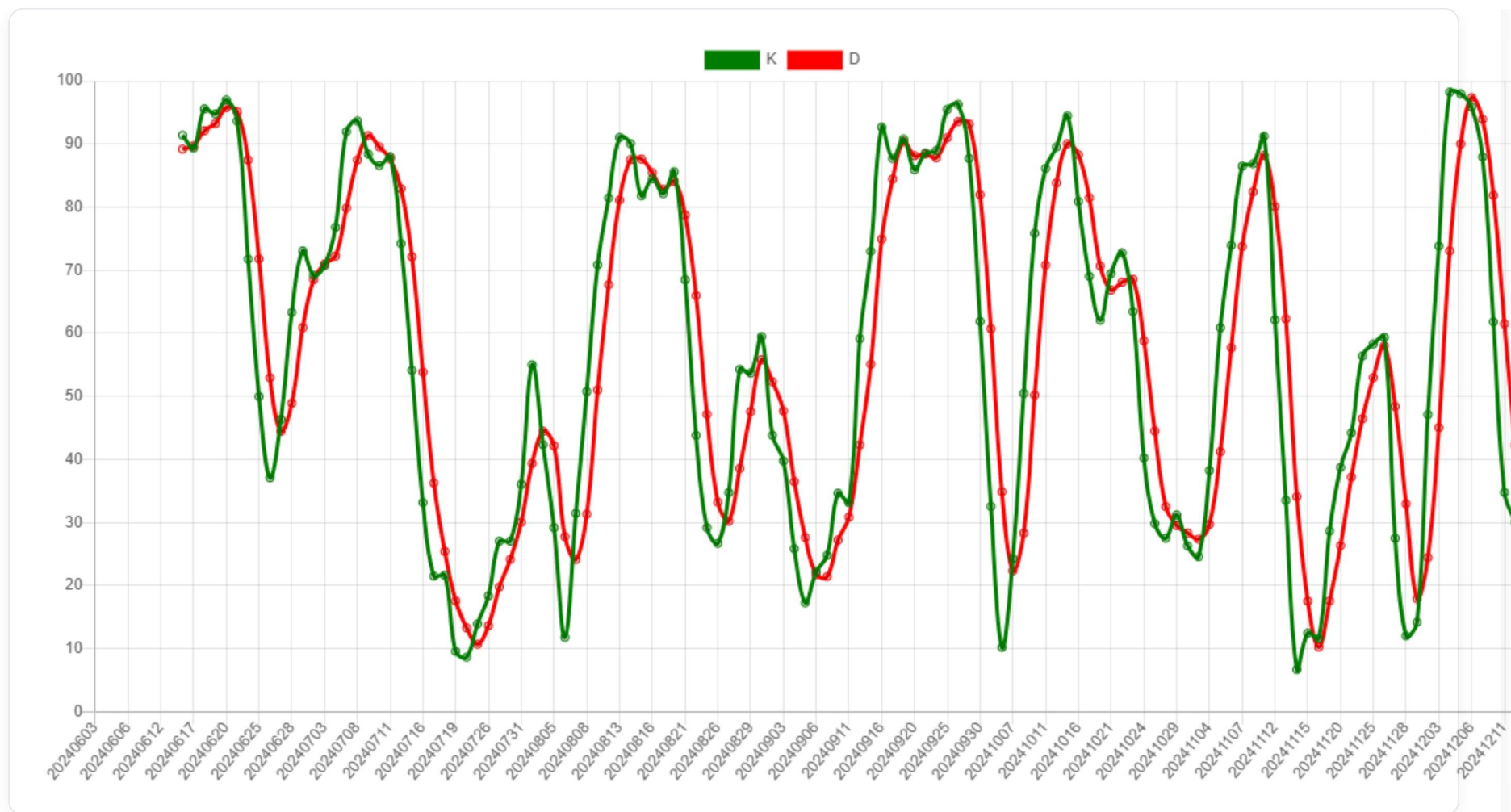
成交量圖



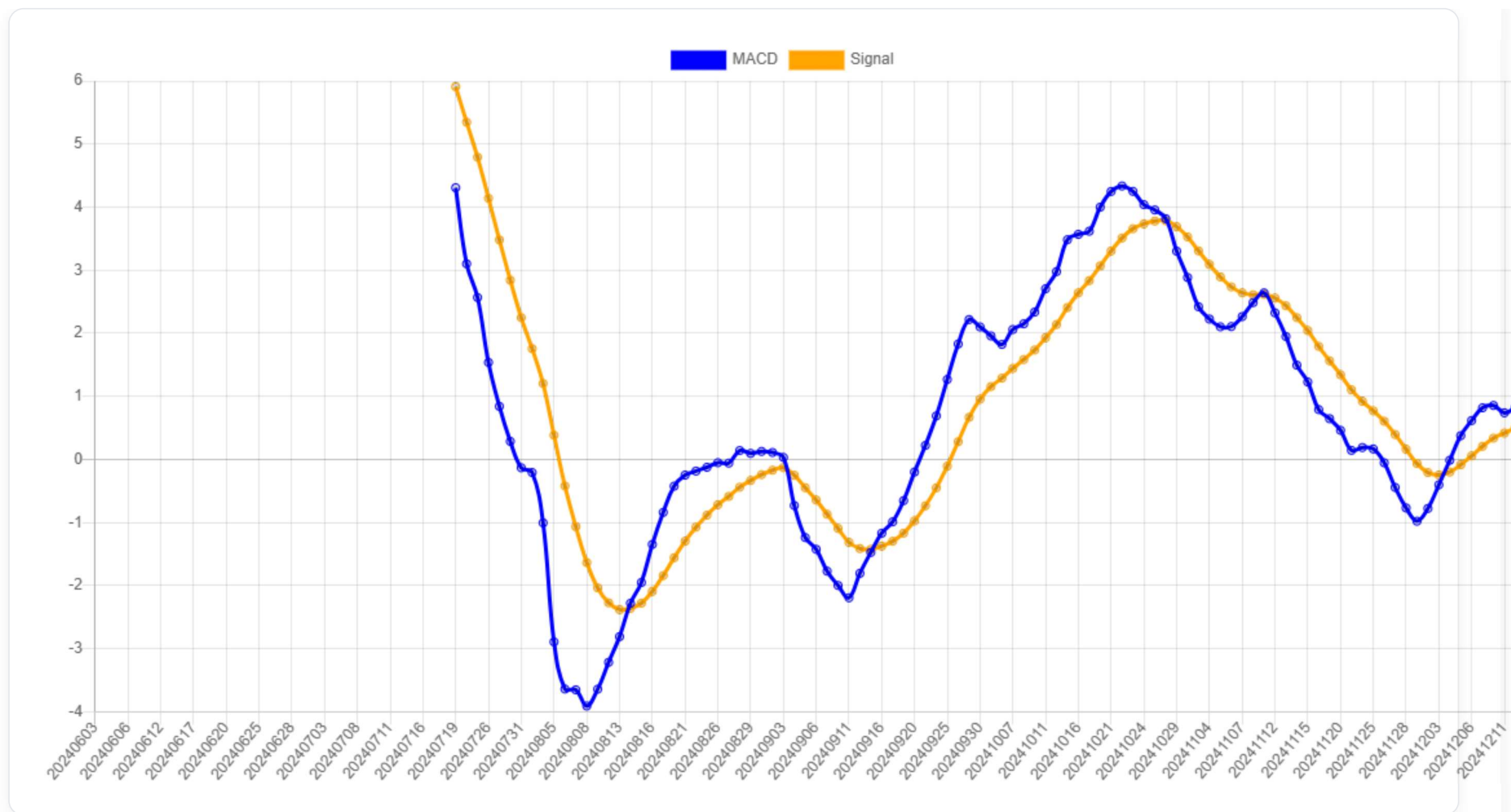
MA 指標



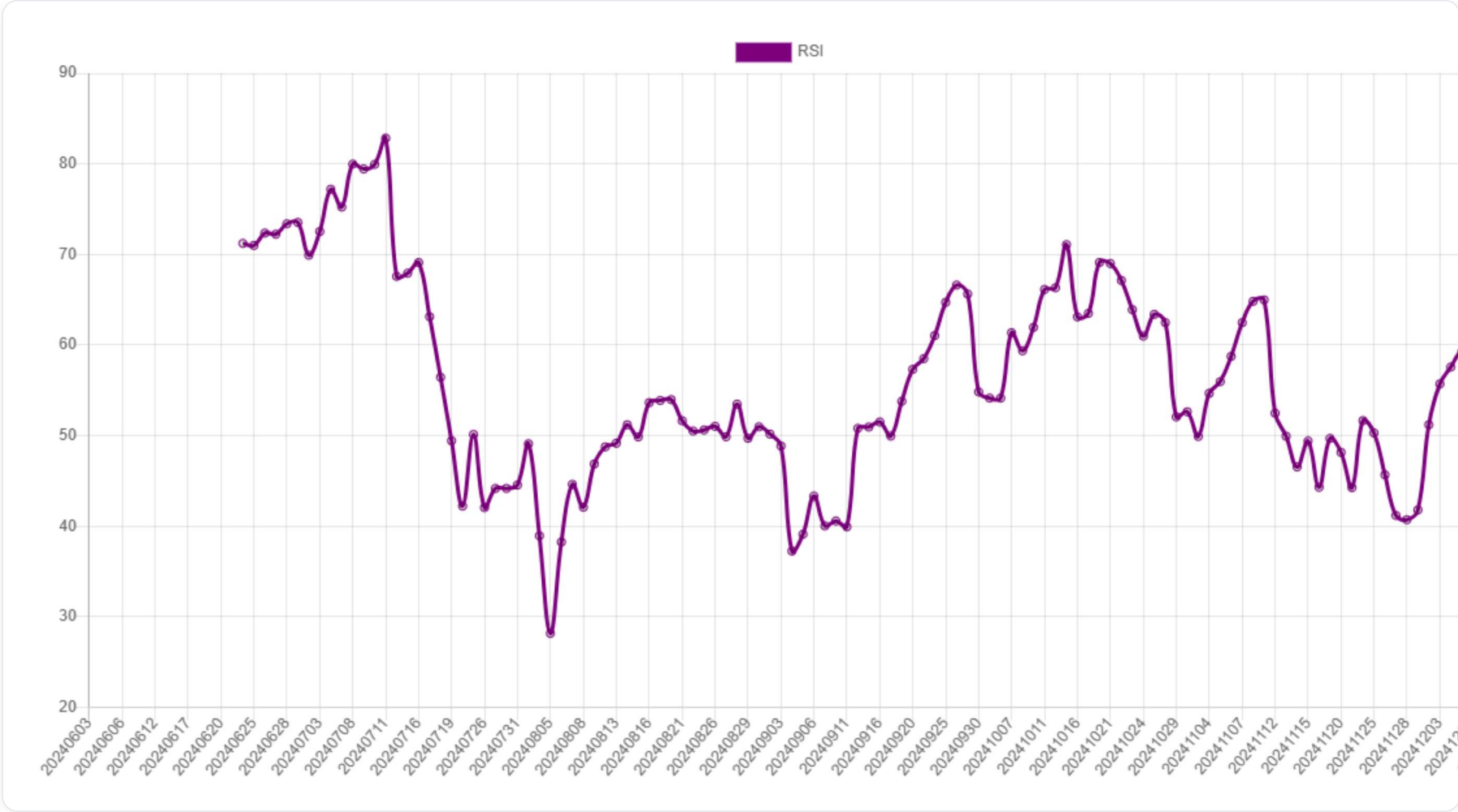
KD 指標



MACD 指標



RSI 指標



區間股票資料表 (含指標與訊號)

日期	Open	High	Low	Close	Volume	MA5	MA20	MA60	KD (K/D)	MACD	RSI	買賣訊號
20240603	167.79	168.89	166.45	168.69	8,995,082	N/A	N/A	N/A	N/A / N/A	N/A	N/A	

20240604	167.89	167.89	165.65	166.00	7,987,612	N/A	N/A	N/A	N/A / N/A	N/A	N/A	
20240605	166.55	167.94	165.31	167.59	4,532,099	N/A	N/A	N/A	N/A / N/A	N/A	N/A	
20240606	171.87	173.71	171.77	173.31	17,057,398	N/A	N/A	N/A	N/A / N/A	N/A	N/A	
20240607	172.42	172.52	171.52	171.97	6,750,147	169.51	N/A	N/A	N/A / N/A	N/A	N/A	
20240611	172.27	173.36	172.02	172.42	10,857,068	170.26	N/A	N/A	N/A / N/A	N/A	N/A	
20240612	172.42	175.55	172.42	175.50	7,592,211	172.16	N/A	N/A	N/A / N/A	N/A	N/A	
20240613	177.99	179.58	176.90	178.04	16,106,614	174.25	N/A	N/A	N/A / N/A	N/A	N/A	
20240614	178.04	179.08	176.90	179.08	6,498,108	175.40	N/A	N/A	91.40 / 89.18	N/A	N/A	
20240617	178.29	179.53	177.89	179.08	8,127,793	176.83	N/A	N/A	89.37 / 89.70	N/A	N/A	KD: sell
20240618	181.57	182.12	181.07	182.07	6,563,311	178.76	N/A	N/A	95.58 / 92.12	N/A	N/A	KD: buy
20240619	183.81	187.94	183.81	186.99	25,338,672	181.05	N/A	N/A	94.78 / 93.24	N/A	N/A	
20240620	186.99	188.79	186.85	188.79	11,321,643	183.20	N/A	N/A	96.98 / 95.78	N/A	N/A	

20240621	186.15	188.24	186.00	187.64	10,239,036	184.92	N/A	N/A	93.65 / 95.14	N/A	N/A	KD: sell
20240624	185.55	185.55	182.62	183.06	13,196,781	185.71	N/A	N/A	71.77 / 87.46	N/A	71.22	
20240625	181.02	182.97	179.88	182.97	13,034,631	185.89	N/A	N/A	49.98 / 71.80	N/A	70.99	
20240626	184.01	185.15	183.31	184.41	8,916,026	185.37	N/A	N/A	37.09 / 52.95	N/A	72.36	
20240627	182.67	184.36	182.47	184.36	6,219,061	184.49	N/A	N/A	46.35 / 44.47	N/A	72.23	KD: buy
20240628	184.36	186.45	183.71	185.50	4,146,971	184.06	N/A	N/A	63.34 / 48.93	N/A	73.38	
20240701	185.60	187.09	185.30	185.65	7,319,803	184.58	179.16	N/A	73.06 / 60.92	N/A	73.53	
20240702	185.00	185.80	183.56	184.41	5,444,336	184.87	179.94	N/A	69.18 / 68.53	N/A	69.91	
20240703	186.65	186.65	185.45	186.65	6,478,757	185.31	180.98	N/A	70.75 / 71.00	N/A	72.53	KD: sell RSI: sell
20240704	189.63	191.67	189.63	191.52	12,644,207	186.75	182.17	N/A	76.81 / 72.25	N/A	77.19	KD: buy
20240705	191.62	191.87	190.58	190.82	9,733,333	187.81	183.05	N/A	91.97 / 79.84	N/A	75.23	
20240708	190.92	197.49	190.87	196.84	17,352,467	190.05	184.29	N/A	93.65 / 87.47	N/A	79.97	

20240709	196.45	199.03	194.46	196.65	15,488,789	192.50	185.50	N/A	88.40 / 91.34	N/A	79.43	KD: sell
20240710	195.95	197.39	194.01	197.34	7,168,611	194.64	186.59	N/A	86.60 / 89.55	N/A	79.94	
20240711	199.63	201.77	198.98	201.72	9,796,730	196.68	187.78	N/A	87.99 / 87.66	N/A	82.83	KD: buy
20240712	197.19	197.34	195.00	195.35	14,158,267	197.58	188.59	N/A	74.22 / 82.94	N/A	67.58	KD: sell
20240715	196.65	197.09	195.10	195.70	9,790,185	197.35	189.42	N/A	54.15 / 72.12	N/A	67.92	
20240716	196.55	199.00	196.00	196.85	13,255,538	197.39	190.16	N/A	33.17 / 53.85	N/A	69.10	
20240717	196.40	196.50	193.60	194.10	14,489,778	196.74	190.52	N/A	21.51 / 36.28	N/A	63.13	
20240718	188.60	190.90	188.20	190.60	17,880,013	194.52	190.61	N/A	21.65 / 25.44	N/A	56.44	
20240719	188.75	189.00	186.20	186.25	16,453,910	192.70	190.54	N/A	9.58 / 17.58	4.31	49.43	
20240722	185.40	185.40	180.05	180.70	21,211,846	189.70	190.42	N/A	8.68 / 13.30	3.10	42.22	MA: sell
20240723	183.70	186.30	183.70	186.30	12,527,079	187.59	190.59	N/A	13.94 / 10.73	2.57	50.12	KD: buy
20240726	178.05	179.45	177.10	179.00	25,906,618	184.57	190.32	N/A	18.40 / 13.67	1.54	42.05	

20240729	181.80	182.00	179.95	180.60	9,946,264	182.57	190.13	N/A	27.06 / 19.80	0.84	44.17	
20240730	179.25	181.30	177.50	180.60	13,107,381	181.44	189.88	N/A	27.07 / 24.18	0.29	44.17	
20240731	178.85	181.15	178.60	180.85	9,078,554	181.47	189.64	N/A	36.07 / 30.07	-0.13	44.54	
20240801	185.00	185.10	182.70	184.00	14,061,699	181.01	189.62	N/A	55.02 / 39.39	-0.21	49.09	
20240802	178.15	178.90	174.70	174.70	29,706,815	180.15	189.02	N/A	42.34 / 44.48	-1.00	38.93	KD: sell
20240805	166.65	166.65	158.40	158.75	55,577,204	175.78	187.39	N/A	29.19 / 42.18	-2.89	28.16	RSI: buy
20240806	167.30	170.40	160.80	167.50	63,140,961	173.16	186.22	N/A	11.80 / 27.77	-3.64	38.25	
20240807	169.85	174.75	169.00	174.15	31,824,740	171.82	185.09	N/A	31.46 / 24.15	-3.65	44.62	KD: buy
20240808	171.05	172.40	169.00	170.55	25,841,105	169.13	183.78	N/A	50.78 / 31.35	-3.91	42.09	
20240809	175.00	176.90	174.50	175.85	23,353,756	169.36	182.71	N/A	70.86 / 51.03	-3.64	46.87	
20240812	177.25	179.80	177.25	178.05	17,571,739	173.22	181.52	N/A	81.46 / 67.70	-3.21	48.76	
20240813	179.30	179.50	178.00	178.50	10,858,460	175.42	180.68	N/A	91.03 / 81.12	-2.81	49.15	

20240814	180.35	181.85	179.95	180.75	18,714,319	176.74	179.93	N/A	90.06 / 87.52	-2.28	51.20	MACD: buy
20240815	180.60	181.00	179.05	179.35	11,481,647	178.50	179.06	N/A	81.80 / 87.63	-1.95	49.85	KD: sell
20240816	183.00	183.65	182.35	183.40	13,205,915	180.01	178.52	N/A	84.51 / 85.46	-1.35	53.64	MA: buy
20240819	183.50	184.70	183.15	183.65	9,280,593	181.13	178.18	N/A	82.14 / 82.81	-0.84	53.87	
20240820	184.60	185.20	183.70	183.75	10,784,876	182.18	178.05	N/A	85.61 / 84.09	-0.42	53.97	KD: buy
20240821	183.00	183.05	181.45	181.80	11,684,142	182.39	178.11	N/A	68.49 / 78.75	-0.25	51.64	KD: sell
20240822	182.10	182.60	180.35	180.85	5,218,207	182.69	177.83	N/A	43.82 / 65.97	-0.18	50.50	
20240823	179.00	181.35	178.90	180.95	7,943,485	182.20	177.93	N/A	29.19 / 47.16	-0.12	50.62	
20240826	182.40	183.40	180.80	181.25	11,398,488	181.72	177.96	N/A	26.72 / 33.24	-0.05	51.02	
20240827	180.40	180.90	179.75	180.45	5,291,966	181.06	177.96	N/A	34.76 / 30.22	-0.06	49.87	KD: buy
20240828	180.50	183.00	179.85	183.00	5,497,421	181.30	178.06	182.29	54.29 / 38.59	0.14	53.47	
20240829	179.50	181.15	179.15	180.50	10,765,945	181.23	177.89	182.48	53.70 / 47.58	0.10	49.70	

20240830	180.95	182.05	180.65	181.35	8,050,738	181.31	178.22	182.74	59.48 / 55.82	0.13	50.97	
20240902	181.90	182.45	180.50	180.85	8,014,474	181.23	179.33	182.96	43.83 / 52.34	0.11	50.17	KD: sell
20240903	181.00	181.50	179.70	180.05	9,602,828	181.15	179.95	183.07	39.77 / 47.69	0.03	48.85	
20240904	171.00	173.80	170.00	171.25	29,908,996	178.80	179.81	183.06	25.86 / 36.48	-0.73	37.25	MA: sell MACD: sell
20240905	172.85	174.65	171.75	172.30	8,818,826	177.16	179.90	183.06	17.30 / 27.64	-1.24	39.11	
20240906	173.00	174.90	171.85	174.75	8,582,755	175.84	179.84	183.05	22.22 / 21.79	-1.42	43.32	KD: buy
20240909	170.40	172.10	170.30	172.05	15,183,985	174.08	179.54	182.95	24.82 / 21.45	-1.77	40.03	
20240910	173.40	173.40	171.15	172.35	9,301,953	172.54	179.23	182.83	34.65 / 27.23	-2.00	40.57	
20240911	172.35	172.50	171.50	171.85	5,014,059	172.66	178.79	182.71	33.16 / 30.87	-2.19	39.93	
20240912	176.10	178.65	176.10	178.30	15,744,502	173.86	178.74	182.65	59.15 / 42.32	-1.80	50.80	
20240913	179.00	179.35	177.85	178.40	4,511,876	174.59	178.49	182.51	73.00 / 55.11	-1.47	50.95	
20240916	178.60	179.20	178.30	178.75	5,876,908	175.93	178.24	182.34	92.66 / 74.94	-1.17	51.50	MACD: buy

20240918	178.50	179.10	176.55	177.85	9,192,314	177.03	177.95	182.18	87.69 / 84.45	-0.99	49.95	
20240919	178.00	180.20	177.00	180.15	8,110,076	178.69	177.86	182.13	90.79 / 90.38	-0.65	53.78	MA: buy
20240920	183.10	184.10	182.45	182.45	13,632,880	179.52	177.94	182.12	85.94 / 88.14	-0.20	57.31	KD: sell
20240923	182.55	183.65	182.55	183.25	7,900,498	180.49	178.06	182.10	88.56 / 88.43	0.22	58.49	KD: buy
20240924	183.20	185.00	182.10	185.00	9,952,346	181.74	178.25	182.11	88.96 / 87.82	0.69	61.04	
20240925	187.70	188.00	187.35	187.75	11,673,001	183.72	178.61	182.15	95.49 / 91.00	1.27	64.71	
20240926	189.60	190.00	188.75	189.30	16,725,931	185.55	178.93	182.21	96.29 / 93.58	1.83	66.61	
20240927	190.20	191.25	188.60	188.90	11,403,314	186.84	179.35	182.28	87.73 / 93.17	2.22	65.63	KD: sell
20240930	186.55	187.20	183.95	183.95	13,186,950	186.98	179.48	182.24	61.89 / 81.97	2.10	54.82	
20241001	183.90	184.60	183.35	183.60	9,410,219	186.70	179.61	182.11	32.57 / 60.73	1.96	54.14	
20241004	184.00	185.30	183.00	183.60	8,865,663	185.87	179.79	181.99	10.22 / 34.89	1.82	54.14	
20241007	185.80	188.20	185.80	188.15	13,451,502	185.64	180.64	181.84	24.29 / 22.36	2.06	61.36	KD: buy

20241008	186.95	187.35	185.50	187.25	9,479,332	185.31	181.38	181.69	50.48 / 28.33	2.15	59.37	
20241009	189.00	190.20	189.00	189.00	11,297,060	186.32	182.10	181.55	75.83 / 50.20	2.34	61.95	
20241011	189.05	192.80	189.05	192.15	12,306,746	188.03	183.10	181.39	86.14 / 70.82	2.71	66.13	
20241014	192.10	192.90	190.95	192.30	10,109,759	189.77	184.10	181.34	89.53 / 83.83	2.98	66.32	
20241015	193.00	196.60	193.00	196.40	14,767,707	191.42	185.32	181.35	94.49 / 90.05	3.48	71.08	RSI: sell
20241016	192.45	195.30	191.65	193.00	17,800,388	192.57	186.06	181.28	80.91 / 88.31	3.57	63.11	KD: sell
20241017	194.00	194.10	191.90	193.30	9,541,205	193.43	186.80	181.27	69.04 / 81.48	3.62	63.50	
20241018	199.30	200.20	197.25	198.10	32,320,902	194.62	187.77	181.40	62.07 / 70.67	4.00	69.11	
20241021	199.05	199.95	198.00	198.05	13,229,646	195.77	188.78	181.59	69.48 / 66.86	4.25	68.99	KD: buy
20241022	197.20	197.30	195.35	197.30	8,464,415	195.95	189.64	181.87	72.74 / 68.10	4.34	67.12	
20241023	196.70	196.90	195.65	196.00	9,448,724	196.55	190.32	182.03	63.44 / 68.56	4.25	63.90	KD: sell
20241024	196.00	196.70	194.50	194.80	8,123,462	196.85	190.90	182.29	40.25 / 58.81	4.04	60.98	

20241025	195.00	196.55	195.00	196.40	12,641,643	196.51	191.47	182.56	29.84 / 44.51	3.96	63.38	
20241028	197.90	198.15	194.95	196.05	11,494,619	196.11	191.88	182.82	27.53 / 32.54	3.82	62.48	
20241029	193.25	193.25	190.20	191.50	24,245,024	194.95	191.99	182.99	31.23 / 29.53	3.30	52.07	KD: buy MACD: sell
20241030	192.95	194.05	191.50	191.80	14,156,688	194.11	192.14	183.12	26.31 / 28.36	2.88	52.63	KD: sell
20241101	186.15	190.55	185.95	190.50	19,620,907	193.25	192.46	183.39	24.59 / 27.38	2.42	49.91	
20241104	191.05	193.20	190.80	192.95	7,279,572	192.56	192.93	183.96	38.27 / 29.72	2.23	54.67	KD: buy MA: sell
20241105	191.55	194.70	191.40	193.65	10,108,207	192.08	193.43	184.39	60.89 / 41.25	2.10	55.95	
20241106	194.05	198.05	193.50	195.20	16,706,376	192.82	193.78	184.74	73.94 / 57.70	2.11	58.75	
20241107	194.90	198.05	194.50	197.45	13,498,552	193.95	194.29	185.19	86.50 / 73.78	2.27	62.47	
20241108	199.40	200.00	198.70	199.00	12,950,151	195.65	194.79	185.58	86.87 / 82.44	2.49	64.82	MA: buy
20241111	198.85	199.10	196.80	199.10	12,364,013	196.88	195.14	185.93	91.24 / 88.20	2.64	64.98	MACD: buy
20241112	195.20	195.85	194.00	194.00	26,272,087	196.95	195.23	186.19	62.12 / 80.08	2.32	52.47	KD: sell MACD: sell

20241113	193.85	194.00	192.50	192.75	9,194,590	196.46	195.05	186.39	33.52 / 62.29	1.95	49.93	
20241114	192.30	192.50	190.10	191.00	12,146,615	195.17	194.95	186.58	6.71 / 34.11	1.50	46.54	
20241115	192.05	192.85	190.85	192.35	7,385,581	193.84	194.90	186.73	12.47 / 17.57	1.23	49.40	MA: sell
20241118	191.45	191.70	189.60	189.65	13,394,516	191.95	194.47	186.83	11.63 / 10.27	0.79	44.30	KD: buy
20241119	190.70	192.95	190.20	192.25	7,618,321	191.60	194.18	186.97	28.68 / 17.59	0.65	49.68	
20241120	191.45	191.45	191.45	191.45	78,000	191.34	193.89	187.13	38.75 / 26.35	0.46	48.14	
20241121	190.00	190.15	188.60	189.35	15,876,617	191.01	193.56	187.27	44.23 / 37.22	0.15	44.26	
20241122	191.10	193.20	191.10	193.05	7,965,587	191.15	193.47	187.48	56.40 / 46.46	0.19	51.66	
20241125	194.70	194.75	192.25	192.35	7,826,663	191.69	193.27	187.66	58.32 / 52.98	0.17	50.30	
20241126	190.10	190.30	188.80	189.85	11,390,822	191.21	192.96	187.82	59.35 / 58.02	-0.05	45.67	
20241127	189.15	189.45	187.00	187.10	14,072,686	190.34	192.74	187.89	27.53 / 48.40	-0.44	41.18	KD: sell
20241128	187.00	187.10	185.45	186.80	13,109,114	189.83	192.49	187.99	12.04 / 32.97	-0.77	40.71	

20241129	184.95	188.00	184.50	187.25	8,128,220	188.67	192.33	188.09	14.21 / 17.93	-0.98	41.79	
20241202	188.50	191.70	188.50	191.70	10,544,078	188.54	192.27	188.27	47.12 / 24.46	-0.78	51.19	KD: buy
20241203	194.30	194.85	193.75	194.30	9,953,106	189.43	192.30	188.51	73.84 / 45.06	-0.40	55.70	
20241204	194.70	195.45	194.05	195.45	6,455,249	191.10	192.31	188.91	98.23 / 73.06	-0.01	57.56	MACD: buy
20241205	195.75	196.60	195.65	196.50	7,446,203	193.04	192.26	189.31	97.95 / 90.01	0.38	59.25	MA: buy
20241206	196.50	196.70	195.00	195.75	6,809,506	194.74	192.10	189.66	95.86 / 97.35	0.62	57.49	KD: sell
20241209	196.15	196.25	195.70	196.00	4,639,864	195.60	191.95	190.06	87.95 / 93.92	0.82	57.94	
20241210	195.75	196.45	194.55	194.60	4,477,307	195.66	191.98	190.43	61.81 / 81.88	0.86	54.48	
20241211	193.00	194.25	192.60	192.90	6,714,689	195.15	191.98	190.78	34.78 / 61.52	0.74	50.53	
20241212	194.90	195.75	194.45	195.15	5,027,241	194.88	192.19	191.07	30.09 / 42.23	0.82	55.16	