

# Credit Card Transaction Report

Q4

Q3

Q2

Q1

Week\_Start\_Date

All

Revenue

55M

Total Amount

45M

Trans\_Count

656K

Total Interest

8M

Silver

Blue

Gold

Platinum

Med

Low

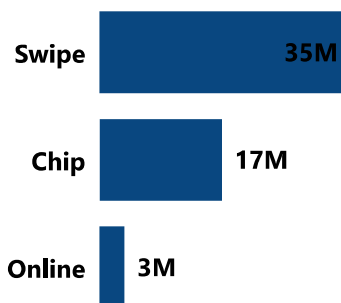
High

F

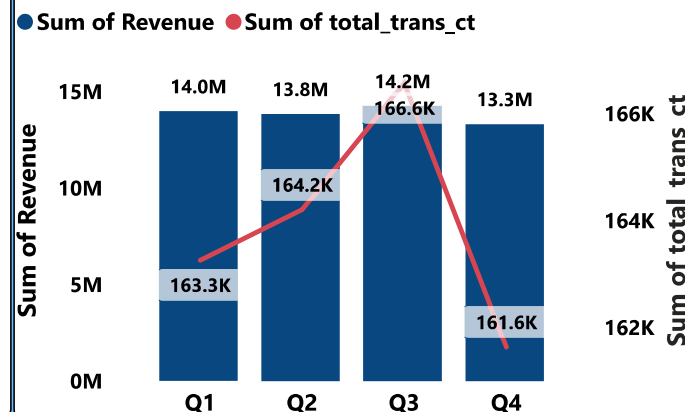
M

Card_Category	Sum of Revenue	Sum of Interest_Earned	Sum of Annual_Fees
Silver	5,586,332	812,081	187,505
Platinum	1,135,608	161,629	20,665
Gold	2,454,072	373,784	56,210
Blue	46,139,398	6,495,888	2,685,635
Total	55,315,410	7,843,382	2,950,015

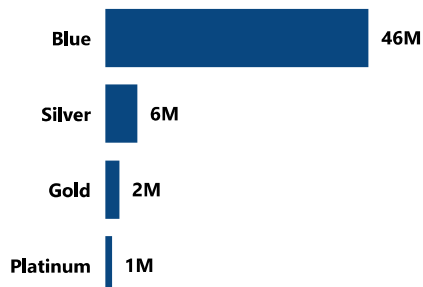
## Revenue by Use Chip



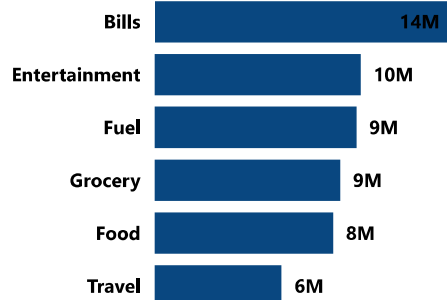
## QTR Revenue and total\_trans\_ct



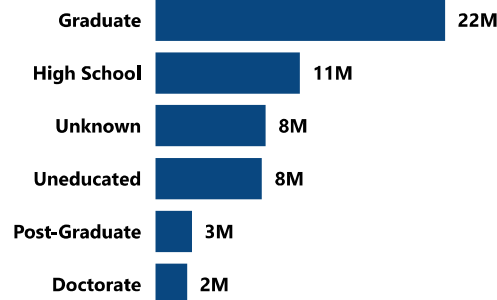
## Card Category



## Expenditure Type



## Education Level



## Customer Job

