



# HOSPITAL EMERGENCY ROOM

## CONSOLIDATED VIEW

01-04-2023 30-10-2024

### Menu

Monthly View

Consolidated View

Patients Details

Key Takeaways

### No. of Patients

9216



### Avg Wait Time

35.3 Min



### Patients Satisfaction Score

4.99



### No. of Patients Referred

3816

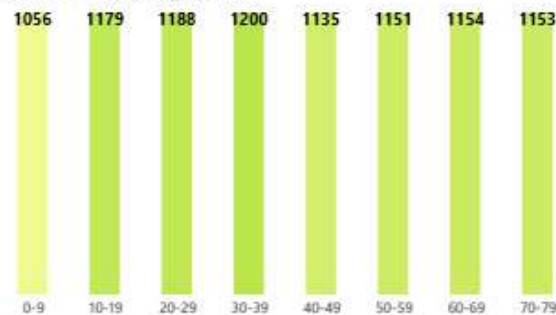


### Patient Admission Status

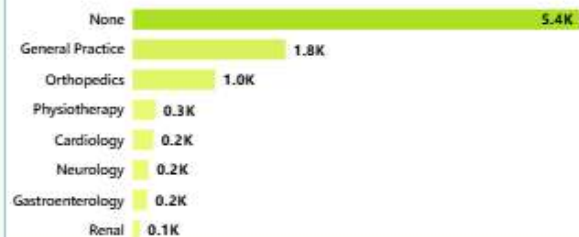
Admitted Status No Of Patients %Of Patients

Admitted	4612	50.04%	
Not Admitted	4604	49.96%	

### No Of Patients by Age group



### No Of Patients by Department Referral



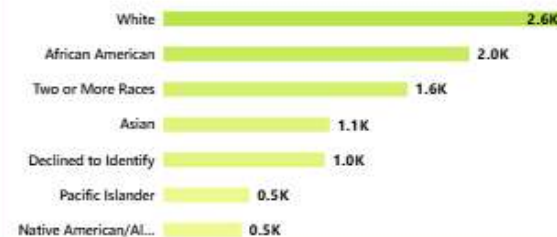
### % of Patients Seen Within 30Mins



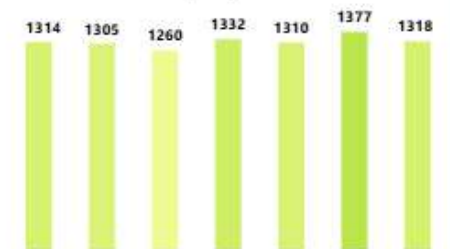
### No Of Patients by Patient Gender



### No Of Patients by Patient Race



### No Of Patients By Day and Hour



Hours	Mon	Tue	Wed	Thu	Fri	Sat	Sun
00-02	114	107	102	106	113	118	118
03-04	111	107	104	100	113	128	98
05-06	125	122	104	104	98	114	110
07-08	84	123	111	124	127	102	119
09-10	116	112	107	113	102	124	100
11-12	107	106	98	111	122	109	99
13-14	115	107	117	105	107	123	102
15-16	99	94	117	111	102	110	129
17-18	104	116	102	121	98	99	97
19-20	123	84	94	105	124	113	110
21-22	110	105	97	116	89	110	121
23-24	106	122	107	116	115	127	115



#### Menu

Monthly View

Consolidated View

Patients Details

Key Takeaways

# HOSPITAL EMERGENCY ROOM

## CONSOLIDATED VIEW

### Descriptive Analysis

(April 2023 - October 2024)

The emergency room dataset, covering a period of 19 months, records a total of 9,216 unique patients.

#### Patient Wait Time & Satisfaction:

The average wait time was approximately **35.3 minutes**, indicating a need for improvement to enhance patient flow. The **average satisfaction score** was **4.99 out of 10**, suggesting moderate satisfaction and highlighting areas for improving patient experiences.

#### Departmental Referrals:

A significant number of patients (5400) did not require referrals. Among those referred, the most common were **General Practice (1840 cases)** and Orthopedics (995 cases), followed by Physiotherapy (276 cases) and Cardiology (248 cases).

#### Peak Busy Periods:

The busiest day were **Saturdays (1377 Patients)**, Thursdays (1332 Patients), and Sundays (1318 Patients). The busiest hours were 12 AM, 7 AM, 01 PM, and 11 PM indicating need of ample staffing during these periods.

#### Patient Demographics:

Age Groups: Adults (**30 - 39 Years**) formed a large group (**1200 Patients**), followed by young adults (20 - 29 Years) with 1188 Patients. Other significant groups included middle aged as well (40 - 50 Years).

#### Race Distribution:

The largest racial group was **White (2571)**, followed by African American (1951), multi racial (1557), and Asian (1060) patients. A significant number of patients (1030) declined to identify their race.

#### Admission Patterns:

Nearly half of the patients (**4612**) were admitted, while the rest (**4604**) were treated and released.

#### Summary:

The dataset reveals high patient volumes, moderate satisfaction levels, and common referrals to General Practice and Orthopedics. Saturdays and late night hours are particularly busy. The patient demographics show a diverse age and racial composition, with nearly equal numbers of admitted and non-admitted patients. These insights can help optimize resource allocation and improve patient care in the emergency room.



# HOSPITAL EMERGENCY ROOM

MONTHLY VIEW

Apr 2023

Year

2023

Month Name

Apr

No. of Patients

479



Avg Wait Time

35.3 Min



Patients Satisfaction Score

5.30



No. of Patients Referred

216



## Menu

Monthly View

Consolidated View

Patients Details

Key Takeaways

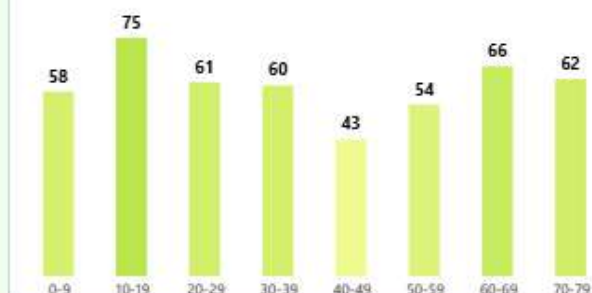
### Patient Admission Status

Admitted Status No Of Patients %Of Patients

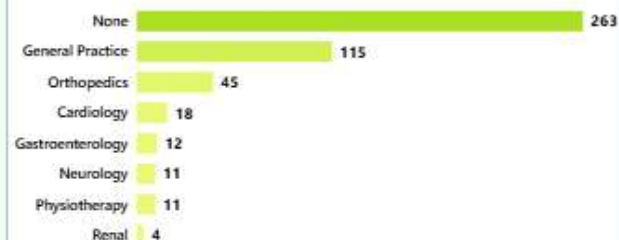
Admitted 237 49.48%

Not Admitted 242 50.52%

### No Of Patients by Age group



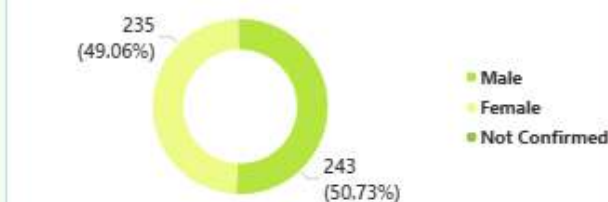
### No Of Patients by Department Referral



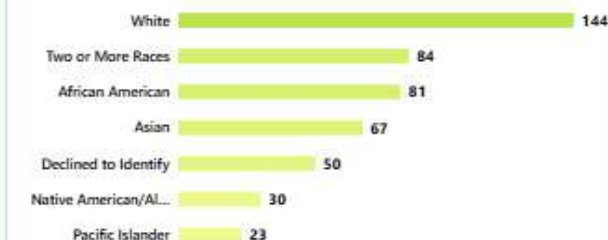
### % of Patients Seen Within 30Mins



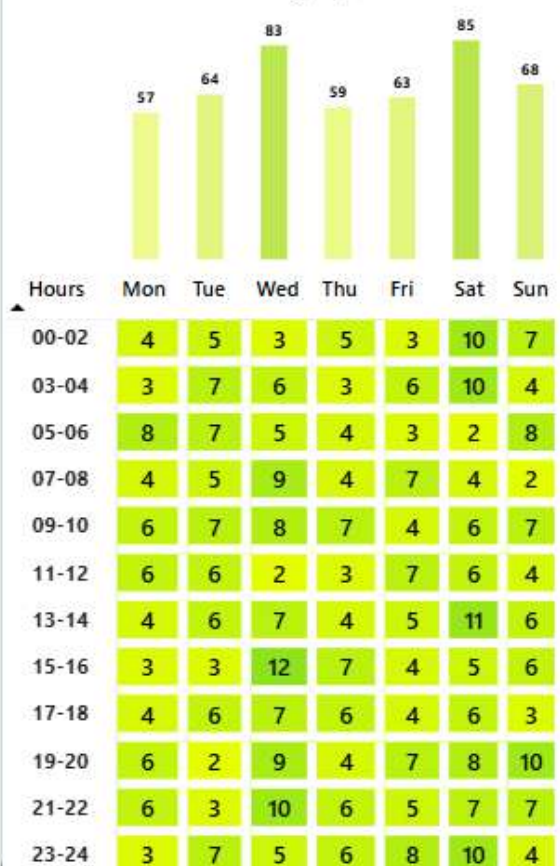
### No Of Patients by Patient Gender



### No Of Patients by Patient Race



### No Of Patients By Day and Hour







# HOSPITAL EMERGENCY ROOM

## CONSOLIDATED VIEW

01-04-2023 30-10-2024

### Menu

Monthly View

Consolidated View

Patients Details

Key Takeaways

Patient Id	Patients Name	Patient Gender	Patient Age	Patients Admin Date	Patient Waittime	Patient Race	Department Referral	Admitted Status
106-45-9457	I Nicol	Female	71	01 April 2023	14	Two or More Races	General Practice	Admitted
111-52-9197	G Hawkeswood	Female	64	01 April 2023	59	White	None	Not Admitted
125-52-4944	N Sommerscales	Male	79	01 April 2023	21	White	General Practice	Not Admitted
161-03-2325	Q Everson	Female	26	01 April 2023	44	Declined to Identify	None	Not Admitted
170-60-7747	T Snowdon	Male	31	01 April 2023	56	White	General Practice	Not Admitted
259-51-9518	T Rolingson	Male	62	01 April 2023	12	Asian	None	Not Admitted
338-11-7529	B Grzelczak	Female	38	01 April 2023	54	African American	None	Admitted
389-14-6190	E Bygate	Female	20	01 April 2023	30	Asian	General Practice	Not Admitted
417-42-4910	V Cille	Female	79	01 April 2023	45	Two or More Races	None	Not Admitted
428-40-4491	J Antonnikov	Female	46	01 April 2023	45	African American	None	Admitted
570-93-0122	X Olech	Female	43	01 April 2023	47	Declined to Identify	Orthopedics	Not Admitted
576-82-1180	X Bassford	Male	69	01 April 2023	50	Asian	General Practice	Admitted
628-45-6492	L McCarrison	Female	6	01 April 2023	52	White	None	Admitted
689-22-4635	V Game	Male	53	01 April 2023	46	African American	None	Admitted
701-64-7880	L Brothwell	Male	18	01 April 2023	40	Two or More Races	None	Admitted
766-20-3662	N Sparsholt	Male	60	01 April 2023	35	Two or More Races	Cardiology	Admitted
868-10-5414	R Fulker	Female	55	01 April 2023	24	African American	None	Admitted
874-57-8352	V Matyushenko	Male	38	01 April 2023	50	White	None	Not Admitted
889-96-0276	Q Purseglove	Male	10	01 April 2023	45	Two or More Races	Cardiology	Not Admitted
112-88-9744	I Wing	Male	70	02 April 2023	26	Declined to Identify	None	Admitted
248-21-1787	C Benez	Female	60	02 April 2023	60	White	Physiotherapy	Admitted
262-69-4482	U Llopis	Male	38	02 April 2023	14	Declined to Identify	Gastroenterology	Admitted
353-77-6257	V Van Der Walt	Male	75	02 April 2023	33	White	None	Not Admitted
372-25-7518	K Hambly	Female	67	02 April 2023	22	Declined to Identify	General Practice	Admitted
476-32-0713	K Bunhill	Male	68	02 April 2023	24	White	None	Admitted
516-30-4919	S Nyland	Male	16	02 April 2023	21	White	Orthopedics	Not Admitted
563-50-3688	W Reburn	Female	26	02 April 2023	12	White	None	Admitted
682-34-0219	N Trenam	Male	38	02 April 2023	36	Native American/Alaska Native	Gastroenterology	Admitted