

Design and Computer 4



*Tutor: Josh Harle
Assignment Task 2
Processing Package remark
Yu Hui Hung
Z3390274*




Blue flowers artwork




Pink flowers artwork

Style base on....




Takashi Murakami

P_2_0_03



1




Explanation:
I reworked P_2_0_03 by changing the background color and the stroke color.

2




Explanation:
I reworked P_2_0_03 by changing the background color and the position of the starting center point of the movement. Adding some other shapes.

3




Explanation:
I reworked P_2_0_03 by changing the background color and the position of the starting center point of the movement. Filling colors to the rectangles and other shapes.

4



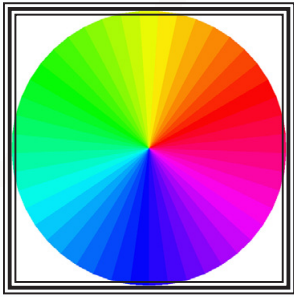
Explanation:
I reworked P_2_0_03 by adding a flower shape and filling colors into it.

5



Explanation:
I reworked P_2_0_03 by changing the color of the rectangles shapes and adding ellipses shape.

P_1_1_2_01




1



Explanation:

I reworked P_1_1_2_01 by changing the center point of the ellipse, varying the stroke and Weight. I also changed the background color.

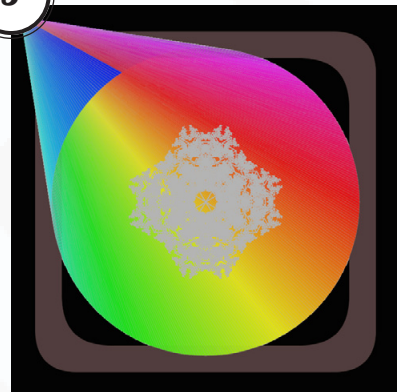
2



Explanation:

I reworked P_1_1_2_01 by changing the center point of the ellipse, varying the stroke and Weight. I also changed the background color and adding other shapes and movement on the center of the ellipse.


3



Explanation:

I reworked P_1_1_2_01 by changing the center point of the ellipse, varying the stroke and Weight. I also adding the background movement and adding other shapes with movement on the center of the ellipse.

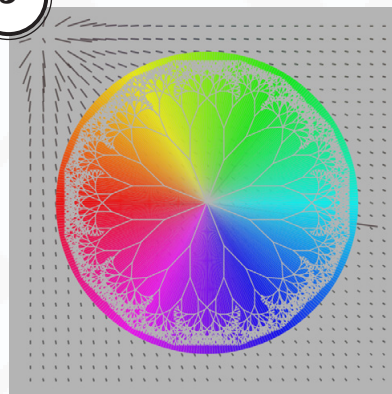
4



Explanation:

I reworked P_1_1_2_01 by changing the center point of the ellipse back to the center. I also adding multi lines for the background. The lines will change the length when your mouse moves.

5



Explanation:

I reworked P_1_1_2_01 by changing the background with multi straight lines(sticks) and they will move whenever the mouse pass by.