

HR Analytics Dashboard

Education
All

Attrition By Gender Employee Cou.. Attrition Count Attrition Rate Active Employ.. Avg. Age

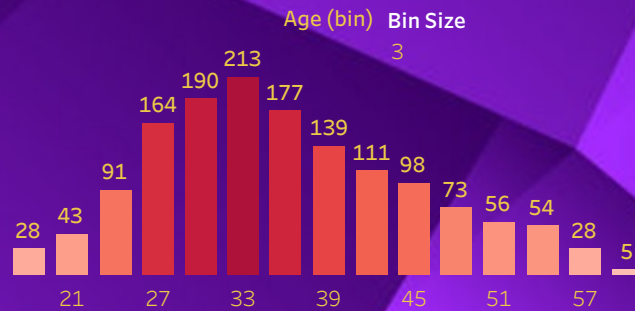
Female 87
Male 150

1,470 **237** **16.12%** **1,233** **37**

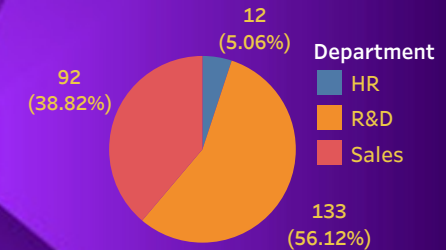
Job Satisfaction Rating

Job Role	Job Satisfaction				Grand ..
	1	2	3	4	
Healthcare ..	26	19	43	43	131
Human Res..	10	16	13	13	52
Laboratory ..	56	48	75	80	259
Manager	21	21	27	33	102
Manufactur..	26	32	49	38	145
Research Di..	15	16	27	22	80
Research Sc..	54	53	90	95	292
Sales Execu..	69	54	91	112	326
Sales Repre..	12	21	27	23	83
Grand Total	289	280	442	459	1,470

No. Of Employees By Age Group

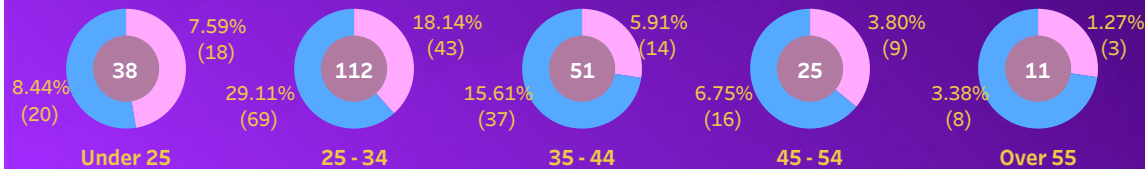


Department Wise Attrition



Gender Female Male

Attrition Rate by Gender For Different Age Groups



Education Field Wise Attribution

