

# Super Store Sales Dashboard

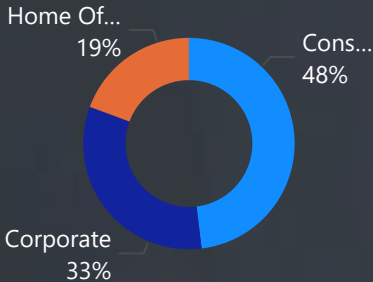
Central

East

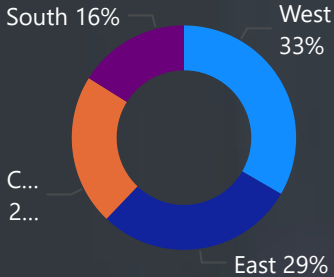
South

West

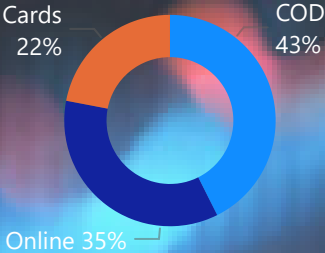
## Sum of Sales by Segment



## Sum of Sales by Region



## Sum of Sales by Payment Mode



Sales

1.6M

Profit

175K

Quantity

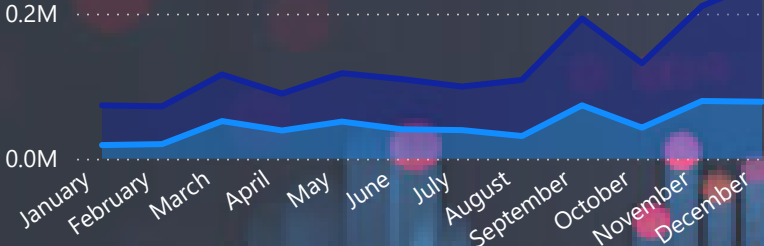
22K

Avg Delivery

4

## Sum of Sales by Month and Year

Year ● 2019 ● 2020

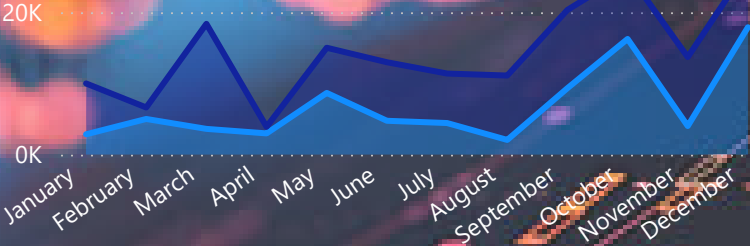


## Sum of Sales by Category



## Sum of Profit by Month and Year

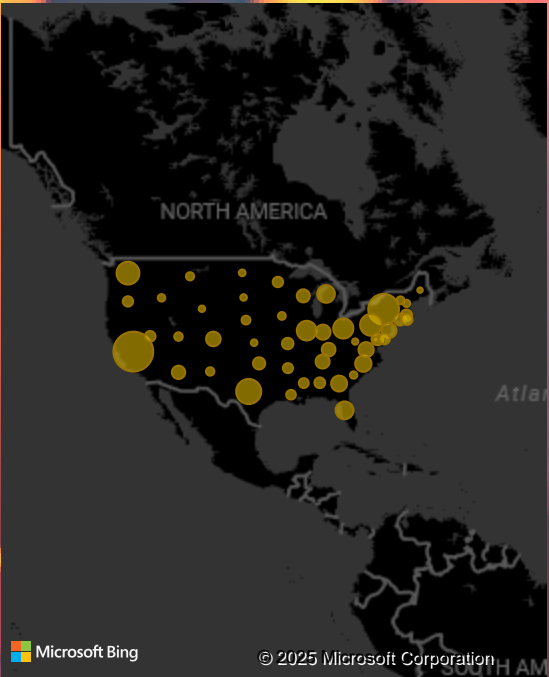
Year ● 2019 ● 2020



## Sum of Sales by Sub-Category



## Sum of Sales and Sum of Profit by State



## Sum of Sales by Ship Mode

