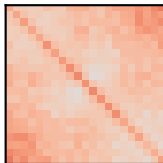
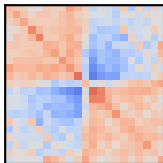

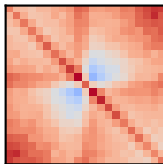
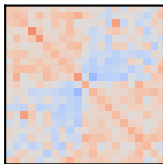
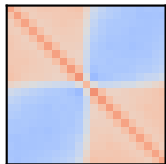


WTGM



WTDm

 $1.15 \times 10^0$  $1.1 \times 10^0$  $1.05 \times 10^0$  $10^0$  $9.5 \times 10^{-1}$  $9 \times 10^{-1}$  $8.5 \times 10^{-1}$ 

Stable

Decreased

Increased