

sin curve(Figure 1), cos curve(Figure 2), exp curve(Figure 3), square curve(Figure 4)

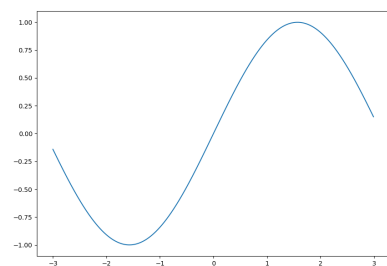


Figure 1: sin curve

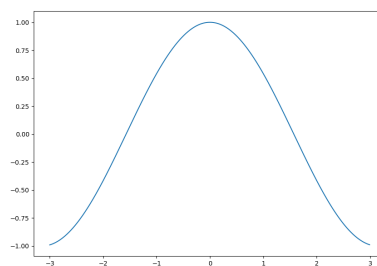


Figure 2: cos curve

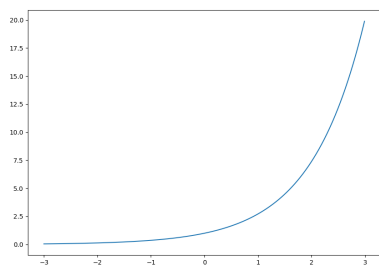


Figure 3: exp curve

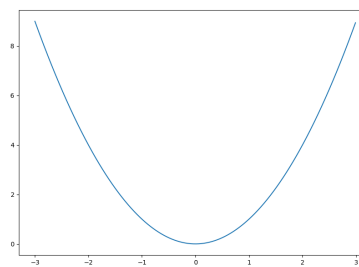


Figure 4: square curve