

Count the Number of X

SDE Batch 2024 Batch X

IBM

Technical Training Ses X

My IBM

\* New exploration X

DA Assignment 1.pdf X

←

→

↺

🏠

🔒

https://us1.ca.analytics.ibm.com/bi/?perspective=explore&id=explore\_c3c642ce-bc63-4ac4-80cf-ff6c5f788217&options[disableGlassPref

☆

∞

↓

🔧

📄

☰

Google

Profile

Coding Practices

Web Develop

IBM

⚡ Java Compiler

🌐 My courses - AWS Skill...

IBM Cognos Analytics with Watson

\* New exploration

349

🔍 Search content

?

🔔 1

👤

💬

📁

🔗

↶

↷

Create +

6/6

Radial

Related

📊

📈

Sync

🗑️

Analytics

Details

Filters

Fields

Properties

Selected sources /

supermarket\_sale

🔍 Search

C

City

Mandalay

Naypyitaw

Yangon

Customer type

Member

Normal

Gender

Female

Male

Product line

Unit price

Quantity

Tax 5%

Chart A

Unit price by City colored by Product line

4

💡

Chart B

gross income by Product line

5

💡

Summary	Chart A : Unit price	Chart B : gross income	Combined
Minimum	49.85	2,342.56	-
Maximum	59.74	2,673.56	-
Average	-	2,563.23	-
Average (weighted)	55.67	-	-
Chart percent of data set	-	100%	-
Chart total	-	15,379.37	-

Fields

🔴 Bars

City

Click or drag data here

# Length\*

Required field

Unit price

🎨 Color

Product line

Click or drag data here

# Maximum value

Click or drag data here

🔲 Repeat (column)

word cloud

⤴ ⤵

Highlight All

Match Case

Match Diacritics

Whole Words

1 of 1 match

Reached end of page, continued from top

✕

Count the Number of X

SDE Batch 2024 Batch X

IBM

Technical Training Ses X

My IBM

\* New exploration X

DA Assignment 1.pdf X

← → ↺ 🏠

🔒 https://us1.ca.analytics.ibm.com/bi/?perspective=explore&id=explore\_c3c642ce-bc63-4ac4-80cf-ff6c5f788217&options[disableGlassPrefe

🔍 ⌵ ⌶ ⌵ ⌵ ⌵ ⌵

🌐 Google 📁 Profile 📁 Coding Practices 📁 Web Develop 📁 IBM ⚡ Java Compiler 🌐 My courses - AWS Skill...

☰ IBM Cognos Analytics with Watson

🔍 \* New exploration ⌵

349

🔍 Search content

🔍 🔔 1 👤

💬 📄 ⌵ 🔗 ↶ ↷ Create + ⌵ 5/5 ⌵ Word cloud 📏 Related 📄 Compare 📄 ✂️ 🗑️

Analytics 📈 Details 📄 Fields 📄 Properties 📄

Selected sources /

supermarket\_sale + ⋮

🔍 Search

📁 Yangon

📁 Customer type

- 📁 Member
- 📁 Normal

📁 Gender

- 📁 Female
- 📁 Male

📁 Product line

- 📁 Unit price
- 📁 Quantity
- 📁 Tax 5%
- 📁 Total

📁 Time

📁 Payment

- 📁 cogs

Branch colored by Product line sized by Rating

Rating (Average)  
6.51 7.44

Product line

- 🔴 Electronic accessories
- 🟡 Fashion accessories
- 🟢 Food and beverages
- 🟠 Health and beauty
- 🟤 Home and lifestyle
- 🟣 Sports and travel

Word cloud visualization showing letters A, B, C, and other characters, colored by Product line and sized by Rating.

Fields

🔍 Words\* Required field

📄 Branch ⋮

Click or drag data here

↶ ↷ Size

📄 Rating ⋮

🎨 Color

📄 Product line ⋮

Click or drag data here

📄 Repeat (column)

Click or drag data here

📄 Repeat (row)

Click or drag data here

word cloud

⌵ ⌶

☐ Highlight All

☐ Match Case

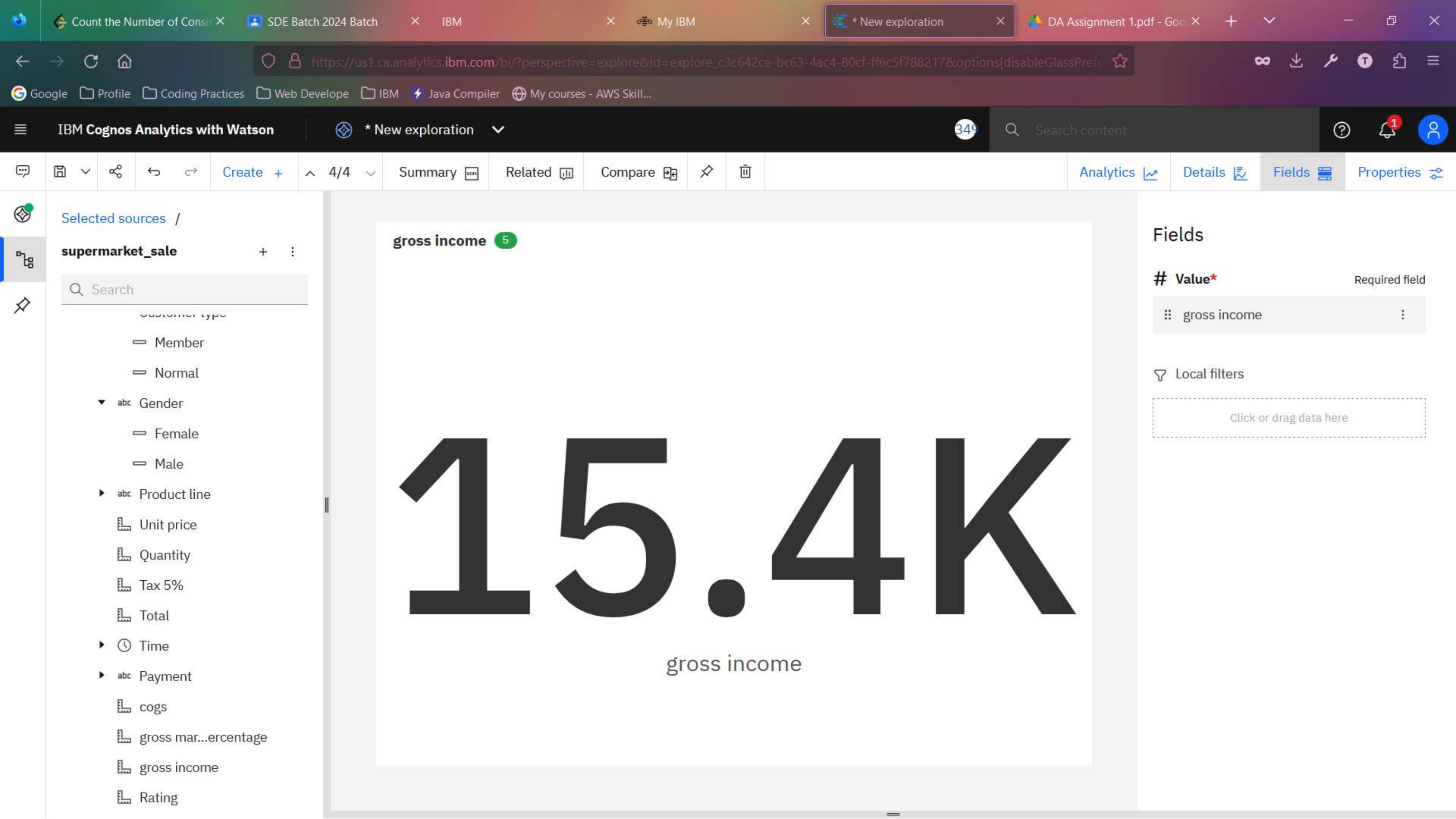
☐ Match Diacritics

☐ Whole Words

1 of 1 match Reached end of page, continued from top

✕





Count the Number of Cons...

SDE Batch 2024 Batch

IBM

My IBM

\* New exploration

DA Assignment 1.pdf - Goo

←

→

↺

🏠

🔒

https://us1.ca.analytics.ibm.com/bi/?perspective=explore&id=explore\_c3c642ce-bc63-4ac4-80cf-ff6c5f788217&options[disableGlassPrefe

☆

∞

↓

🔧

📄

☰

Google

Profile

Coding Practices

Web Develop

IBM

⚡ Java Compiler

🌐 My courses - AWS Skill...

IBM Cognos Analytics with Watson

\* New exploration

349

🔍 Search content

?

🔔 1

👤

💬

📁

🔗

↶

↷

Create +

3/3

Stacked column

Related

🔗

🔄

📊

📄

Sync

🗑️

Analytics

Details

Filters

Fields

Properties

Selected sources /

supermarket\_sale

+

⋮

🔍 Search

📄 Mandalay

📄 Naypyitaw

📄 Yangon

abc Customer type

📄 Member

📄 Normal

abc Gender

📄 Female

📄 Male

abc Product line

📄 Unit price

📄 Quantity

📄 Tax 5%

📄 Total

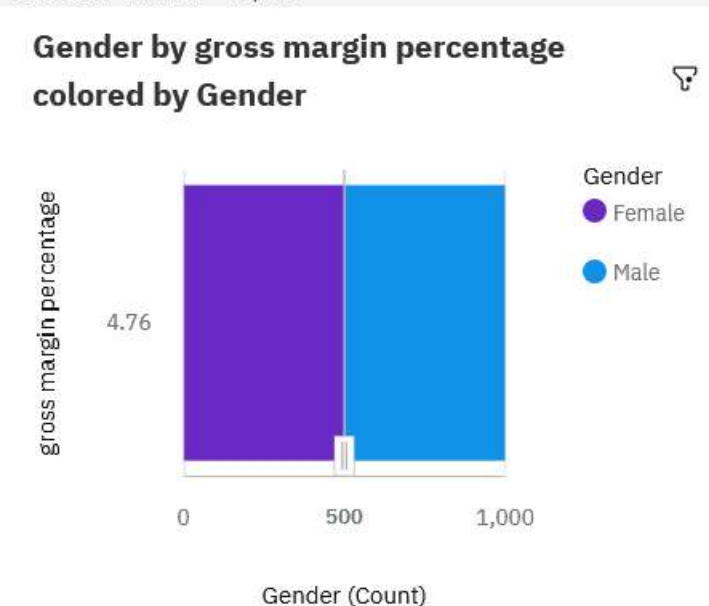
🕒 Time

abc Payment

📄

Chart A Gender - Top 10

Gender by gross margin percentage colored by Gender



Gender

Female

Male

Summary

Chart A : Gender

Chart B : Rating

Combined

Minimum

499

6.82

Maximum

501

7.07

Average

500

-

Average (weighted)

-

6.97

Chart percent of data set

100%

-

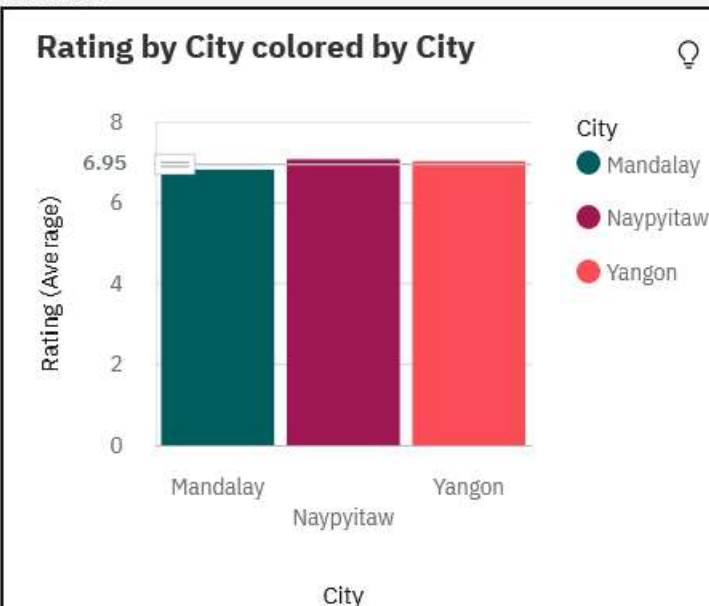
Chart total

1,000

-

Chart B

Rating by City colored by City



City

Mandalay

Naypyitaw

Yangon

Fields

📊 Bars

City

Click or drag data here

# Length\* Required field

Rating

Click or drag data here

Color

City

Click or drag data here

Repeat (column)

Click or drag data here

Repeat (row)



