

Fintech Customer, Account & Loan Performance Analysis

Customer and Account Insights Dashboard

Total Customers

2000

Total Loan Amount

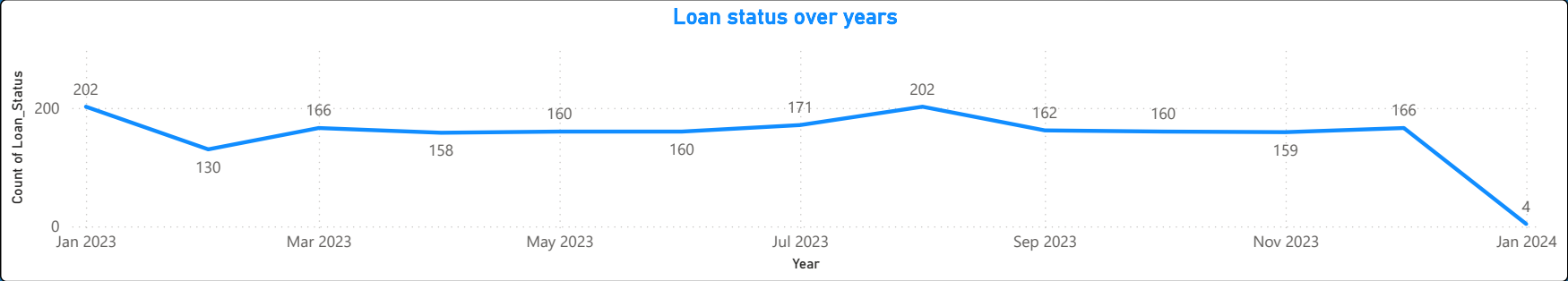
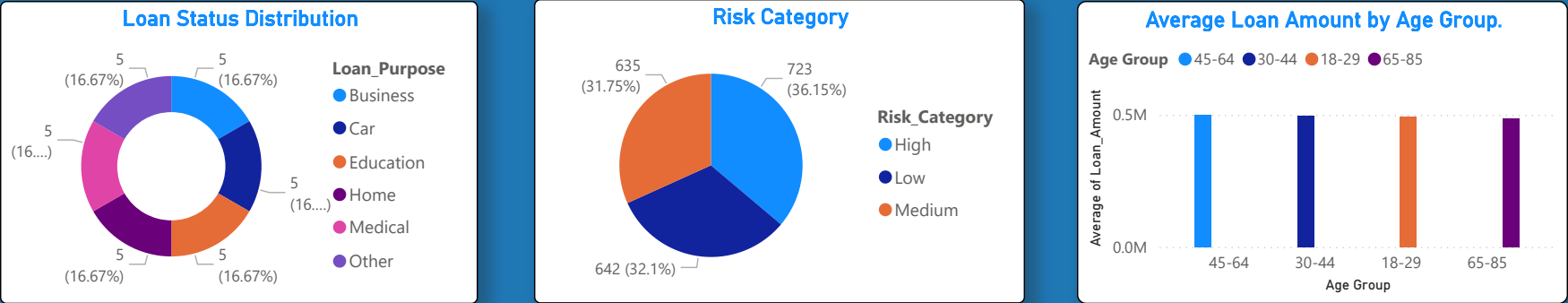
995.09M

Average Risk Score

1014

Marital_Status

All



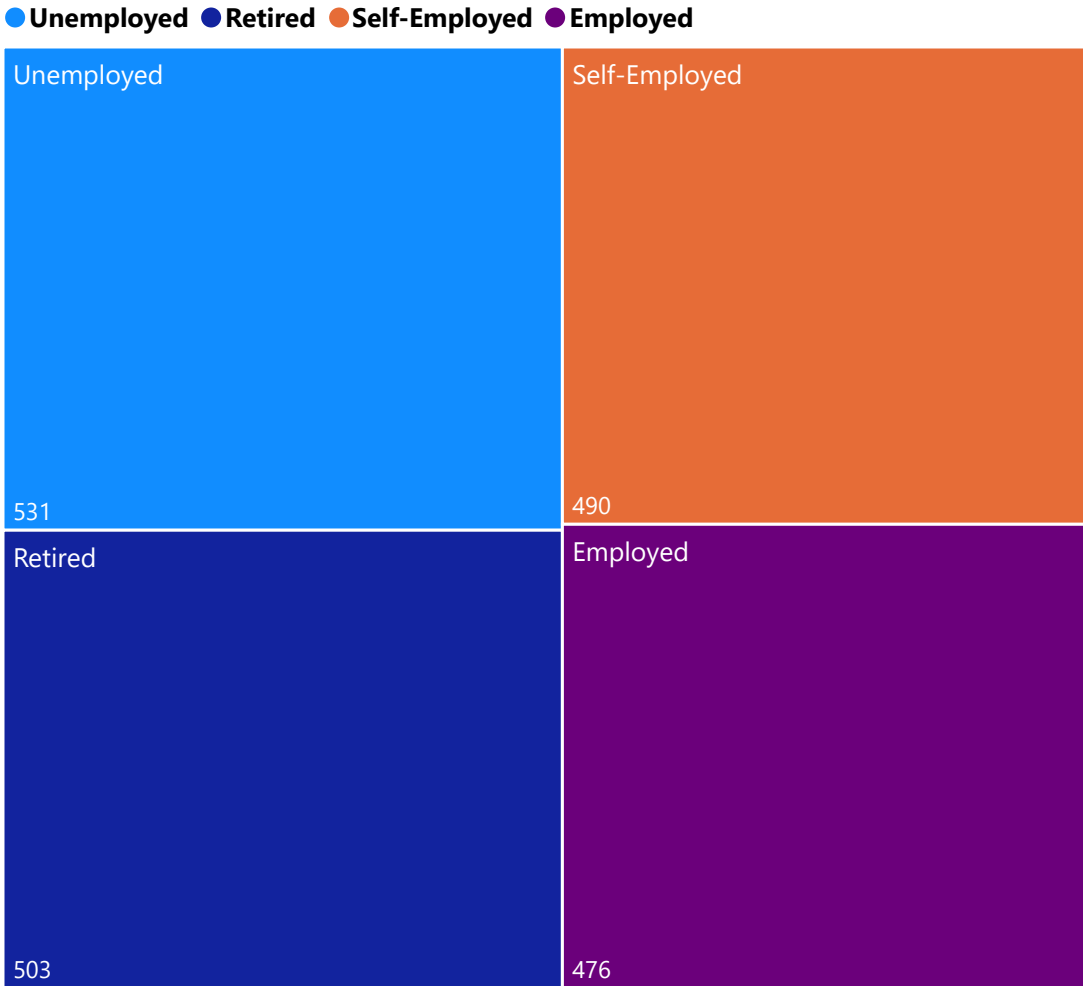
Fintech Customer, Account & Loan Performance Analysis

Customer and Account Insights Dashboard

Customer Risk and Loan Status Overview

Client_ID	Sum of Age	Gender	Sum of Risk_Score	Loan_Status
POST00001	49	Male		Approved
POST00002	35	Other		Approved
POST00003	63	Female		Approved
POST00005	41	Other		Approved
POST00008	43	Male		Approved
POST00010	31	Male		Approved
POST00012	56	Other		Approved
POST00013	60	Female		Approved
POST00018	44	Male		Approved
POST00019	64	Male		Approved
POST00021	58	Other		Approved
POST00023	41	Other		Approved
POST00033	36	Female		Approved
POST00034	35	Male		Rejected
POST00037	23	Male		Rejected
POST00039	27	Female		Rejected
Total	90470		1014	

Customer count by Employment_Status



Fintech Customer, Account & Loan Performance Analysis

Loan Performance Insight

Page 1

Page 2

Page 3

Total Loans

2000

Average Loan Amount

497.55K

Average Risk Score

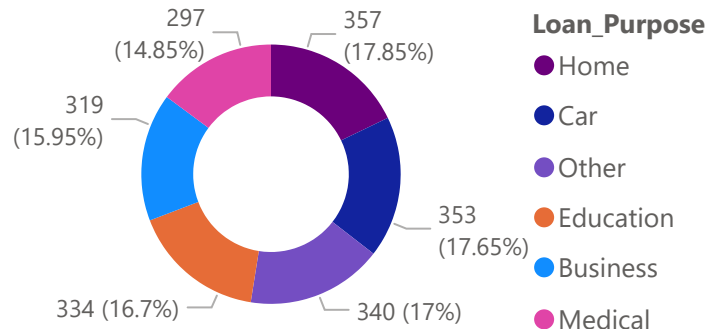
0.51

Marital_Status

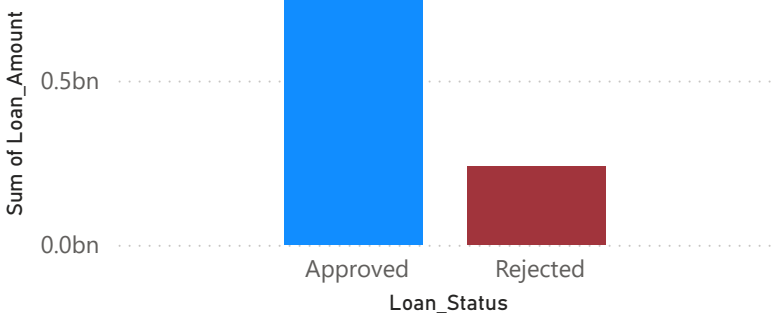
All



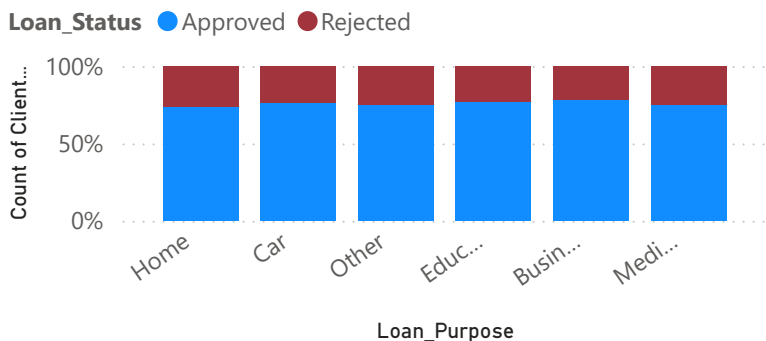
Loan Amount by Purpose



Loan Amount by status



Loan Purpose vs Approval Rate



Loan Approval Trends

