

HIRED

HIRED

Total Hired. The data is filtered on Status, Location, Gender, Hiredate Year, Action (Education Level,Performance Rating), Action (Status,Department) and Action (Location,City,State). The Status filter keeps Terminated. The Location filter keeps Branch. The Gender filter keeps Female and Male. The Hiredate Year filter keeps 2020, 2021, 2022, 2023 and 2024. The Action (Education Level,Performance Rating) filter keeps 16 members. The Action (Status,Department) filter keeps 14 members. The Action (Location,City,State) filter keeps 24 members.

Active

0

TOTAL ACTIVE. The data is filtered on Status, Location, Gender, Hiredate Year, Action (Education Level,Performance Rating), Action (Status,Department) and Action (Location,City,State). The Status filter keeps Terminated. The Location filter keeps Branch. The Gender filter keeps Female and Male. The Hiredate Year filter keeps 2020, 2021, 2022, 2023 and 2024. The Action (Education Level,Performance Rating) filter keeps 16 members. The Action (Status,Department) filter keeps 14 members. The Action (Location,City,State) filter keeps 24 members.

Active

TOTAL ACTIVE. The data is filtered on Status, Location, Gender, Hiredate Year, Action (Education Level,Performance Rating), Action (Status,Department) and Action (Location,City,State). The Status filter keeps Terminated. The Location filter keeps Branch. The Gender filter keeps Female and Male. The Hiredate Year filter keeps 2020, 2021, 2022, 2023 and 2024. The Action (Education Level,Performance Rating) filter keeps 16 members. The Action (Status,Department) filter keeps 14 members. The Action (Location,City,State) filter keeps 24 members.


Terminated

111

Terminated


Total Terminated. The data is filtered on Status, Location, Gender, Hiredate Year, Action (Education Level,Performance Rating), Action (Status,Department) and Action (Location,City,State). The Status filter keeps Terminated. The Location filter keeps Branch. The Gender filter keeps Female and Male. The Hiredate Year filter keeps 2020, 2021, 2022, 2023 and 2024. The Action (Education Level,Performance Rating) filter keeps 16 members. The Action (Status,Department) filter keeps 14 members. The Action (Location,City,State) filter keeps 24 members.

Hired by Years



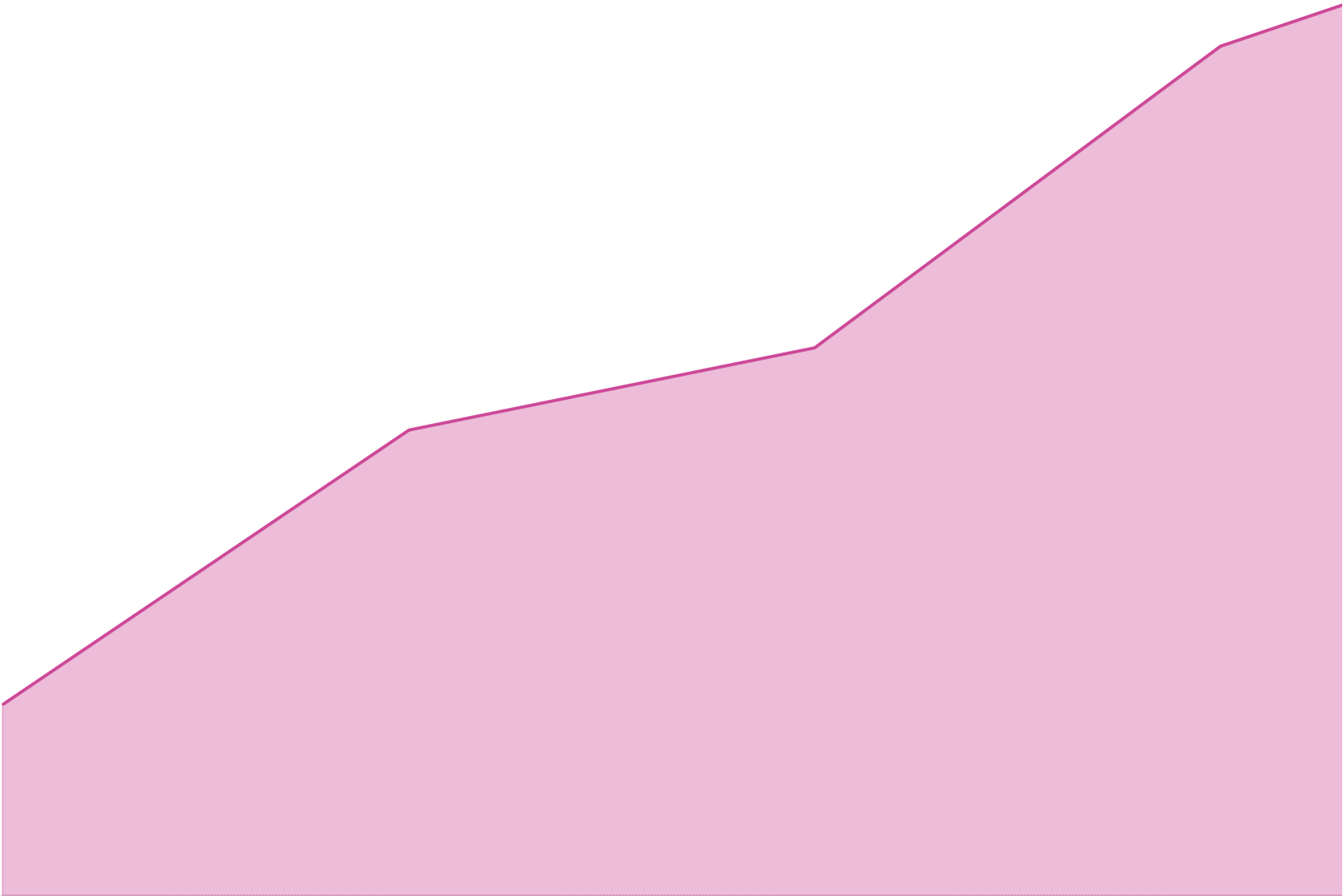
The trends of Total Hired and Total Hired for Hiredate Year. The data is filtered on Status, Location, Gender, Action (Education Level,Performance Rating), Action (Status,Department) and Action (Location,City,State). The Status filter keeps Terminated. The Location filter keeps Branch. The Gender filter keeps Female and Male. The Action (Education Level,Performance Rating) filter keeps 16 members. The Action (Status,Department) filter keeps 14 members. The Action (Location,City,State) filter keeps 24 members. The view is filtered on Hiredate Year, which keeps 2020, 2021, 2022, 2023 and 2024.

Hired by Years



The trends of Total Hired and Total Hired for Hiredate Year. The data is filtered on Status, Location, Gender, Action (Education Level,Performance Rating), Action (Status,Department) and Action (Location,City,State). The Status filter keeps Terminated. The Location filter keeps Branch. The Gender filter keeps Female and Male. The Action (Education Level,Performance Rating) filter keeps 16 members. The Action (Status,Department) filter keeps 14 members. The Action (Location,City,State) filter keeps 24 members. The view is filtered on Hiredate Year, which keeps 2020, 2021, 2022, 2023 and 2024.

Terminated by Years



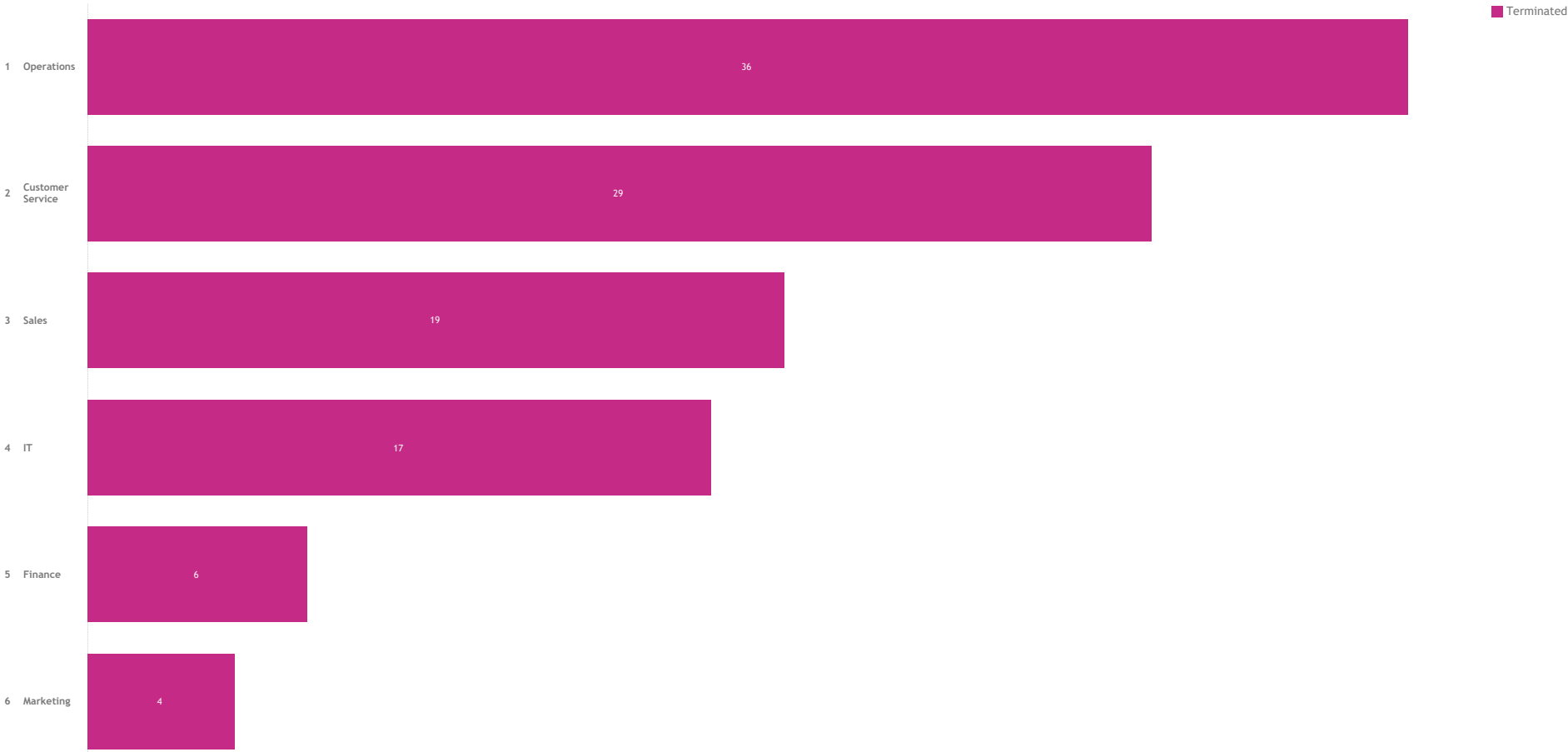
The trends of Total Terminated and Total Terminated for Termdate Year. The data is filtered on Status, Location, Gender, Hiredate Year, Action (Education Level,Performance Rating), Action (Status,Department) and Action (Location,City,State). The Status filter keeps Terminated. The Location filter keeps Branch. The Gender filter keeps Female and Male. The Hiredate Year filter keeps 2020, 2021, 2022, 2023 and 2024. The Action (Education Level,Performance Rating) filter keeps 16 members. The Action (Status,Department) filter keeps 14 members. The Action (Location,City,State) filter keeps 24 members.

Terminated by Years



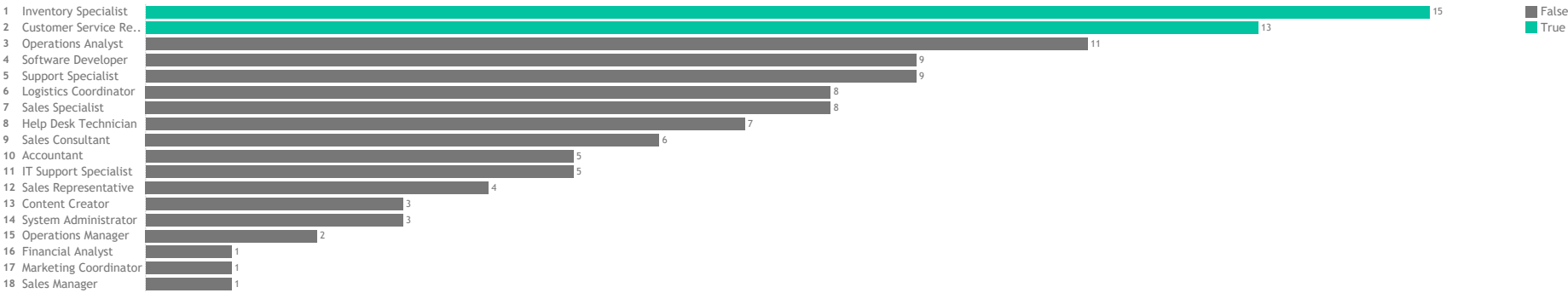
The trends of Total Terminated and Total Terminated for Termdate Year. The data is filtered on Status, Location, Gender, Hiredate Year, Action (Education Level,Performance Rating), Action (Status,Department) and Action (Location,City,State). The Status filter keeps Terminated. The Location filter keeps Branch. The Gender filter keeps Female and Male. The Hiredate Year filter keeps 2020, 2021, 2022, 2023 and 2024. The Action (Education Level,Performance Rating) filter keeps 16 members. The Action (Status,Department) filter keeps 14 members. The Action (Location,City,State) filter keeps 24 members.

Departments




Total Hired for each INDEX() broken down by Department. Color shows details about Status. The marks are labeled by Total Hired. The data is filtered on Location, Gender, Hiredate Year, Action (Education Level,Performance Rating) and Action (Location,City,State). The Location filter keeps Branch. The Gender filter keeps Female and Male. The Hiredate Year filter keeps 2020, 2021, 2022, 2023 and 2024. The Action (Education Level,Performance Rating) filter keeps 16 members. The Action (Location,City,State) filter keeps 24 members. The view is filtered on Status, which keeps Terminated.

Job Titles



Total Hired for each INDEX() broken down by Job Title. Color shows details about Rank Top 2. The marks are labeled by Total Hired. The data is filtered on Tooltip (Status,Department), Status, Location, Gender and Hiredate Year. The Tooltip (Status,Department) filter keeps 14 members. The Status filter keeps Terminated. The Location filter keeps Branch. The Gender filter keeps Female and Male. The Hiredate Year filter keeps 2020, 2021, 2022, 2023 and 2024.

States



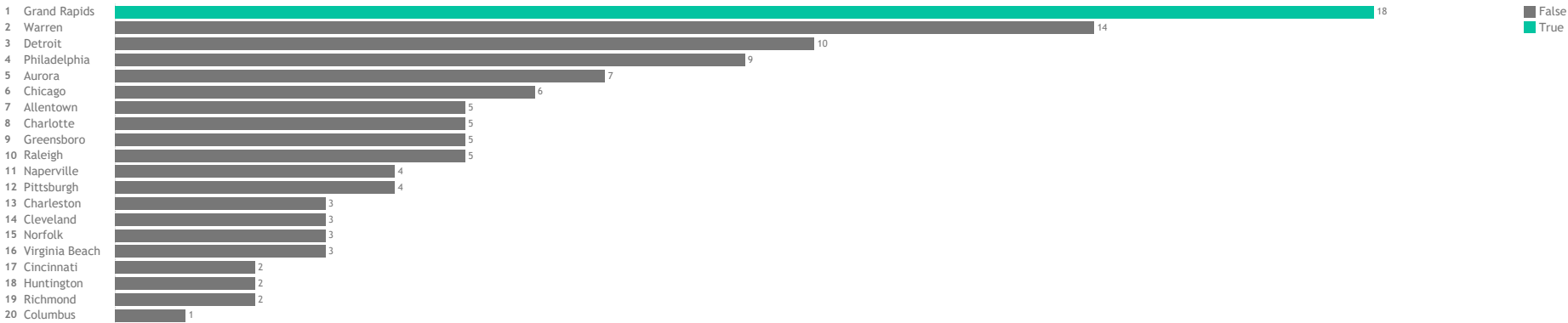
Total Hired for each INDEX() broken down by State. Color shows details about Rank Top 2. The marks are labeled by Total Hired. The data is filtered on Tooltip (Status,Department), Tooltip (Location), Status, Location, Gender and Hiredate Year. The Tooltip (Status,Department) filter keeps 14 members. The Tooltip (Location) filter keeps 2 members. The Status filter keeps Terminated. The Location filter keeps Branch. The Gender filter keeps Female and Male. The Hiredate Year filter keeps 2020, 2021, 2022, 2023 and 2024.

Age



Total Hired for each AGE. Color shows details about Rank Top 2. The marks are labeled by Total Hired. The data is filtered on Tooltip (Status,Department), Tooltip (Location), Tooltip (AGE Group), Status, Location, Gender and Hiredate Year. The Tooltip (Status,Department) filter keeps 14 members. The Tooltip (Location) filter keeps 2 members. The Tooltip (AGE Group) filter keeps 5 members. The Status filter keeps Terminated. The Location filter keeps Branch. The Gender filter keeps Female and Male. The Hiredate Year filter keeps 2020, 2021, 2022, 2023 and 2024.

Cities



Total Hired for each INDEX() broken down by City. Color shows details about Rank Top 1. The marks are labeled by Total Hired. The data is filtered on Tooltip (Status,Department), Tooltip (Location), Tooltip (State), Status, Location, Gender and Hiredate Year. The Tooltip (Status,Department) filter keeps 14 members. The Tooltip (Location) filter keeps 2 members. The Tooltip (State) filter keeps 8 members. The Status filter keeps Terminated. The Location filter keeps Branch. The Gender filter keeps Female and Male. The Hiredate Year filter keeps 2020, 2021, 2022, 2023 and 2024.

Location



Total Hired for each % Total Hired broken down by Location. Color shows details about Location. The data is filtered on Status, Gender, Hiredate Year, Action (Education Level,Performance Rating), Action (Status,Department) and Action (Location,City,State). The Status filter keeps Terminated. The Gender filter keeps Female and Male. The Hiredate Year filter keeps 2020, 2021, 2022, 2023 and 2024. The Action (Education Level,Performance Rating) filter keeps 16 members. The Action (Status,Department) filter keeps 14 members. The Action (Location,City,State) filter keeps 24 members. The view is filtered on Location, which keeps Branch.

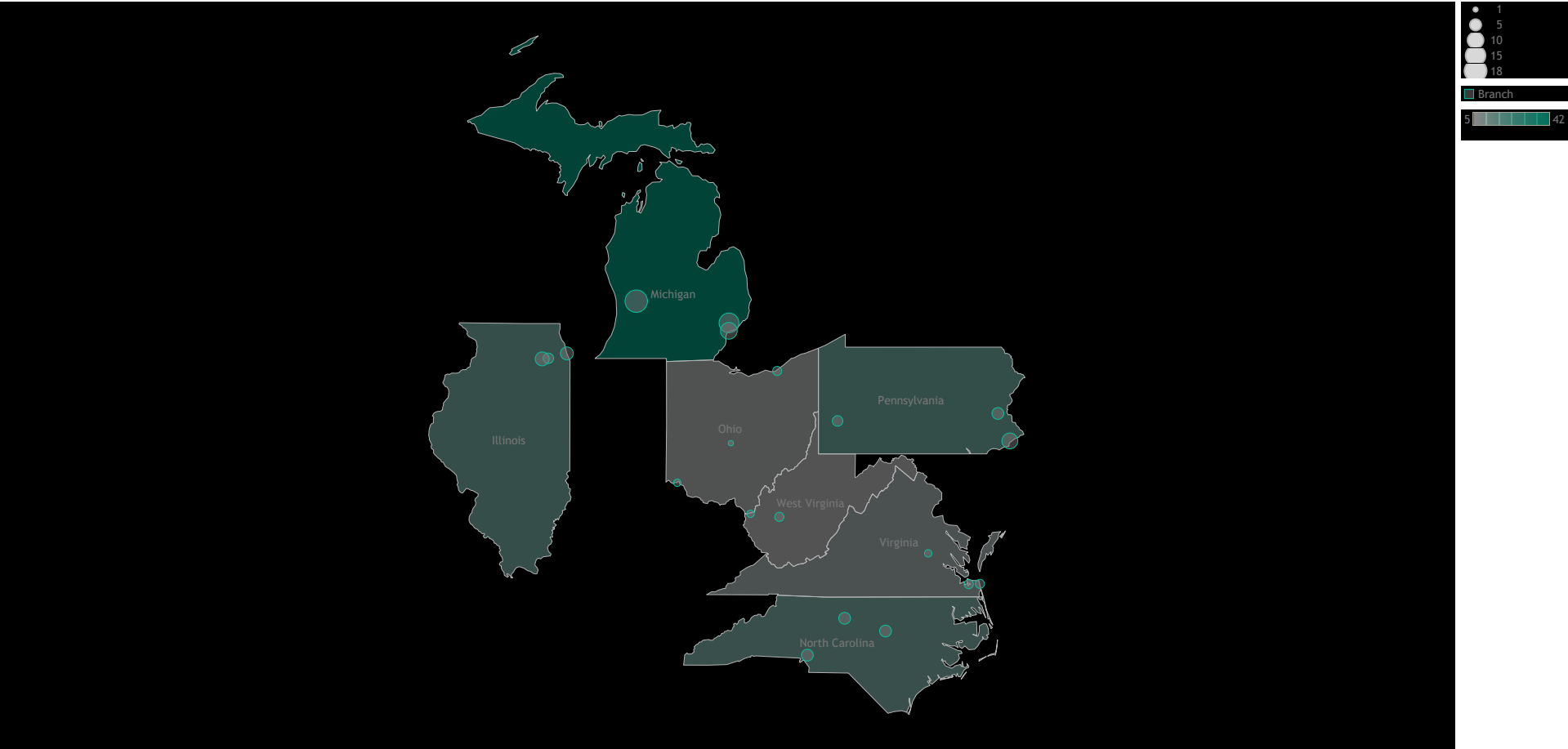
Location

Branch

■ Branch

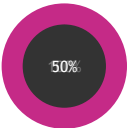
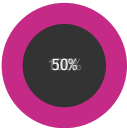
Total Hired for each % Total Hired broken down by Location. Color shows details about Location. The data is filtered on Status, Gender, Hiredate Year, Action (Education Level,Performance Rating), Action (Status,Department) and Action (Location,City,State). The Status filter keeps Terminated. The Gender filter keeps Female and Male. The Hiredate Year filter keeps 2020, 2021, 2022, 2023 and 2024. The Action (Education Level,Performance Rating) filter keeps 16 members. The Action (Status,Department) filter keeps 14 members. The Action (Location,City,State) filter keeps 24 members. The view is filtered on Location, which keeps Branch.

MAP STATE



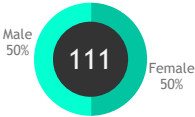
Map based on Longitude (generated) and Latitude (generated). For marks layer State: Color shows Total Hired. The marks are labeled by State. Details are shown for State. For marks layer City: Color shows details about Location. Size shows Total Hired. Details are shown for City and State. The data is filtered on Status, Gender, Hiredate Year, Action (Education Level,Performance Rating) and Action (Status,Department). The Status filter keeps Terminated. The Gender filter keeps Female and Male. The Hiredate Year filter keeps 2020, 2021, 2022, 2023 and 2024. The Action (Education Level,Performance Rating) filter keeps 16 members. The Action (Status,Department) filter keeps 14 members. The view is filtered on Location, which keeps Branch.

Gender



Gender (2)

Female
Male



AVG(0) and AVG(0). For pane AVG(0): The marks are labeled by Total Hired. For pane AVG(0) (2): Color shows details about Gender. The marks are labeled by Gender and % Total Hired. The data is filtered on Status, Location and Hiredate Year. The Status filter keeps Terminated. The Location filter keeps Branch. The Hiredate Year filter keeps 2020, 2021, 2022, 2023 and 2024. The view is filtered on Gender, which keeps Female and Male.

Gender (3)

00-10404729	○
00-10466177	○
00-10697290	○
00-15006085	○
00-15957459	○
00-16150444	○
00-17195581	○
00-18181595	○
00-18359252	○
00-20453825	○
00-20796722	○
00-20988446	○
00-22120246	○
00-23009833	○
00-24490391	○
00-26185823	○
00-26674831	○
00-28176954	○
00-28314232	○
00-28892086	○
00-29804386	○
00-30767532	○
00-31127198	○
00-31810617	○
00-32329103	○
00-33381086	○
00-34744872	○
00-36592965	○
00-36786211	○
00-37040091	○
00-38195995	○
00-38427073	○
00-38595818	○
00-40540334	○
00-41523529	○
00-42117961	○
00-42394260	○
00-42981324	○
00-43214247	○
00-43308414	○
00-43316996	○
00-45652586	○
00-45772648	○
00-47221734	○
00-47393469	○
00-47983442	○
00-48451741	○
00-49117508	○
00-49608344	○
00-49666982	○
00-50162553	○
00-51098277	○
00-53038948	○
00-53433080	○
00-54318698	○
00-54448673	○
00-56135950	○
00-56488123	○
00-57060874	○
00-57201978	○
00-57459130	○
00-58082464	○
00-58438711	○
00-59044830	○
00-59070856	○
00-59239353	○


AVG(1.0) for each Employee ID. The marks are labeled by Gender and Education Level. The data is filtered on Status, Location and Hiredate Year. The Status filter keeps Terminated. The Location filter keeps Branch. The Hiredate Year filter keeps 2020, 2021, 2022, 2023 and 2024. The view is filtered on Gender, which keeps Female and Male.

Gender (3)

00-61343880	○
00-61367949	○
00-61536717	○
00-62741214	○
00-66267415	○
00-66791272	○
00-67403166	○
00-67594492	○
00-67790557	○
00-68186525	○
00-68475513	○
00-69239219	○
00-70855700	○
00-71028216	○
00-71453007	○
00-72312933	○
00-72415804	○
00-72654864	○
00-73218512	○
00-74245343	○
00-74287863	○
00-77089857	○
00-78299645	○
00-78412668	○
00-80591959	○
00-81691040	○
00-83025444	○
00-83076970	○
00-83599154	○
00-84285882	○
00-85920407	○
00-86644106	○
00-86866717	○
00-87915846	○
00-92370625	○
00-92424037	○
00-92634772	○
00-93185576	○
00-93517915	○
00-94597104	○
00-95525640	○
00-96261621	○
00-98473848	○
00-99399687	○
00-99929175	○


AVG(-1.0) for each Employee ID. The marks are labeled by Gender and Education Level. The data is filtered on Status, Location and Hiredate Year. The Status filter keeps Terminated. The Location filter keeps Branch. The Hiredate Year filter keeps 2020, 2021, 2022, 2023 and 2024. The view is filtered on Gender, which keeps Female and Male.

Age VS Education



Highlight Max (color) and Total Hired (size) broken down by Education Level vs. AGE Group. The data is filtered on Status, Location, Gender, Hiredate Year, Action (Education Level,Performance Rating), Action (Status,Department) and Action (Location,City,State). The Status filter keeps Terminated. The Location filter keeps Branch. The Gender filter keeps Female and Male. The Hiredate Year filter keeps 2020, 2021, 2022, 2023 and 2024. The Action (Education Level,Performance Rating) filter keeps 16 members. The Action (Status,Department) filter keeps 14 members. The Action (Location,City,State) filter keeps 24 members.

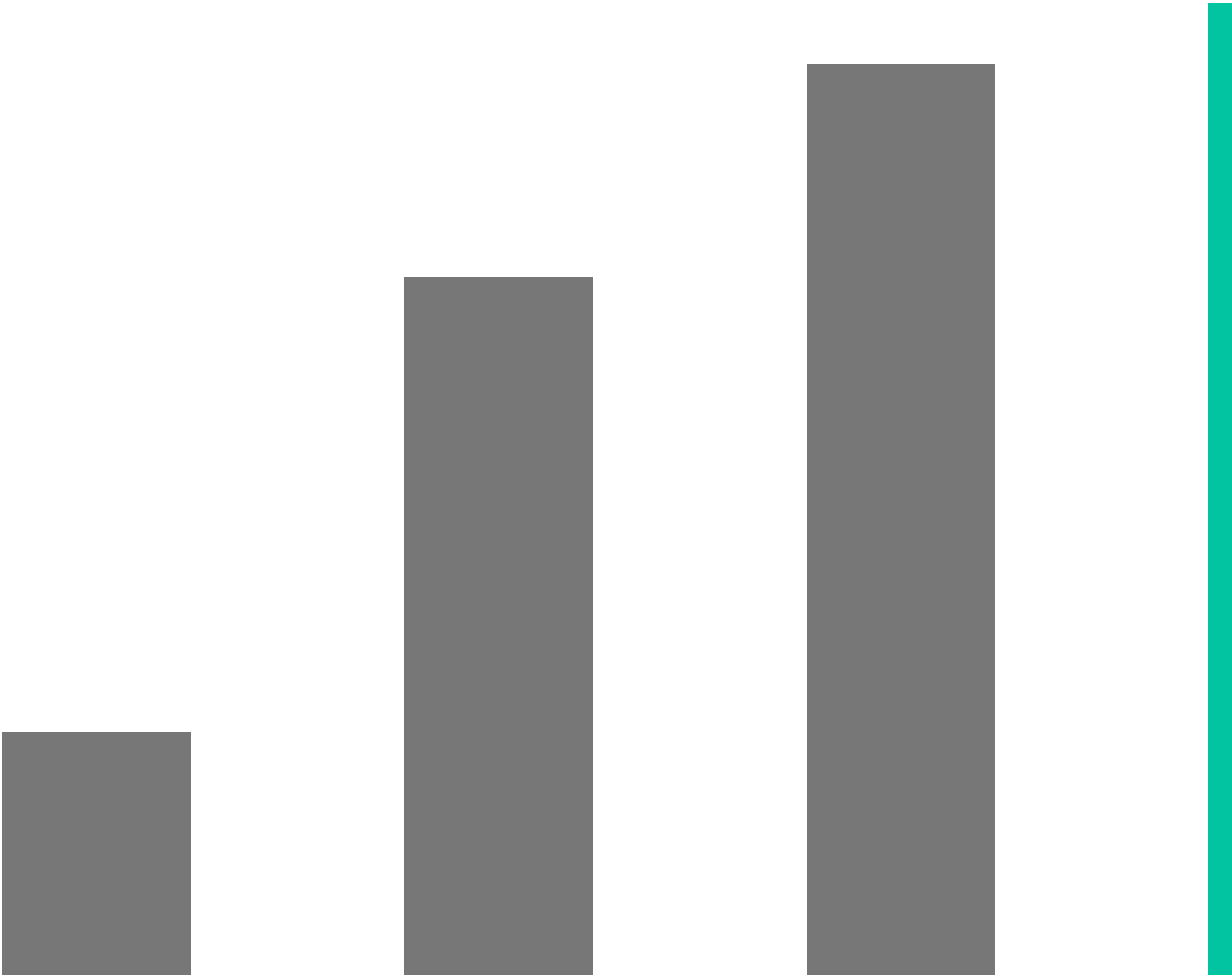
Age VS Education



Highlight Max (color) and Total Hired (size) broken down by Education Level vs. AGE Group. The data is filtered on Status, Location, Gender, Hiredate Year, Action (Education Level,Performance Rating), Action (Status,Department) and Action (Location,City,State). The Status filter keeps Terminated. The Location filter keeps Branch. The Gender filter keeps Female and Male. The Hiredate Year filter keeps 2020, 2021, 2022, 2023 and 2024. The Action (Education Level,Performance Rating) filter keeps 16 members. The Action (Status,Department) filter keeps 14 members. The Action (Location,City,State) filter keeps 24 members.

Age Group

False
True



Total Hired for each AGE Group. Color shows details about Highlight Max. The data is filtered on Status, Location, Gender, Hiredate Year, Action (Education Level,Performance Rating), Action (Status,Department) and Action (Location,City,State). The Status filter keeps Terminated. The Location filter keeps Branch. The Gender filter keeps Female and Male. The Hiredate Year filter keeps 2020, 2021, 2022, 2023 and 2024. The Action (Education Level,Performance Rating) filter keeps 16 members. The Action (Status,Department) filter keeps 14 members. The Action (Location,City,State) filter keeps 24 members.

Age Group


False
True



Total Hired for each AGE Group. Color shows details about Highlight Max. The data is filtered on Status, Location, Gender, Hiredate Year, Action (Education Level,Performance Rating), Action (Status,Department) and Action (Location,City,State). The Status filter keeps Terminated. The Location filter keeps Branch. The Gender filter keeps Female and Male. The Hiredate Year filter keeps 2020, 2021, 2022, 2023 and 2024. The Action (Education Level,Performance Rating) filter keeps 16 members. The Action (Status,Department) filter keeps 14 members. The Action (Location,City,State) filter keeps 24 members.

Education Level

False
True



Total Hired for each Education Level. Color shows details about Highlight Max. The data is filtered on Status, Location, Gender, Hiredate Year, Action (Education Level,Performance Rating), Action (Status,Department) and Action (Location,City,State). The Status filter keeps Terminated. The Location filter keeps Branch. The Gender filter keeps Female and Male. The Hiredate Year filter keeps 2020, 2021, 2022, 2023 and 2024. The Action (Education Level,Performance Rating) filter keeps 16 members. The Action (Status,Department) filter keeps 14 members. The Action (Location,City,State) filter keeps 24 members.


Education Level

False
True




Total Hired for each Education Level. Color shows details about Hightlight Max. The data is filtered on Status, Location, Gender, Hiredate Year, Action (Education Level,Performance Rating), Action (Status,Department) and Action (Location,City,State). The Status filter keeps Terminated. The Location filter keeps Branch. The Gender filter keeps Female and Male. The Hiredate Year filter keeps 2020, 2021, 2022, 2023 and 2024. The Action (Education Level,Performance Rating) filter keeps 16 members. The Action (Status,Department) filter keeps 14 members. The Action (Location,City,State) filter keeps 24 members.

Education VS Performance




% Total Hired broken down by Education Level vs. Performance Rating. Color shows details about % Highlight Max. Size shows % Total Hired. The marks are labeled by % Total Hired. The data is filtered on Status, Location, Gender, Hiredate Year, Action (Status,Department) and Action (Location,City,State). The Status filter keeps Terminated. The Location filter keeps Branch. The Gender filter keeps Female and Male. The Hiredate Year filter keeps 2020, 2021, 2022, 2023 and 2024. The Action (Status,Department) filter keeps 14 members. The Action (Location,City,State) filter keeps 24 members.

Education VS Performance



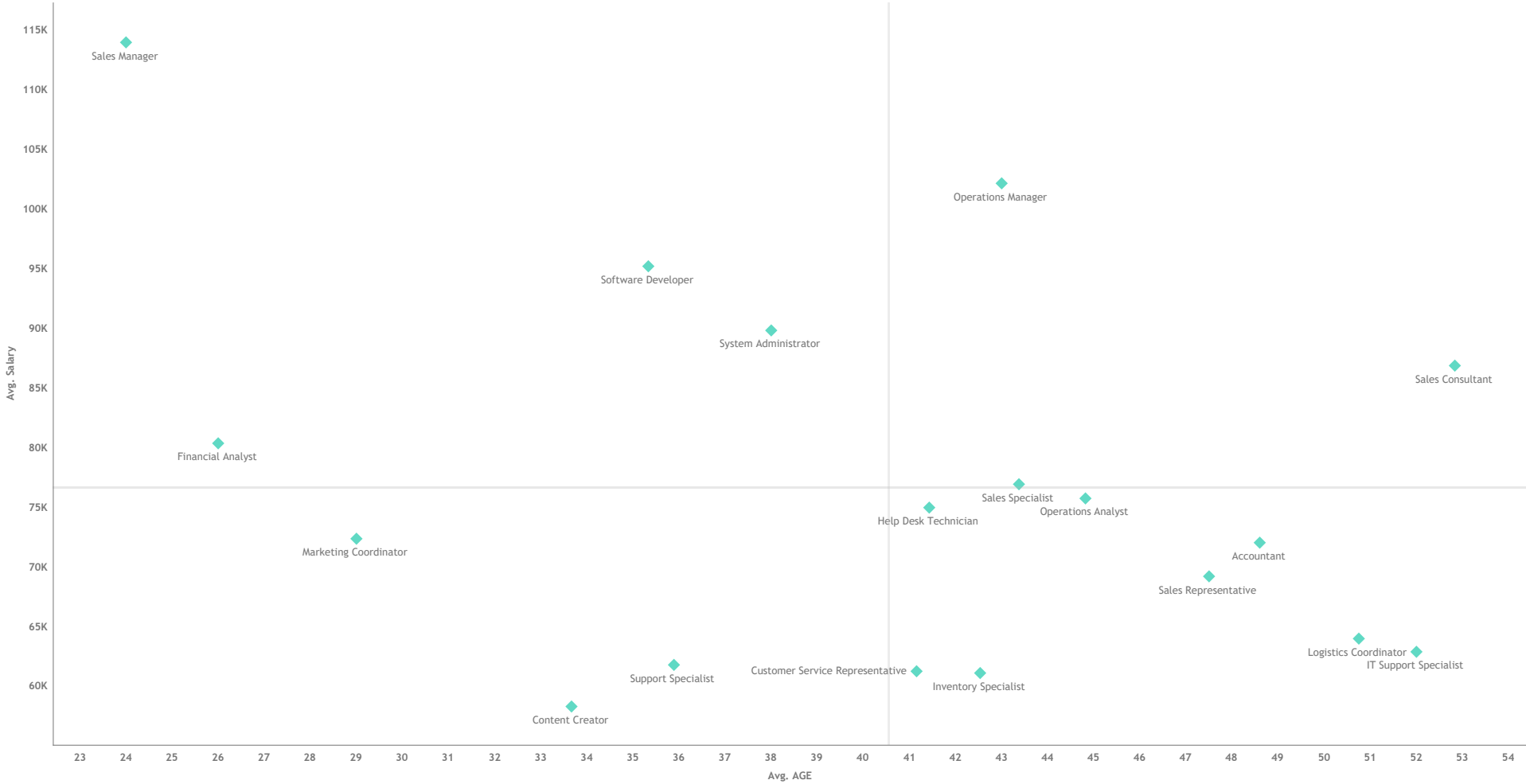
% Total Hired broken down by Education Level vs. Performance Rating. Color shows details about % Highlight Max. Size shows % Total Hired. The marks are labeled by % Total Hired. The data is filtered on Status, Location, Gender, Hiredate Year, Action (Status,Department) and Action (Location,City,State). The Status filter keeps Terminated. The Location filter keeps Branch. The Gender filter keeps Female and Male. The Hiredate Year filter keeps 2020, 2021, 2022, 2023 and 2024. The Action (Status,Department) filter keeps 14 members. The Action (Location,City,State) filter keeps 24 members.

Education VS Gender Level



The trends of average of Salary and average of Salary for Education Level. For pane Average of Salary (2): Color shows details about Gender. Shape shows details about Gender. The marks are labeled by average of Salary. The data is filtered on Status, Location, Hiredate Year and Action (Education Level,Performance Rating). The Status filter keeps Terminated. The Location filter keeps Branch. The Hiredate Year filter keeps 2020, 2021, 2022, 2023 and 2024. The Action (Education Level,Performance Rating) filter keeps 16 members. The view is filtered on Gender, which keeps Female and Male.

Age VS Salary



Average of AGE vs. average of Salary. The marks are labeled by Job Title. Details are shown for Job Title. The data is filtered on Status, Location, Gender, Hiredate Year, Action (Education Level,Performance Rating), Action (Status,Department) and Action (Location,City,State). The Status filter keeps Terminated. The Location filter keeps Branch. The Gender filter keeps Female and Male. The Hiredate Year filter keeps 2020, 2021, 2022, 2023 and 2024. The Action (Education Level,Performance Rating) filter keeps 16 members. The Action (Status,Department) filter keeps 14 members. The Action (Location,City,State) filter keeps 24 members.



Human Resources Dashboard | Overview

Gender All Status Terminated Location Branch Hiredate Multiple values Filter ☐

Overview [Click to Filter](#)

Hired
Terminated

Active Employees

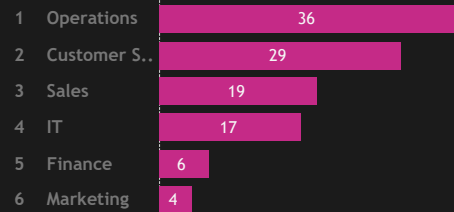
0

Hired
111

Terminated
111



Departments



Location



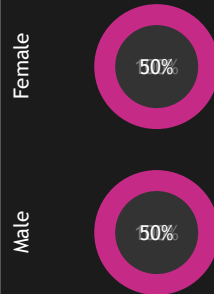
Branch



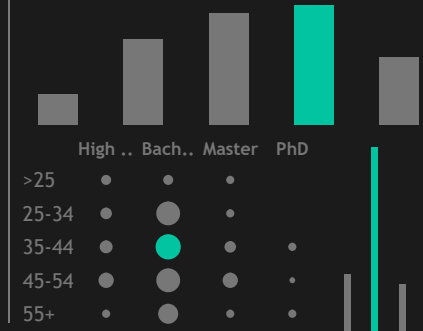
100%

Demographics [Click to filter](#)

Gender



Education & Age

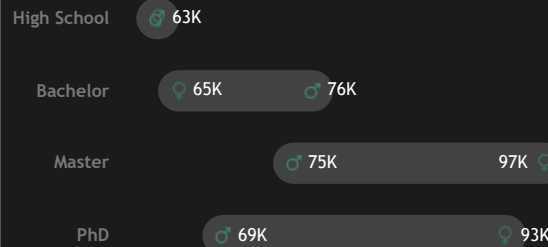


Education & Performance

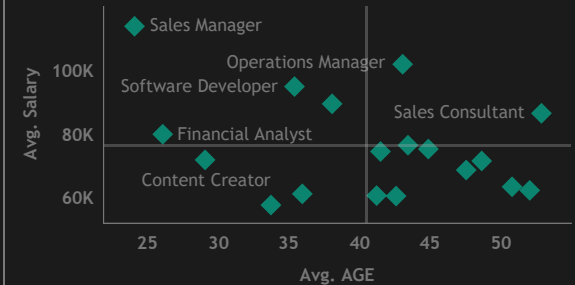


Income [Click to Filter](#)

Education & Gender



Age Vs Salary





--Info--



Download



Human Resources Dashboard | Details

Filter

Employee ID	Demographics	Geographics	Salary	Status	Length of Employment
Employee ID	Full Name All	Location Branch	Salary To Null	Status Terminated	Length of Hire To Null
	Gender All	State All		Year of Hiredate Multiple values	
	AGE Group All	City All			
	Education Level All				

Employee ID
00-42394260

00-42981324	♂ Amy Huang 24 Bachelor	Software Developer IT	● Grand Rapids Michigan	+\$93,626	● Terminated 6/2/2020 - 11/29/2020	0 Years
00-43214247	♀ John Aguirre 48 High School	Inventory Specialist Operations	● Greensboro North Carolina	+\$58,453	● Terminated 6/7/2022 - 3/26/2024	2 Years
00-43308414	♂ Christopher Hahn 37 High School	Customer Service Representa Customer Service	● Warren Michigan	+\$66,529	● Terminated 6/21/2020 - 3/21/2023	3 Years
00-43316996	♂ Katie Stephenson 43 Bachelor	Support Specialist Customer Service	● Virginia Beach Virginia	+\$69,977	● Terminated 1/7/2022 - 7/6/2022	0 Years
00-45652586	♀ Cheryl Gray 64 Bachelor	Inventory Specialist Operations	● Warren Michigan	+\$65,121	● Terminated 1/12/2023 - 7/11/2023	0 Years
00-45772648	♂ Shannon Bailey 47 Bachelor	Logistics Coordinator Operations	● Raleigh North Carolina	+\$73,237	● Terminated 11/13/2020 - 5/12/2021	1 Years
00-47221734	♂ Joshua Madden	Inventory Specialist	● Charlotte	+\$64,605	● Terminated	0 Years

Human Resources Dashboard | Overview

Overview

Active Employees

0

Hired

111

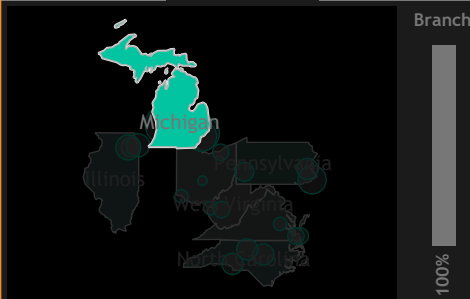
Terminated

111

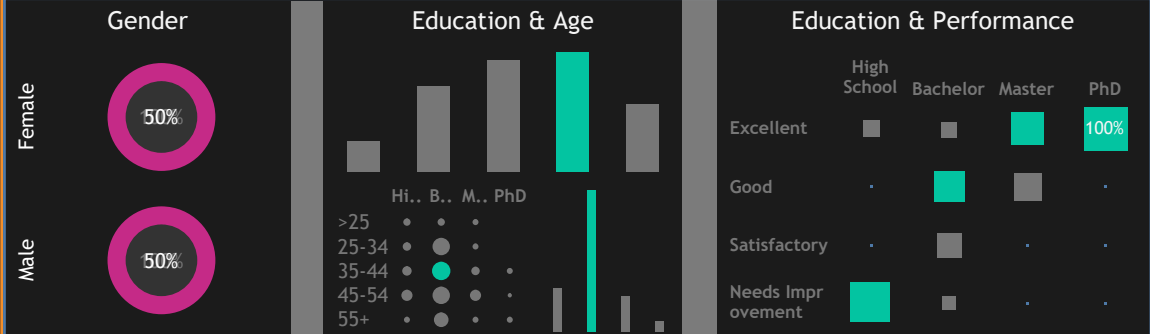
Departments

1	Operations	36
2	Customer S..	29
3	Sales	19
4	IT	17
5	Finance	6
6	Marketing	4

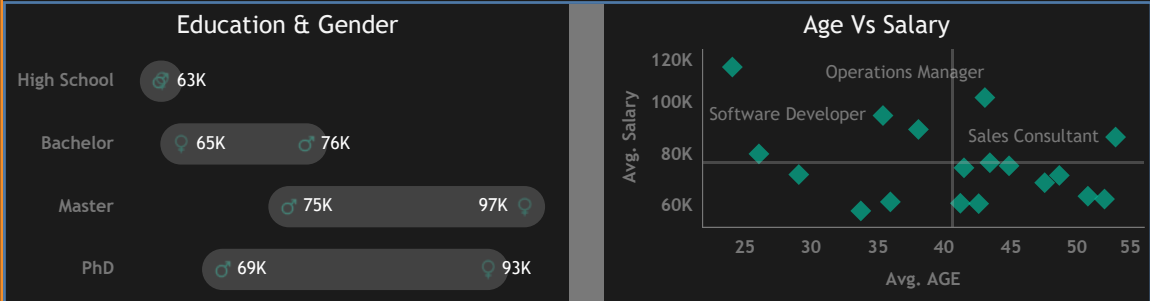
Location



Demographics



Income



Human Resources Dashboard | Overview

Overview

Active Employees

0

Hired

111



Terminated

111



Demographics



































































Income

details

Employee ID							♀ Female ♂ Male
00-10404729	John Grimes 44 Bachelor	Help Desk Technician Customer Service	Virginia Beach Virginia	• 558,407	Terminated 3/4/2022 - 8/31/2022	0 Years	
00-10466177	Joseph Diaz 34 Bachelor	Accountant Finance	Warren Michigan	• 553,179	Terminated 6/6/2022 - 12/3/2022	0 Years	
00-10697290	Christina Robinson 46 Bachelor	Customer Service Representative Customer Service	Pittsburgh Pennsylvania	• 555,801	Terminated 2/21/2024 - 8/19/2024	0 Years	
00-15006085	Michael Armstrong 46 Master	Operations Analyst Operations	Warren Michigan	• 567,293	Terminated 6/30/2024 - 12/27/2024	0 Years	
00-15957459	Jacques Flores 49 High School	Help Desk Technician Customer Service	Raleigh North Carolina	• 582,922	Terminated 12/1/2022 - 5/30/2023	1 Years	
00-16150444	Christopher 38 Bachelor	IT Support Specialist IT	Grand Rapids Michigan	• 560,136	Terminated 8/29/2022 - 2/25/2023	1 Years	
00-17195581	George Johnson 36 Bachelor	Sales Representative Sales	Springfield Illinois	• 574,548	Terminated 7/2/2023 - 8/26/2024	1 Years	
00-18181595	Kevin Brown 64 Bachelor	Sales Representative Sales	Detroit Michigan	• 579,328	Terminated 11/17/2020 - 5/16/2021	1 Years	
00-18359252	Kenneth Moody 35 Bachelor	Support Specialist Customer Service	Warren Michigan	• 561,190	Terminated 1/23/2022 - 7/22/2022	0 Years	
00-20453825	Wane Kelly 26 Bachelor	Financial Analyst Finance	Aurora Illinois	• 580,435	Terminated 9/8/2020 - 3/7/2021	1 Years	
00-20796722	Christopher Cortez 43 Bachelor	Software Developer IT	Detroit Michigan	• 5102,129	Terminated 7/8/2020 - 9/18/2021	1 Years	
00-20988446	Kenneth Jones 39 Bachelor	Support Specialist Customer Service	Grand Rapids Michigan	• 559,488	Terminated 1/24/2020 - 7/22/2020	0 Years	
00-22120246	Anthony Keller 48 Master	Operations Analyst Operations	Charleston West Virginia	• 567,285	Terminated 12/3/2023 - 5/31/2024	1 Years	
00-23009833	John Kim 45 PhD	Sales Specialist Sales	Allentown Pennsylvania	• 593,238	Terminated 7/21/2022 - 1/17/2023	1 Years	
00-24490391	Christopher 22 Bachelor	Software Developer IT	Pittsburgh Pennsylvania	• 5105,074	Terminated 4/7/2020 - 10/4/2020	0 Years	
00-26185823	Anthony Jones 39 Master	Sales Specialist Sales	Warren Michigan	• 568,928	Terminated 5/14/2024 - 11/10/2024	0 Years	
00-26674831	Robert Wright 50 Bachelor	Inventory Specialist Operations	Pittsburgh Pennsylvania	• 562,465	Terminated 4/15/2024 - 10/12/2024	0 Years	
00-28176954	Kyle Johnson 34 Bachelor	Inventory Specialist Operations	Cleveland Ohio	• 556,679	Terminated 6/2/2022 - 5/19/2024	2 Years	
00-28314232	John Bridges 51 Bachelor	Operations Analyst Operations	Pittsburgh Pennsylvania	• 571,839	Terminated 6/1/2024 - 11/28/2024	0 Years	
00-28892086	Cristin Adams 55 High School	Help Desk Technician Customer Service	Philadelphia Pennsylvania	• 575,839	Terminated 1/1/2022 - 6/30/2022	0 Years	
00-29804386	Monique Wallace 53 Bachelor	Accountant Finance	Naperville Illinois	• 570,513	Terminated 9/27/2023 - 3/25/2024	1 Years	
00-30767532	Alyssa McIntyre 37 Bachelor	Accountant Finance	Detroit Michigan	• 584,689	Terminated 11/19/2022 - 5/18/2023	1 Years	
00-31127198	Kevin Belmont 65 High School	Customer Service Representative Customer Service	Chicago Illinois	• 563,466	Terminated 9/4/2022 - 6/4/2024	2 Years	
00-31810617	John Grimes 27 Bachelor	Marketing Coordinator Marketing	Virginia Beach Virginia	• 565,358	Terminated 4/26/2024 - 10/23/2024	0 Years	
00-32329103	Anthony Jones 44 High School	Help Desk Technician Customer Service	Washington West Virginia	• 567,455	Terminated 3/10/2022 - 9/6/2022	0 Years	
00-33381086	Courtney Brooks 36 Bachelor	Inventory Specialist Operations	Grand Rapids Michigan	• 559,751	Terminated 1/30/2022 - 9/6/2024	2 Years	
00-34744872	Barbara Odonnell 29 Bachelor	Marketing Coordinator Marketing	Chicago Illinois	• 572,436	Terminated 5/25/2024 - 11/21/2024	0 Years	

AVG(-1.0), AVG(-1.0), AVG(-1.0), AVG(-1.0), AVG(-1.0) and sum of Length of Hire for each Employee ID. Details are shown for AGE Group. For pane AVG(-1.0): Color shows details about Gender. Shape shows details about Gender. The marks are labeled by Full Name, sum of AGE and Education Level. For pane AVG(-1.0) (2): The marks are labeled by Job Title and Department. For pane AVG(-1.0) (3): Color shows details about Location. The marks are labeled by State and City. For pane AVG(-1.0) (4): The marks are labeled by sum of Salary. For pane AVG(-1.0) (5): Color shows details about Status. The marks are labeled by Status, Hiredate and Termdate. For pane Sum of Length of Hire: Color shows details about Status. The marks are labeled by sum of Length of Hire. The data is filtered on Hiredate Year, which keeps 2020, 2021, 2022, 2023 and 2024. The view is filtered on Location, Status, Gender, Employee ID, Full Name, AGE Group, Education Level, Department, Job Title, State, City, sum of Salary, Termdate and sum of Length of Hire. The Location filter keeps Branch. The Status filter keeps Terminated. The Gender filter keeps Female and Male. The Employee ID filter keeps 8,950 of 8,950 members. The Full Name filter keeps 8,402 of 8,402 members. The AGE Group filter keeps 25-34, 35-44, 45-54, 55+ and >25. The Education Level filter keeps Bachelor, High School, Master and PhD. The Department filter keeps 7 of 7 members. The Job Title filter keeps 28 of 28 members. The State filter keeps 8 of 8 members. The City filter keeps 24 of 24 members. The sum of Salary filter includes everything. The Termdate filter keeps 806 of 806 members. The sum of Length of Hire filter includes everything.

details

Employee ID							
00-36592965	 David Torres 44 Bachelor	Software Developer IT	 Detroit Michigan	• 594,069	 Terminated 3/13/2023 - 9/9/2023	 0 Years	 Female  Male
00-36786211	 Grace Farrell 53 Bachelor	Inventory Specialist Operations	 Detroit Michigan	• 564,186	 Terminated 7/16/2023 - 1/12/2024	 1 Years	 Female  Male
00-37040091	 Ashley Farley 50 Bachelor	Logistics Coordinator Operations	 Warren Michigan	• 567,818	 Terminated 7/19/2023 - 1/15/2024	 1 Years	 Terminated  Branch
00-38195995	 John Mitchell 63 Bachelor	Accountant Finance	 Warren Michigan	• 585,555	 Terminated 6/20/2022 - 12/17/2022	 0 Years	
00-38427073	 House Smith 55 Bachelor	Customer Service Representative Customer Service	 Grand Rapids Michigan	• 566,218	 Terminated 5/5/2024 - 11/1/2024	 0 Years	
00-38595818	 Carrero 58 Bachelor	Operations Analyst Operations	 Raleigh North Carolina	• 558,109	 Terminated 2/3/2021 - 8/2/2021	 0 Years	
00-40540334	 Sales 32 Bachelor	Sales Specialist Sales	 Chicago Illinois	• 559,327	 Terminated 8/22/2022 - 2/18/2023	 1 Years	
00-41523529	 Nicholas Grossman 26 Master	Software Developer IT	 Greensboro North Carolina	• 598,297	 Terminated 4/19/2022 - 10/16/2022	 0 Years	
00-42117961	 Joseph Peterson 34 Bachelor	Sales Representative Sales	 Charleston West Virginia	• 558,242	 Terminated 1/20/2022 - 7/19/2022	 0 Years	
00-42394260	 Amanda Meadows 56 Bachelor	Accountant Finance	 Charlotte North Carolina	• 566,590	 Terminated 8/18/2022 - 2/14/2023	 1 Years	
00-42981324	 Amy Huang 24 Bachelor	Software Developer IT	 Grand Rapids Michigan	• 593,626	 Terminated 6/2/2020 - 11/29/2020	 0 Years	
00-43214247	 John Aguirre 48 High School	Inventory Specialist Operations	 Greensboro North Carolina	• 558,453	 Terminated 6/7/2022 - 3/26/2024	 2 Years	
00-43308414	 Christopher Hahn 37 High School	Customer Service Representative Customer Service	 Warren Michigan	• 566,528	 Terminated 6/21/2020 - 3/21/2023	 3 Years	
00-43316996	 James Starkman 43 Bachelor	Support Specialist Customer Service	 Virginia Beach Virginia	• 569,977	 Terminated 1/7/2022 - 7/6/2022	 0 Years	
00-45652586	 Operations 64 Bachelor	Operations Specialist Operations	 Detroit Michigan	• 565,121	 Terminated 1/12/2023 - 7/11/2023	 0 Years	
00-45772648	 Operations 47 Bachelor	Logistics Coordinator Operations	 Raleigh North Carolina	• 573,257	 Terminated 11/13/2020 - 5/12/2021	 1 Years	
00-47221734	 Joshua Borders 60 Bachelor	Inventory Specialist Operations	 Charlotte North Carolina	• 564,605	 Terminated 1/7/2023 - 7/6/2023	 0 Years	
00-47393469	 Joshua Smith 24 Master	Sales Manager Sales	 Aurora Illinois	• 5114,050	 Terminated 10/27/2023 - 4/24/2024	 1 Years	
00-47983442	 John Wells 45 Master	Sales Consultant Sales	 Charlotte North Carolina	• 592,457	 Terminated 2/14/2024 - 8/12/2024	 0 Years	
00-48451741	 Kevin Patton 27 High School	Inventory Specialist Operations	 Philadelphia Pennsylvania	• 560,551	 Terminated 5/21/2021 - 2/8/2024	 3 Years	
00-49117508	 Thomas Mitchell 35 Bachelor	Support Specialist Customer Service	 Norfolk Virginia	• 564,799	 Terminated 3/11/2022 - 9/7/2022	 0 Years	
00-49608344	 Alex Burns 45 Bachelor	Operations Analyst Operations	 Naperville Illinois	• 570,711	 Terminated 2/2/2020 - 12/10/2021	 1 Years	
00-49666982	 Operations Spencer 50 Bachelor	IT Support Specialist IT	 Richmond Virginia	• 555,994	 Terminated 8/20/2021 - 1/28/2023	 2 Years	
00-50162553	 Nicholas Mitchell 45 Bachelor	Sales Specialist Sales	 Greensboro North Carolina	• 575,269	 Terminated 11/30/2020 - 5/29/2021	 1 Years	
00-51098277	 Susan Burns 56 Bachelor	Sales Representative Sales	 Philadelphia Pennsylvania	• 565,009	 Terminated 12/8/2022 - 6/6/2023	 1 Years	
00-53038948	 Isabelle Weaver 31 Bachelor	Customer Service Representative Customer Service	 Pittsburgh Pennsylvania	• 566,937	 Terminated 1/24/2021 - 7/23/2021	 0 Years	
00-53433080	 James Huber 32 High School	Inventory Specialist Operations	 Philadelphia Pennsylvania	• 563,880	 Terminated 4/16/2024 - 10/13/2024	 0 Years	


AVG(-1.0), AVG(-1.0), AVG(-1.0), AVG(-1.0), AVG(-1.0) and sum of Length of Hire for each Employee ID. Details are shown for AGE Group. For pane AVG(-1.0): Color shows details about Gender. Shape shows details about Gender. The marks are labeled by Full Name, sum of AGE and Education Level. For pane AVG(-1.0) (2): The marks are labeled by Job Title and Department. For pane AVG(-1.0) (3): Color shows details about Location. The marks are labeled by State and City. For pane AVG(-1.0) (4): The marks are labeled by sum of Salary. For pane AVG(-1.0) (5): Color shows details about Status. The marks are labeled by Status, Hiredate and Termdate. For pane Sum of Length of Hire: Color shows details about Status. The marks are labeled by sum of Length of Hire. The data is filtered on Hiredate Year, which keeps 2020, 2021, 2022, 2023 and 2024. The view is filtered on Location; Status, Gender, Employee ID, Full Name, AGE Group, Education Level, Department, Job Title, State, City, sum of Salary, Termdate and sum of Length of Hire. The Location filter keeps Branch. The Status filter keeps Terminated. The Gender filter keeps Female and Male. The Employee ID filter keeps 8,950 of 8,950 members. The Full Name filter keeps 8,402 of 8,402 members. The AGE Group filter keeps 25-34, 35-44, 45-54, 55+ and >25. The Education Level filter keeps Bachelor, High School, Master and PhD. The Department filter keeps 7 of 7 members. The Job Title filter keeps 28 of 28 members. The State filter keeps 8 of 8 members. The City filter keeps 24 of 24 members. The sum of Salary filter includes everything. The Termdate filter keeps 806 of 806 members. The sum of Length of Hire filter includes everything.

details

Employee ID						
00-54318698	♂ 23 High School	Customer Service Representative	● Cleveland Ohio	• \$59,676	Terminated 8/30/2021 - 2/26/2022	1 Years
00-54448673	♂ 65 Master	Sales Consultant	● Grand Rapids Michigan	• \$73,654	Terminated 3/26/2022 - 9/22/2022	0 Years
00-56139950	♀ 50 Bachelor	Logistics Coordinator	● Chicago Illinois	• \$65,761	Terminated 12/23/2023 - 6/20/2024	1 Years
00-56488123	♀ 47 Bachelor	Customer Service Representative	● Charlotte North Carolina	• \$64,626	Terminated 3/24/2024 - 9/20/2024	0 Years
00-57060874	♀ 52 Master	Sales Consultant	● Greensboro North Carolina	• \$100,507	Terminated 2/23/2023 - 8/22/2023	0 Years
00-57201978	♂ 55 Bachelor	Sales Specialist	● Grand Rapids Michigan	• \$89,912	Terminated 3/5/2024 - 9/1/2024	0 Years
00-57459130	♂ 54 Bachelor	IT Support Specialist	● Grand Rapids Michigan	• \$67,517	Terminated 5/7/2023 - 11/3/2023	0 Years
00-58082464	♀ 44 Bachelor	Operations Analyst	● Greensboro North Carolina	• \$80,418	Terminated 3/8/2023 - 9/4/2023	0 Years
00-58438711	♀ 40 Bachelor	Operations Manager	● Allentown Pennsylvania	• \$99,664	Terminated 2/29/2020 - 8/27/2020	0 Years
00-59044830	♂ 51 High School	Inventory Specialist	● Detroit Michigan	• \$61,578	Terminated 7/21/2020 - 5/5/2024	4 Years
00-59070856	♂ 52 High School	IT Support Specialist	● Grand Rapids Michigan	• \$64,881	Terminated 2/22/2022 - 8/21/2022	0 Years
00-59239353	♀ 63 PhD	Sales Consultant	● Grand Rapids Michigan	• \$112,880	Terminated 7/9/2020 - 1/14/2022	2 Years
00-61343880	♀ 33 Bachelor	Customer Service Representative	● Allentown Pennsylvania	• \$52,588	Terminated 3/21/2023 - 9/17/2023	0 Years
00-61367949	♀ 49 Bachelor	Logistics Coordinator	● Detroit Michigan	• \$55,791	Terminated 11/1/2023 - 4/29/2024	1 Years
00-61536717	♀ 49 Bachelor	Customer Service Representative	● Michigan	• \$64,159	Terminated 1/15/2020 - 7/13/2020	0 Years
00-62741214	♂ 23 High School	Customer Service Representative	● Allentown Pennsylvania	• \$59,413	Terminated 3/14/2022 - 9/10/2022	0 Years
00-66267415	♀ 59 Bachelor	Logistics Coordinator	● Cincinnati Ohio	• \$62,398	Terminated 6/5/2022 - 11/6/2024	2 Years
00-66791272	♂ 39 Bachelor	System Administrator	● Wyovos Michigan	• \$101,429	Terminated 6/14/2023 - 12/11/2023	0 Years
00-67403166	♂ 41 Master	Operations Analyst	● Detroit Michigan	• \$83,772	Terminated 8/29/2020 - 2/25/2021	1 Years
00-67594492	♀ 32 Bachelor	Content Creator	● Aurora Illinois	• \$56,797	Terminated 1/30/2023 - 7/29/2023	0 Years
00-67790557	♀ 40 High School	Support Specialist	● Richmond Virginia	• \$54,788	Terminated 4/21/2023 - 10/18/2023	0 Years
00-68186525	♂ 50 High School	Customer Service Representative	● Naperville Illinois	• \$60,685	Terminated 5/31/2024 - 11/27/2024	0 Years
00-68475513	♂ 43 PhD	Sales Specialist	● Aurora Illinois	• \$62,776	Terminated 8/3/2020 - 5/4/2023	3 Years
00-69239219	♂ 53 Bachelor	Sales Specialist	● Chicago Illinois	• \$92,805	Terminated 5/16/2020 - 11/24/2024	4 Years
00-70855700	♂ 23 Bachelor	Operations Specialist	● Grand Rapids Michigan	• \$59,934	Terminated 3/30/2021 - 9/26/2021	0 Years
00-71028216	♀ 49 High School	Inventory Specialist	● Cincinnati Ohio	• \$63,561	Terminated 4/26/2024 - 10/23/2024	0 Years
00-71453007	♀ 54 High School	Inventory Specialist	● Norfolk Virginia	• \$59,746	Terminated 3/23/2021 - 9/19/2021	0 Years

AVG(-1.0), AVG(-1.0), AVG(-1.0), AVG(-1.0), AVG(-1.0) and sum of Length of Hire for each Employee ID. Details are shown for AGE Group. For pane AVG(-1.0): Color shows details about Gender. Shape shows details about Gender. The marks are labeled by Full Name, sum of AGE and Education Level. For pane AVG(-1.0) (2): The marks are labeled by Job Title and Department. For pane AVG(-1.0) (3): Color shows details about Location. The marks are labeled by State and City. For pane AVG(-1.0) (4): The marks are labeled by sum of Salary. For pane AVG(-1.0) (5): Color shows details about Status. The marks are labeled by Status, Hiredate and Termdate. For pane Sum of Length of Hire: Color shows details about Status. The marks are labeled by sum of Length of Hire. The data is filtered on Hiredate Year, which keeps 2020, 2021, 2022, 2023 and 2024. The view is filtered on Location; Status, Gender, Employee ID, Full Name, AGE Group, Education Level, Department, Job Title, State, City, sum of Salary, Termdate and sum of Length of Hire. The Location filter keeps Branch. The Status filter keeps Terminated. The Gender filter keeps Female and Male. The Employee ID filter keeps 8,950 of 8,950 members. The Full Name filter keeps 8,402 of 8,402 members. The AGE Group filter keeps 25-34, 35-44, 45-54, 55+ and >25. The Education Level filter keeps Bachelor, High School, Master and PhD. The Department filter keeps 7 of 7 members. The Job Title filter keeps 28 of 28 members. The State filter keeps 8 of 8 members. The City filter keeps 24 of 24 members. The sum of Salary filter includes everything. The Termdate filter keeps 806 of 806 members. The sum of Length of Hire filter includes everything.

details

Employee ID							Female
00-98473848	 Christopher Gay 66 Bachelor	Logistics Coordinator Operations	 Grand Rapids Michigan	• 163,038	 Terminated 12/21/2022 - 6/19/2023	1 Years	Male
00-99399687	 Cynthia Faulkner 27 High School	Inventory Specialist Operations	 Philadelphia Pennsylvania	• 598,264	 Terminated 10/31/2022 - 4/29/2023	1 Years	Female
00-99929175	 Joseph Clayton 46 Master	Operations Manager Operations	 Greensboro North Carolina	• 5108,780	 Terminated 5/12/2021 - 1/19/2022	1 Years	Terminated
							Branch

AVG(-1.0), AVG(-1.0), AVG(-1.0), AVG(-1.0), AVG(-1.0) and sum of Length of Hire for each Employee ID. Details are shown for AGE Group. For pane AVG(-1.0): Color shows details about Gender. Shape shows details about Gender. The marks are labeled by Full Name, sum of AGE and Education Level. For pane AVG(-1.0) (2): The marks are labeled by Job Title and Department. For pane AVG(-1.0) (3): Color shows details about Location. The marks are labeled by State and City. For pane AVG(-1.0) (4): The marks are labeled by sum of Salary. For pane AVG(-1.0) (5): Color shows details about Status. The marks are labeled by Status, Hiredate and Termdate. For pane Sum of Length of Hire: Color shows details about Status. The marks are labeled by sum of Length of Hire. The data is filtered on Hiredate Year, which keeps 2020, 2021, 2022, 2023 and 2024. The view is filtered on Location, Status, Gender, Employee ID, Full Name, AGE Group, Education Level, Department, Job Title, State, City, sum of Salary, Termdate and sum of Length of Hire. The Location filter keeps Branch. The Status filter keeps Terminated. The Gender filter keeps Female and Male. The Employee ID filter keeps 8,950 of 8,950 members. The Full Name filter keeps 8,402 of 8,402 members. The AGE Group filter keeps 25-34, 35-44, 45-54, 55+ and >25. The Education Level filter keeps Bachelor, High School, Master and PhD. The Department filter keeps 7 of 7 members. The Job Title filter keeps 28 of 28 members. The State filter keeps 8 of 8 members. The City filter keeps 24 of 24 members. The sum of Salary filter includes everything. The Termdate filter keeps 806 of 806 members. The sum of Length of Hire filter includes everything.