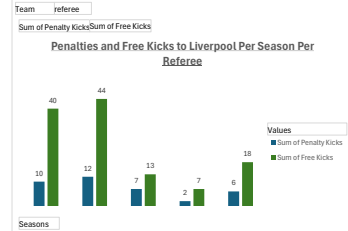
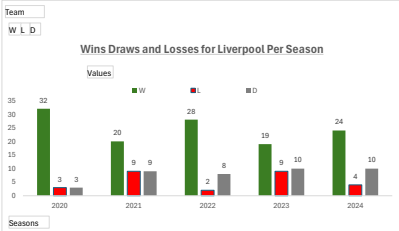
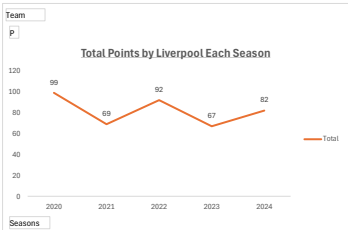
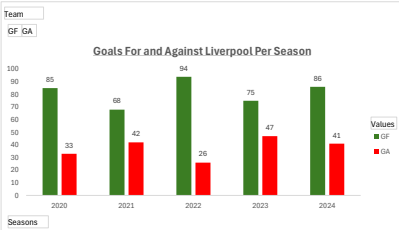


PREMIER LEAGUE DATA SEASON 2020-2024 WITH A FOCUS ON LFC AND MANCHESTER CITY

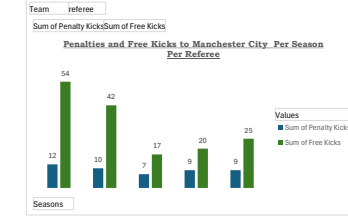
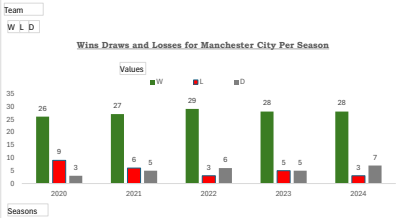
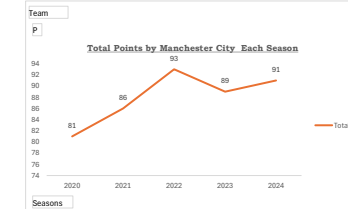
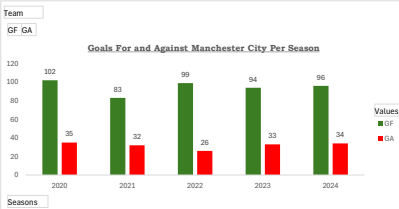
Premier League Season 2020

Club	MP	W	D	L	GF	GA	P	Win Rate
Liverpool	38	32	3	3	85	33	99	84.21%
Manchester City	38	26	3	9	102	35	81	68.42%
Chelsea	38	20	6	12	69	94	66	52.63%
Manchester United	38	18	12	8	66	36	66	47.37%
Leicester City	38	18	8	12	67	41	62	47.37%
Tottenham Hotspur	38	16	11	11	61	47	59	42.11%
Wolverhampton Wanderers	38	15	14	9	51	40	59	39.47%
Arsenal	38	14	14	10	56	48	56	36.84%
Sheffield United	38	14	12	12	39	39	54	36.84%
Burnley	38	15	9	14	43	50	54	39.47%
Southampton	38	15	7	16	51	60	52	39.47%
Everton	38	13	10	15	44	56	49	34.21%
Newcastle United	38	11	11	16	38	58	44	28.95%
Crystal Palace	38	11	10	17	31	50	43	28.95%
Brighton and Hove Albion	38	9	14	15	39	54	41	23.68%
West Ham United	38	10	9	19	49	62	39	26.32%
Aston Villa	38	9	8	21	41	67	35	23.68%
Watford	38	8	10	20	36	64	34	21.05%
Bournemouth	38	9	7	22	40	65	34	23.68%
Norwich City	38	5	6	27	26	75	21	13.16%
Grand Total	760	288	184	288	1034	1034	1048	37.89%

LIVERPOOL TEAM PERFORMANCE OVER 2020-2024 SEASON



MANCHESTER CITY TEAM PERFORMANCE OVER 2020-2024 SEASON



Win Rate LFC Vs City

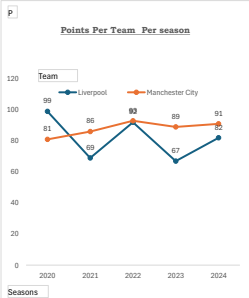
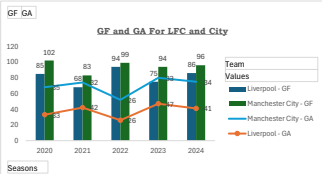
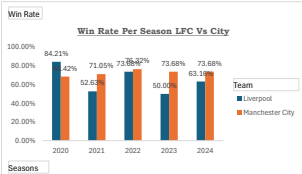
Win Rate	Column Labels
Season	Liverpool Manche Grand Total
2020	84.21% 68.42% 76.32%
2021	52.63% 71.05% 61.84%
2022	73.68% 76.32% 75.00%
2023	50.00% 73.68% 61.84%
2024	63.16% 73.68% 68.42%
Grand Total	64.74% 72.63% 68.68%

GF and GA Lfc vs City

Column Labels	Liverpool	Manchester City	Total GF	Total GA
Season	GF	GA	GF	GA
2020	85	33	102	35
2021	68	42	83	32
2022	94	26	99	26
2023	75	47	94	33
2024	86	41	96	34
Grand	408	189	474	160

Points Per Season LFC vs City

Points	Column Labels
Season	Liverpool Manches Grand Total
2020	99 81 180
2021	69 86 155
2022	92 93 185
2023	67 89 156
2024	82 91 173
Grand Tl	409 440 849



Draws Per Season LFC vs City

D	Column Labels
Season	Liverpool Manche Grand Total
2020	3 3 6
2021	9 5 14
2022	8 6 14
2023	10 5 15
2024	10 7 17
Grand Total	40 26 66

