

PUBLIC HEALTH DASHBOARD

This Dashboard Summarizes:

- Top 5 Countries by New Cases
- Top 5 Countries by New Deaths
- Yearly Global Covid 19 Trends
- Monthly USA Covid 19 Trends

The Dashboard has an interactive Slicers to better Explore the dataset

Date_reported

All Periods

YEARS

2020

2021

2022

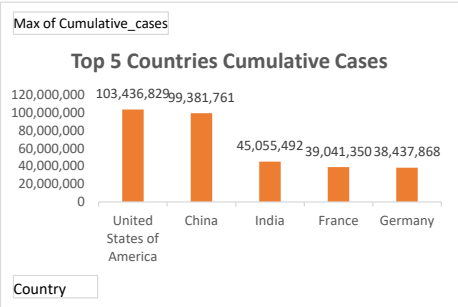
2023

2024

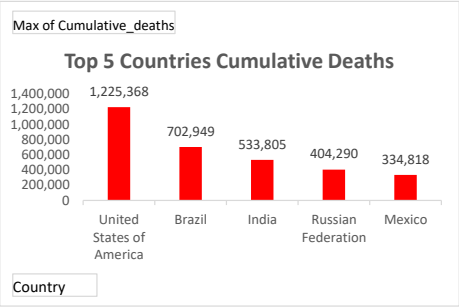
2025

Summary of Top 5 Cumulative Cases and Deaths Countries

Country	Max of Cumulative_cases
United States of America	103,436,829
China	99,381,761
India	45,055,492
France	39,041,350
Germany	38,437,868
Grand Total	103,436,829

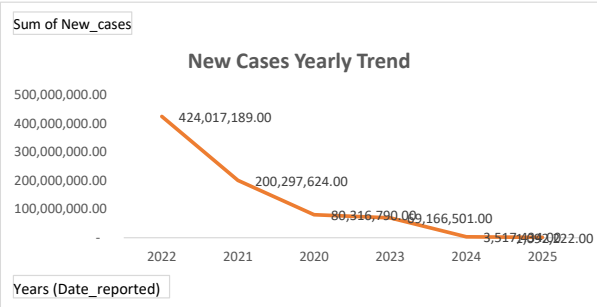


Country	Max of Cumulative_deaths
United States of America	1,225,368
Brazil	702,949
India	533,805
Russian Federation	404,290
Mexico	334,818
Grand Total	1,225,368

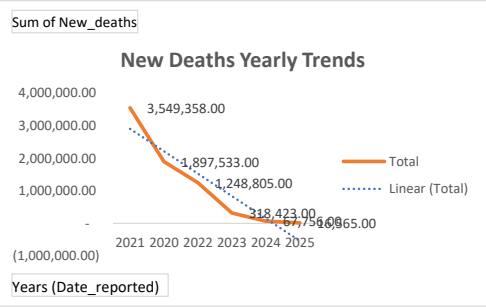


Summary of New Cases and Deaths Each Year

Year	Sum of New_cases
2022	424,017,189.00
2021	200,297,624.00
2020	80,316,790.00
2023	69,166,501.00
2024	3,517,434.00
2025	1,092,222.00
Grand Total	778,407,760.00



Year	Sum of New_deaths
2021	3,549,358.00
2020	1,897,533.00
2022	1,248,805.00
2023	318,423.00
2024	67,756.00
2025	16,565.00
Grand Total	7,098,440.00



Monthly Trends of new Cases and Deaths in the United States

Country	United States of America
---------	--------------------------

Months	Sum of New_cases	Sum of New_deaths
Jan	30,765,513.00	209,737.00
Feb	8,129,511.00	153,831.00
Mar	3,375,429.00	75,705.00
Apr	4,089,014.00	95,034.00
May	5,150,778.00	90,529.00
Jun	3,905,460.00	45,276.00
Jul	6,896,140.00	51,284.00
Aug	8,816,940.00	88,599.00
Sep	6,988,692.00	94,030.00
Oct	5,916,295.00	98,853.00
Nov	8,154,234.00	92,934.00
Dec	11,248,823.00	129,556.00
Grand Total	103,436,829.00	1,225,368.00

