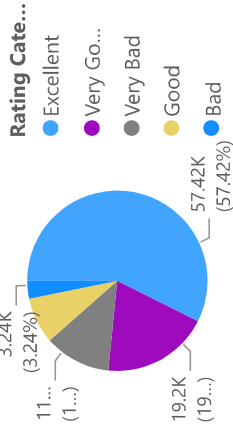
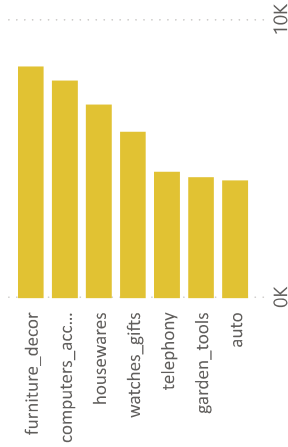


# Shop Nest Store Dashboard

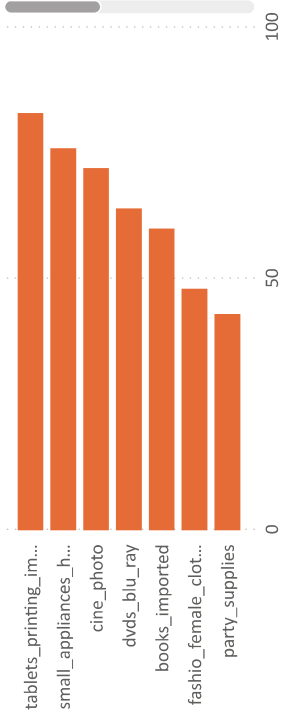
1. Rating Category



2. Top 10 Product categories



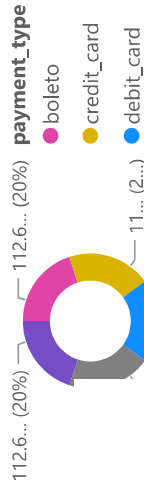
2. Bottom 18 Product categories



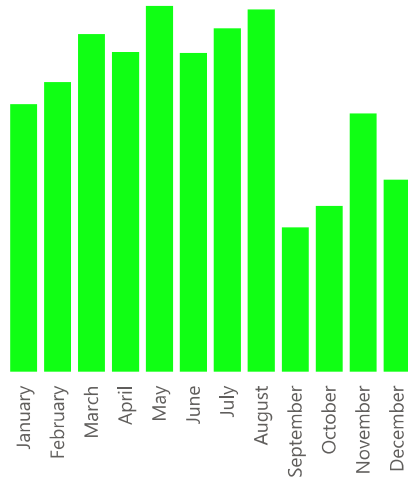
3. Active sellers by yearly and monthly

Month	Year	Active sellers
Feb	2018	1
Total		7

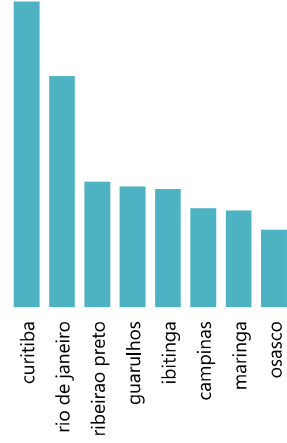
4. "Most Commonly Used Payment Methods by ShopNest Customers"



6. Monthwise Credit payment



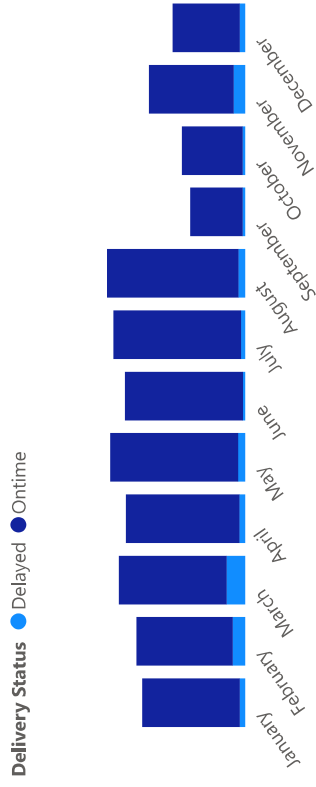
7. Sellers Categorized by City (Excluding 'S' and 'B' Cities)



5. Profit Margin of Each product



8. Month-wise Delivery Status





order_status	Delivery Status	Year	Month
approved	On time	2017	February
approved	On time	2017	April
canceled	Delayed	2018	February
canceled	On time	2016	September
canceled	On time	2016	October
canceled	On time	2017	January
canceled	On time	2017	February
canceled	On time	2017	March
canceled	On time	2017	April
canceled	On time	2017	May
canceled	On time	2017	June
canceled	On time	2017	July
canceled	On time	2017	August
canceled	On time	2017	September
canceled	On time	2017	October
canceled	On time	2017	November
canceled	On time	2017	December
canceled	On time	2018	January
canceled	On time	2018	February
canceled	On time	2018	March
canceled	On time	2018	April
canceled	On time	2018	May
canceled	On time	2018	June
canceled	On time	2018	July
canceled	On time	2018	August
canceled	On time	2018	September
canceled	On time	2018	October

### Detailed Analysis of Delivery status

Delivery Status	MonthYear	Sum of Year
Delayed	Jul 2017	62527
Delayed	Mar 2018	62558
On time	Feb 2018	56504
On time	Jul 2018	62558
On time	Jun 2017	60510
On time	Jun 2018	60540
Total		2621374