



@cuisine\_halima\_filali

Halima Filali

Date created: Wednesday, August 28th, 2024, 4:50:57 PM

n/a

Instagram Analysis

Follower Reach

7K

Followers

73

Following

100%

of followers have less than 1500 followings

Audience Type

96% 6.7K

Real People

0% 0

Influencers

4% 311

Non Engaging

Engagement Rate

4.64%

Posts: 2

Average like rate: 4.18%

Average comment rate: 0.46%

PERCENTAGE: High

Average Engagement

325.5

Followers

Average Likes

293.5

likes per post

Average Comments

32

comments per post

Authentic Engagement

312.5

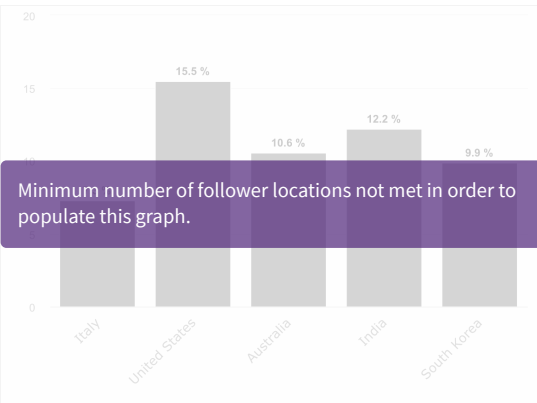
followers per post

Likes-Comments Ratio

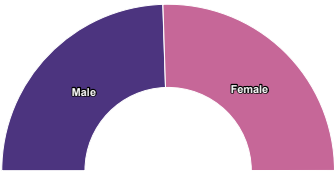
917.2

comments per 100 likes

Follower Locations



Follower Gender

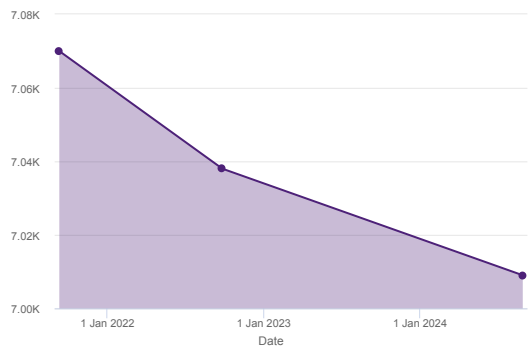


The followers of this account are:

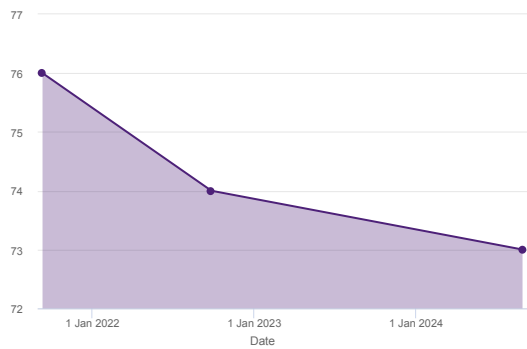
49% Male vs 51% Female

This sample set of data could only retrieve genders from 150 followers and thus is only an

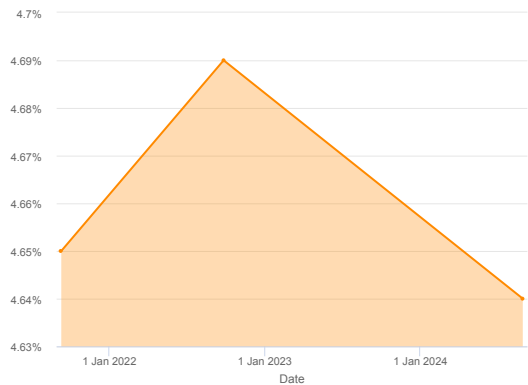
Follower Growth Over Time



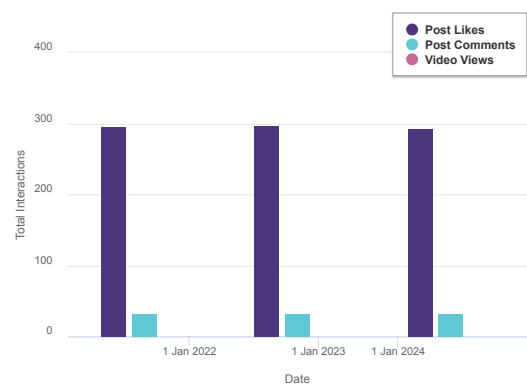
Following Growth Over Time



Engagement Rate Over Time



Stats Growth



Detailed Analysis

#	Date	Subscribers	Growth	Eng. Rate	Growth	Likes
1	08/28/2024	7K	-29	4.64%	-0.05%	293.5

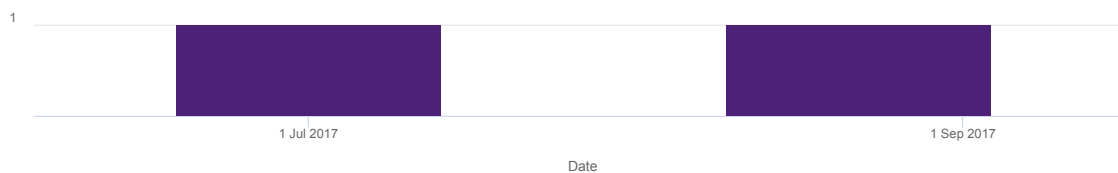
2	09/26/2022	7K	-32	4.69%	+0.04%	297.5
3	09/10/2021	7.1K	+7 070	4.65%	+4.65%	296.5

Posting Frequency

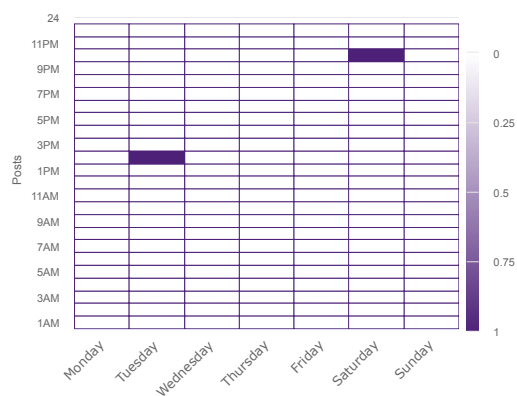
Avg posts per day  
0.04

Avg posts per week  
0.29

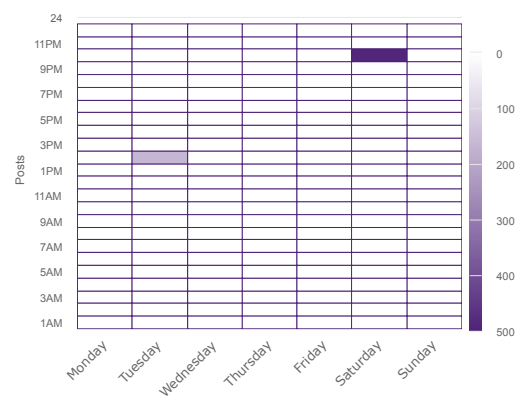
Avg posts per month  
2.00



### Posting Activity



### Engagement Times



### Most Popular Posting Days



### Most Popular Days by Interaction



### Hash Tags

There is no data available for this account as tracking has begun as of today. Check back in the coming weeks for new data.

### Captions most used

No captions found for this user.


#### Posts with Highest Engagement



👍 436 💬 53

July 01, 2017

[See post](#)



👍 151 💬 11

August 22, 2017

[See post](#)

### Latest on Instagram | Part 1



👍151 💬11 August 22, 2017

[See post](#)



👍436 💬53 July 01, 2017

[See post](#)

