



Date Year

Jan 2023

Feb 2023

Mar 2023

Apr 2023

May 2023

Jun 2023

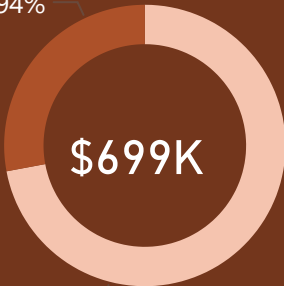
Apr 2023

Sun Mon Tue Wed Thu Fri Sat

1	2	3	4	5	6	7
8	9	10	11	12	13	14
15	16	17	18	19	20	21
22	23	24	25	26	27	28
29	30	31	1	2	3	4
5	6	7	8	9	10	11
12	13	14	15	16	17	18

Sales Weekday/Weekend

Weekend 27.94%



Weekday 72.06%

Astoria

\$0M

Hell's Kitchen

\$0M

Lower Manhattan

\$0M

Sum of Sales

\$699K

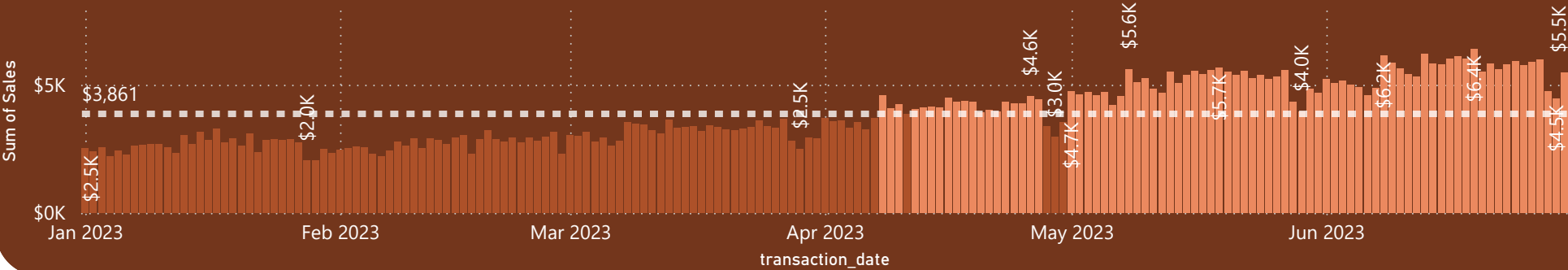
Total Orders

149116

Total qty Sold


214470

Sum of Sales by transaction_date



Sales by Category(Top 10)Sales by Category

Barista ...	\$91K	Coffee	\$0M	\$0.10M	\$0.10M	\$0.10M	\$0.10M	\$0.10M	\$0.10M	\$0.10M
Brewed...	\$77K	Tea	\$0M							
Hot ch...	\$72K	Bakery	\$0M							
Gourm...	\$70K	Drinking...	\$0M							
Brewed...	\$48K	Coffee b...								
Brewed...	\$48K	Branded								
Premiu...	\$39K	Loose Tea								
Organi...	\$38K	Flavours								
Scone	\$37K	Package...								
Drip co...	\$32K									
Total				\$98K	\$102K	\$99K	\$100K	\$101K	\$101K	\$97K





Auto recove...

View recovered files



Total Sales

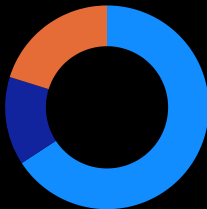
149K

Total Orders

214K

Total qty Sold

● Sales ● Orders ● Qty





Auto recove...

View recovered files



Sum of Sales

149K

Total Orders

214K

Total qty Sold

● Sales ● Orders ● Qty

