

Backlog Hours

21,76K

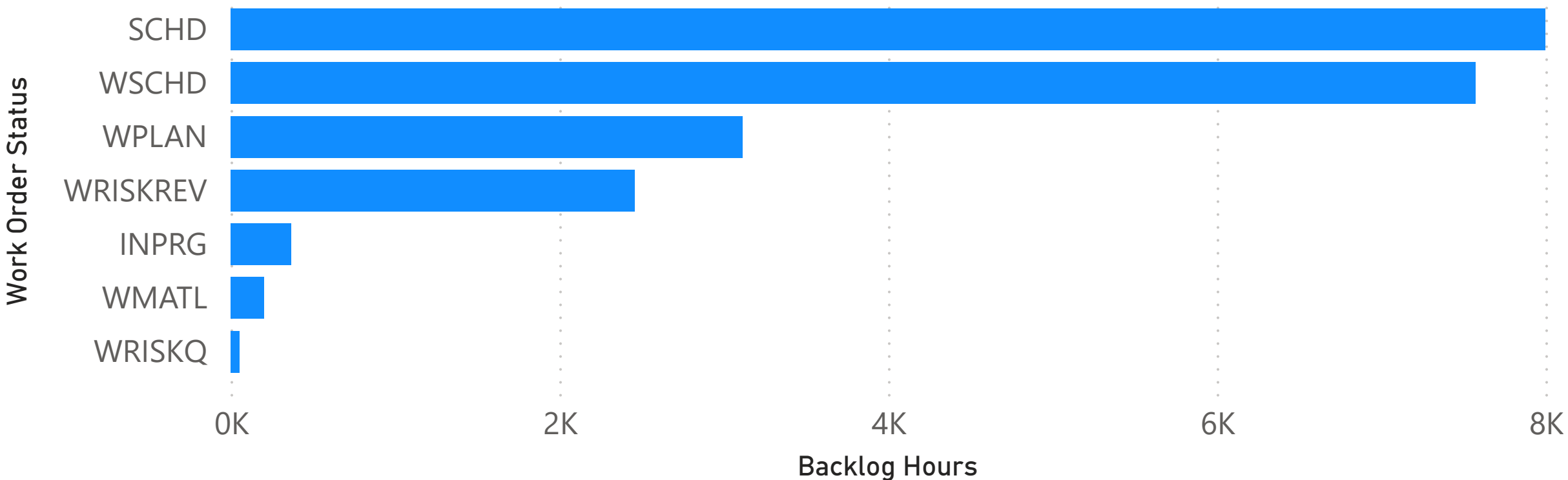
Backlog Count

745

SafetyBacklog

18

Backlog Hours par Work Order Status



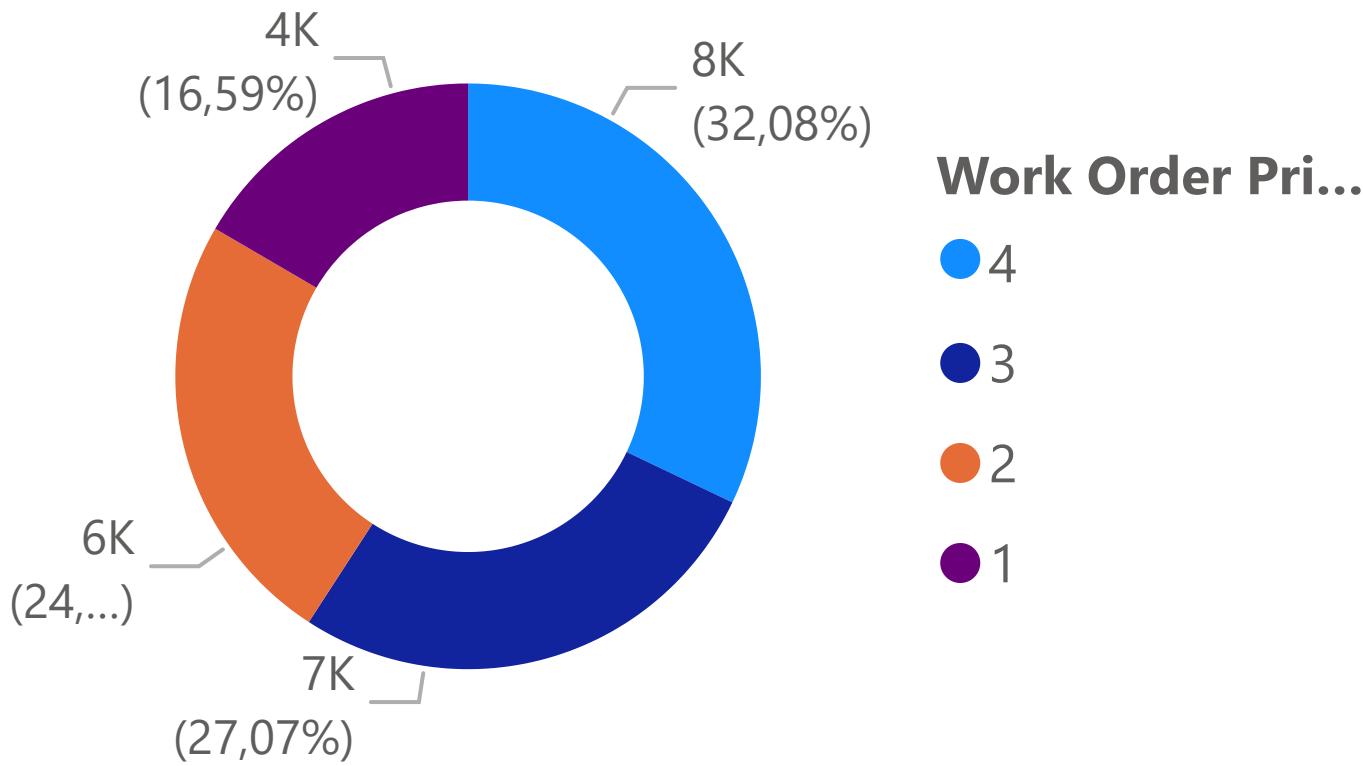
Department

Sélectio...

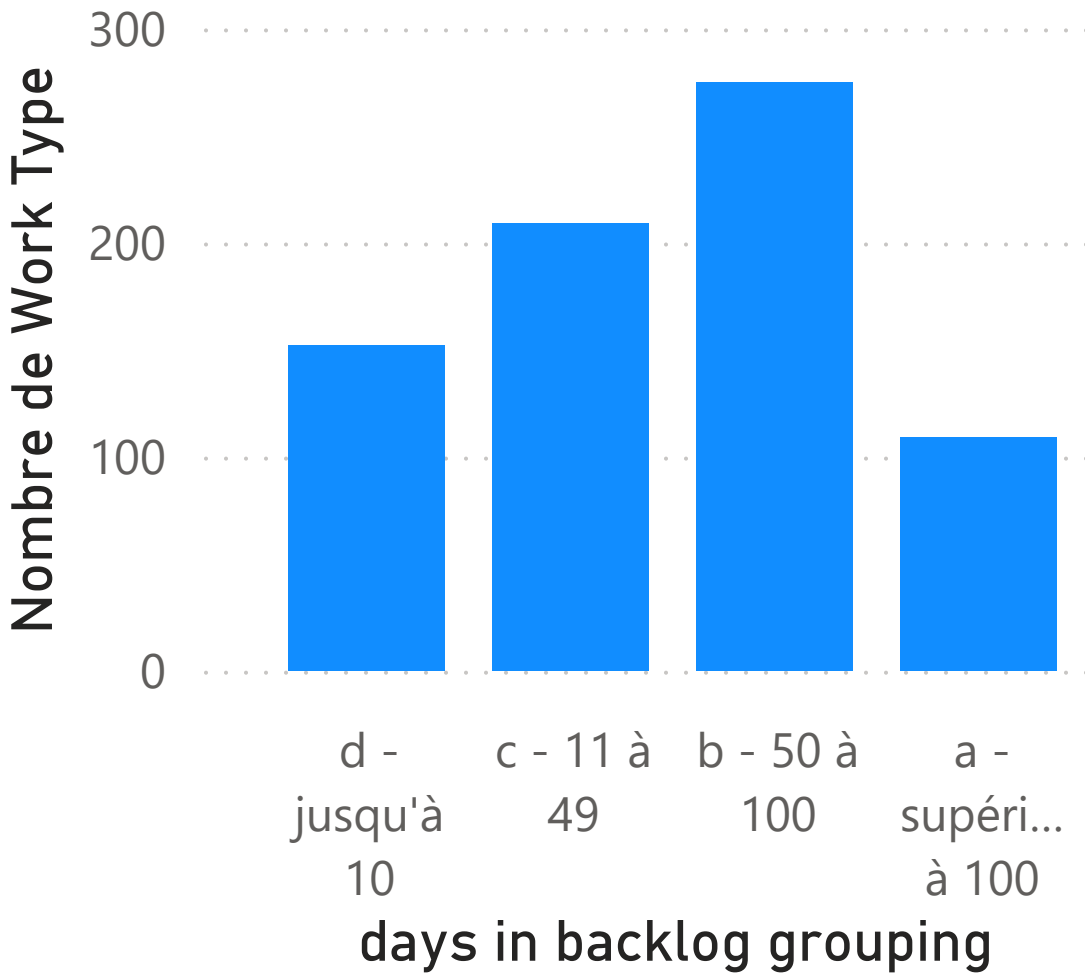
DRILLING

ENGINEE...

Somme de Work Order Priority par Work Order Priority



Nombre de Work Type par days in backlog grouping



Year

Sélect...
--
2018
2019
2020

Discipline

	DRILLING	ENGINEERING	INTEGRITY	MAINTENANCE	OPERATIONS	WELLS	Total
CONSTRUCTION	438,00	5 255,75	49 310,07	14 441,58	399,50	168,00	70 012,90
DRILLING	6 919,00	356,00	1 193,50	4 348,00	80,00	142,50	13 039,00
ELECTRICAL	71,00	340,00	8 570,50	31 610,00	24,00		40 615,50
FABRIC		523,50	50 153,60	3 383,00	396,00		54 456,10
INSPECTION		930,00	25 251,07	808,50	22,00		27 011,57
INSTRUMENTS		703,00	824,02	29 564,07	46,00	243,50	31 380,58
MARINE				12,00			12,00
MECHANICAL		646,00	6 390,10	66 089,38	823,00	287,00	74 235,48
MEDIC			4,00	633,00	104,00		741,00
OPERATIONS		1 576,00	3 726,00	859,00	3 081,12		9 242,12
SAFETY		18,00	574,50	882,50	1 081,00		2 556,00
SERVICES		4 151,00	7 907,50	7 658,50	232,00		19 949,00
SUBSEA			520,00	82,00			602,00
WELLS	32,00	6 232,00	405,00	318,00		15 861,00	22 848,00
Total	7 460,00	20 731,25	154 829,85	160 689,53	6 288,62	16 702,00	366 701,25