



**Scan 1 Patterns with Disorientation in Scan 5 [59.9°-60.1°]
Likely $\Sigma 3/\Sigma 9$ Twin Boundaries**


60.0° (119,195)




60.0° (142,69)




60.0° (110,39)




60.0° (92,27)




60.0° (29,19)




60.0° (45,198)




60.0° (93,128)




60.0° (72,57)




60.0° (8,52)




60.0° (12,7)




60.0° (11,1)




60.0° (13,197)




60.0° (112,180)




59.9° (82,91)




59.9° (47,181)




59.9° (143,146)




59.9° (93,191)




59.9° (110,166)




59.9° (118,142)




59.9° (39,49)




59.9° (92,127)




59.9° (36,170)



59.9° (124,92)



59.9° (116,108)



59.9° (47,56)

