



Module 1: Buyer App

Abstract:

In this Water Ordering System project, User will be able to order water from the nearest water dealer and will get notification when the order is received and delivered to the user. User will also be able to set delivery time for his order, This Water Ordering System application provides more comfort for the users in ordering the water.

Features:

- Uses the GPS from Android mobile to match the current location.
- Displays nearest Water Supplier
- Allows user to schedule delivery time.
- Automatically sends a notification for Order once it is placed.
- Multiple payment options for e.g. paytm, COD, etc.
- Feedback of user.

Features of proposed system:

1. We need a loading screen
2. Sign in page
3. Sign up page
4. OTP page
5. Home Screen with options like:
 - i. Order Aqua
 - ii. Aqua by brands
 - iii. Order Water Tanker
 - iv. User Feedback
6. In order aqua page it will show user nearby water supplier.
7. Order page
8. Check out page
9. Notification of order confirmation
10. Notification of order delivered

Below are some screen shot that will help you to understand the process.



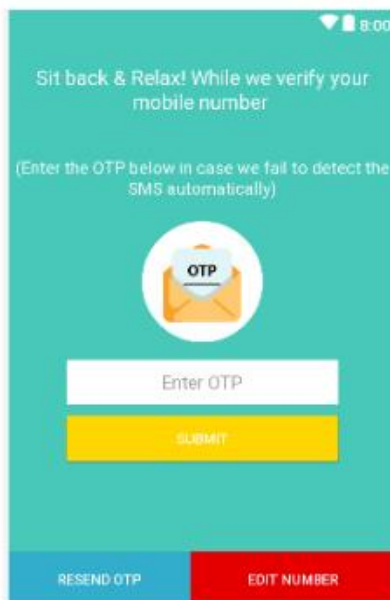
Loading Screen



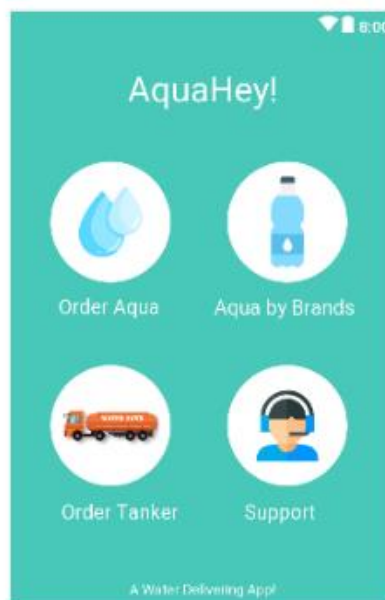
Login Screen



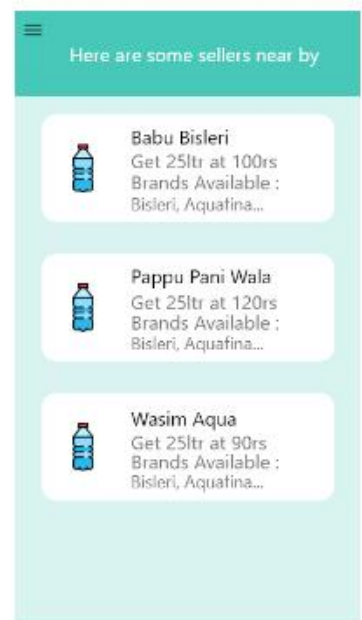
Sign up Screen



OTP Screen



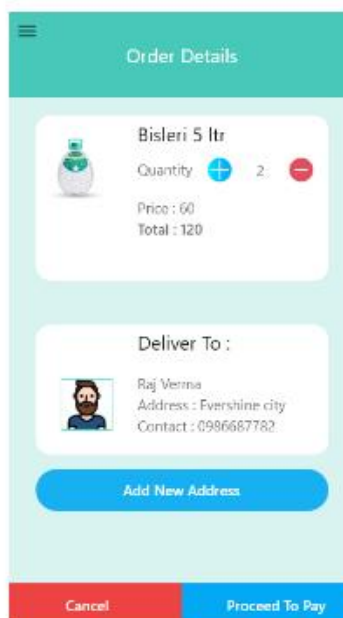
Home Screen



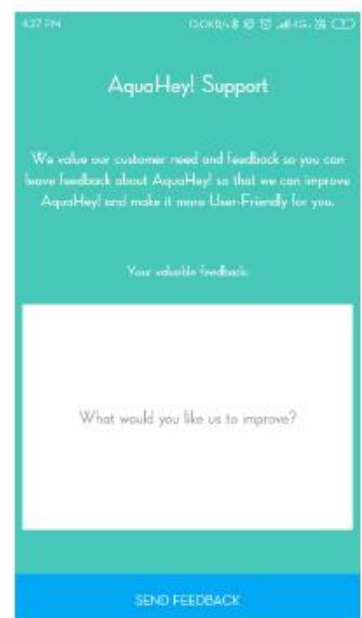
Near by seller



Order Screen



Check Out Screen



Feedback Screen

Module 2: Seller App

Abstract:

In this Water Ordering System project, Seller will be able to manage order from the user and will get notification when the order is received and he will deliver to the user. Water Ordering System application provides more comfort for the seller in managing his account and grow his business.

Features:

- Displays buyer's new order
- Option to Accept or Reject order
- scheduled delivery time by buyer.
- Sends notification for Order placed.
- Multiple payment options for e.g. paytm, COD, etc.
- Feedback of user.

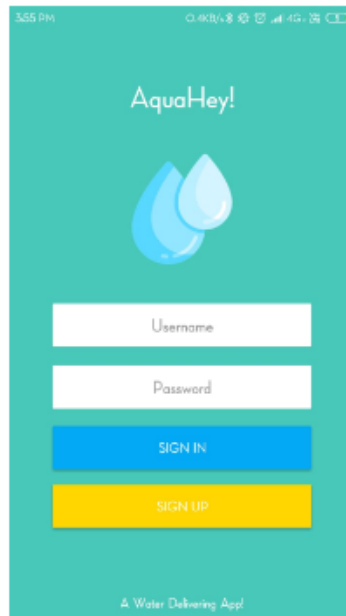
Features of proposed system:

1. We need a loading screen
2. Sign in page
3. Sign up page
4. OTP page
5. Home Screen with Dashboard contents:
 - i. Sales this week
 - ii. Today's Sales
 - iii. Service Quality
6. Side or Bottom navigation panel
7. Order page
8. Add product page (listing new products)
9. Check out page
10. Notification of new order
11. Notification of payment

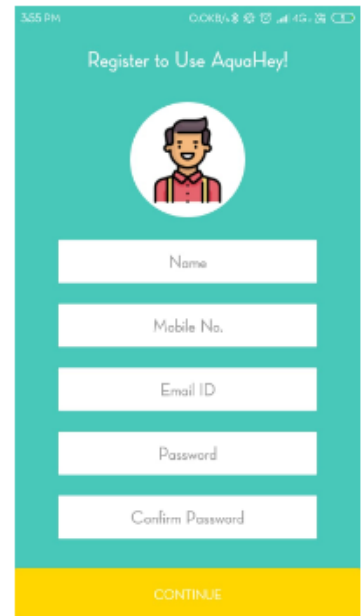
Below are some screen shot that will help you to understand the process



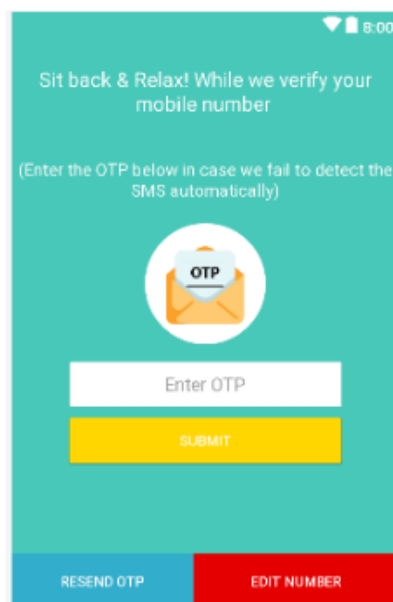
Loading Screen



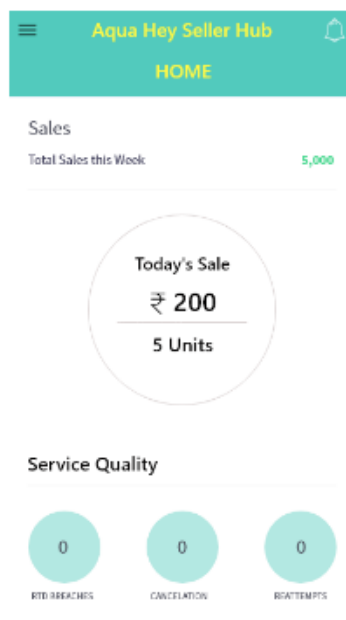
Login Screen



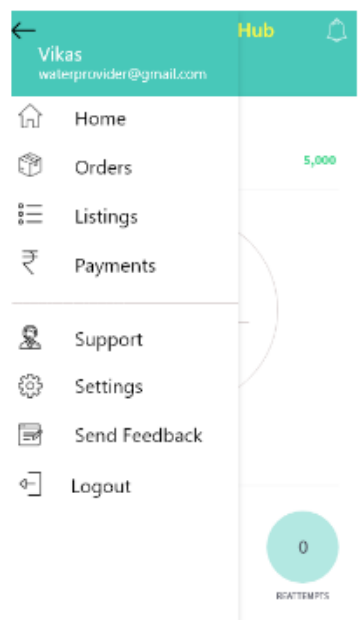
Sign up Screen



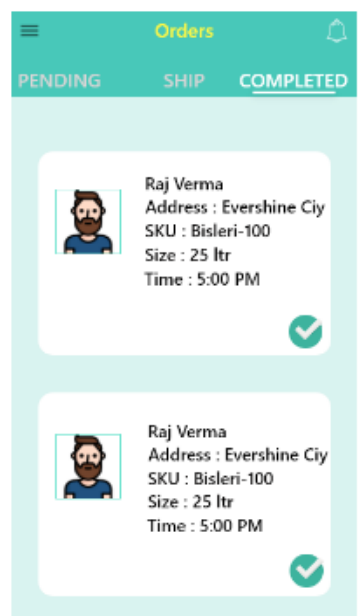
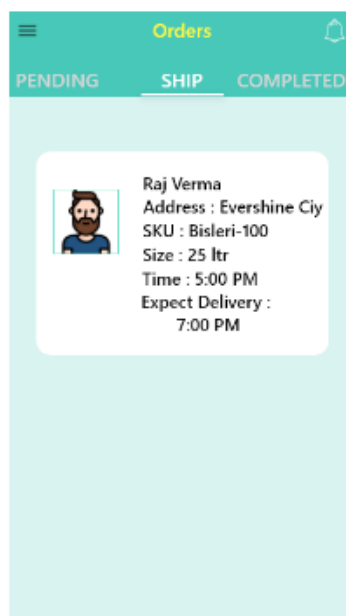
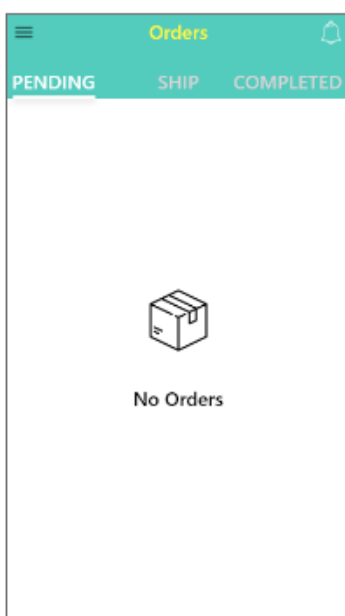
OTP Screen



Home Screen



Navigation Drawer



Order Screens

Module 3: Admin

Admin can remove the app access any time for buyer and seller