

Build Your Next Chatbot Using Dialogflow and Node.js

Zahidul Islam | zahid@voicefirstdesign.com

LinkedIn: <https://www.linkedin.com/in/zahiduli/>

“By 2020, the average person
will have more conversations
a day with bots than they do
with their spouse”

Heather Pemberton Levy | GARTNER

Agenda

- What is a Chatbot?
- Types of Chatbot/Evolution
- Chatbot ecosystem
- Dialogflow 101
- DIY - Workshop
- Q&A



Chatbot === Agent === Bot



A **Chatbot** is a program/agent that use conversation as a means for human computer interaction.

Types of Chatbot

Rules based



- Specialized and understand a fixed set of commands
- Typically user initiated

ML/AI based



- NLP powered
- Highly personalized
- Able to learn over time
- Has a Brain

Chatbot ecosystem

- General AI agents
- Messaging Platforms
- NLU as-a-service platform
- Bot frameworks

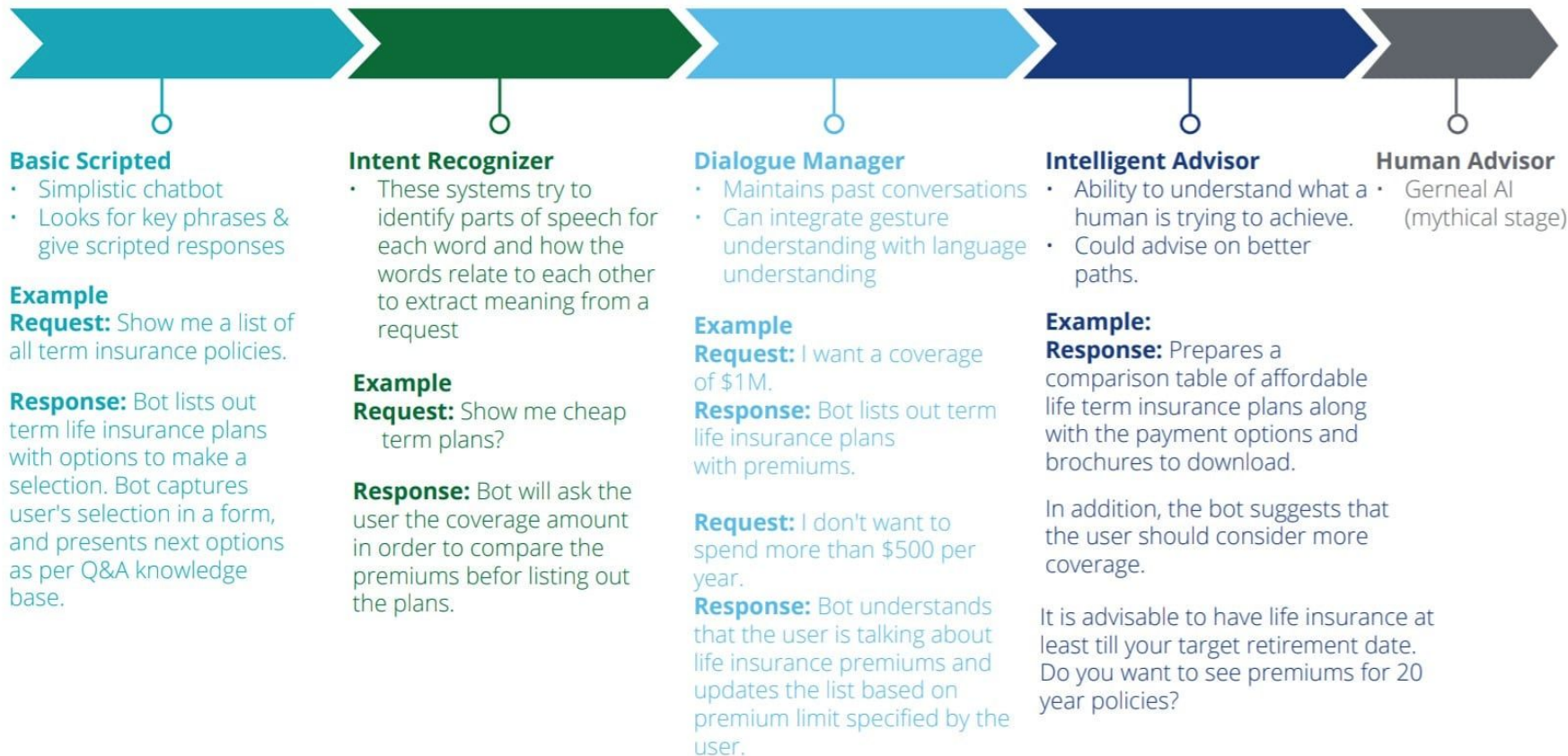
Image source: <https://blog.aimultiple.com/chatbot-ecosystem/>



Evolution of Chatbot

So let's take a look at the evolution of chatbots

Evolution of a chatbot



**When a chatbot is better
than web/app?**

- **You have a question, and you want an answer**
- **Your messaging app is always open**
- **Your internet connection is slow or unstable**
- **You don't know which system has the information you need**
- **You need push notifications**
- **Your hands aren't available**


**When an web/app is better than a
chatbot**

- **You're not sure what you're looking for**
- **You need long-form content**
- **You want to “see what's happening”**
- **You need a full graphical user interface**

Book a flight
from Los Angeles
to Hawaii for less
than \$300

You got it!

Dialogflow 101



Setup

<https://cloud.google.com/free/>
<https://dialogflow.com/>

Key concepts

- Agents
- Intents
- Entities
- Contexts
- Events
- Fulfillment

Agent

- A dialogflow module which apply NLU (Natural language undersing) to transform user request into machine readable actionable data.

Intent

- What user want.
- Mapping between what a user says and what action chatbot should take.
- **Example:** I want to book a room for two nights in San Francisco
- **Intent:** hotel-booking

Entities

- Used to pick out specific pieces of information that user mention
- **Example:** I want to book a room for two nights in San Francisco
- **Entities:** number of room: 1, stays: 2 nights, city: San Francisco

Context

- Way to add memory to your chatbot
- Allow agent to carry information from one intent to another.
- Two type of context
 - Output context
 - Input context

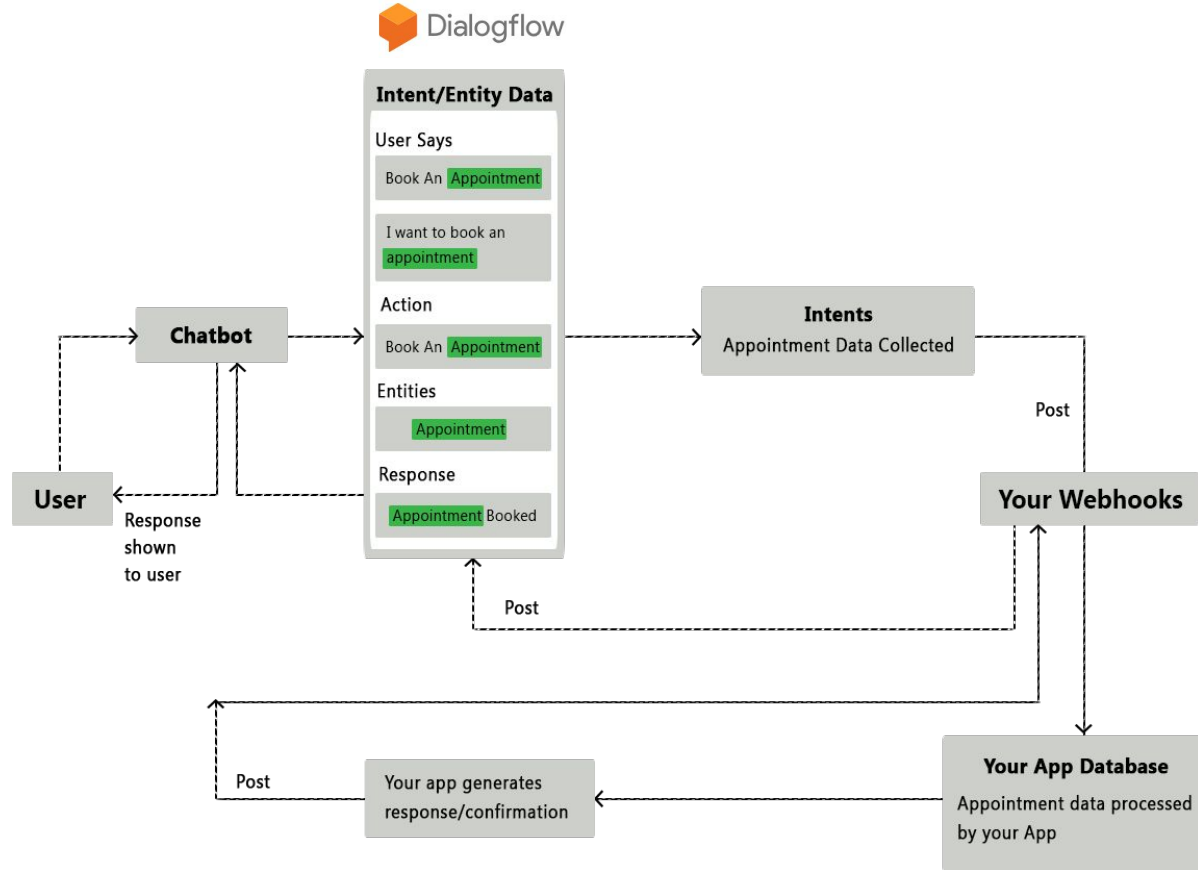
Events

- Allow you to invoke intents based on something that has happened (event) instead of what a user communicates.

Fulfillment

- Code that's deployed as a webhook that lets your Dialogflow agent call business logic on an intent-by-intent basis.


How Chatbot works



Workshop

<https://github.com/Zahidul-Islam/businessofbots>

**Let's build a
Chatbot**



Some Agent Ideas

- **Pizza Ordering Chatbot**

This agent will help take an order for a Pizza. The entities that you can model are Pizza Crust (thick, thin, etc), Toppings (use multiple toppings like mushrooms, capsicum, olives, etc), Size (Small, Medium, Large) and so on.

- **Weather Chatbot**

Make an API call from fulfillment to give user's relevant information like the weather

- **Resume Chatbot**

Answer questions related to your work experience, education, skills etc



Demo

