

MATCH REPORT



Pakistan

0 – 3

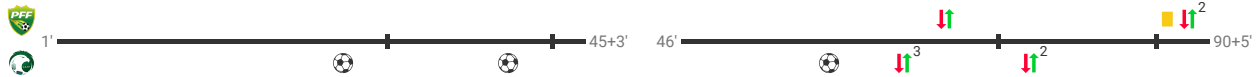


Saudi Arabia

26' Firas Al Buraikan ⚽

41' Firas Al Buraikan ⚽

59' Musab Al Juwayr ⚽



Starting lineup

GK		①	Y. Butt	
RB		②	Mohammad Umar Hayat	
RCB		⑥	Mamoon Moosa Khan	✓ 46'
CB		④	Abdullah Iqbal	
LCB		③	Haseeb Khan	
LB		⑮	M. Fazal	■ 47' ✓ 90+3'
RCMF		⑫	Umair Ali	✓ 46'
DMF		⑧	Rahis Nabi	
LCMF		⑦	Otis Khan	■ 90+1'
CF		⑩	Fareed Ullah	✓ 70'
CF		⑪	Adeel Younas	✓ 90+3'

GK		⑳	Mohammed Al Owais	
RWB		②	Sultan Al Ghannam	✓ 78'
CB		④	Ali Lajami	✓ 66'
LWB		⑬	Moteb Al Harbi	
LCB		⑭	Hassan Kadesh	
RCB		⑰	Rayan Hamidou	
DMF		⑦	Mukhtar Ali	✓ 66'
RCMF		⑧	Musab Al Juwayr	⚽ 59'
LCMF		⑩	Salem Al Dawsari	✓ 78'
CF		⑱	Abdulrahman Ghareeb	✓ 66'
CF		⑨	Firas Al Buraikan	⚽ 26' ⚽ 41'

Substitutes

RCB		⑤	Waqar Ihtisham	✓ 46'
RCMF		⑯	Ali Uzair	✓ 46'
CF		⑨	Imran Kayani	✓ 70'
LB		⑰	Abdul Rehman	✓ 90+3'
CF		㉓	M. Abdullah	✓ 90+3'

CB		③	Awn Al Saluli	✓ 66'
DMF		㉓	Mohamed Kanno	✓ 66'
CF		⑪	Abdullah Al Hamdan	✓ 66'
LCMF		⑰	Sami Al Naji	✓ 78'
RWB		㉒	Marwan Al Sahafi	✓ 78'

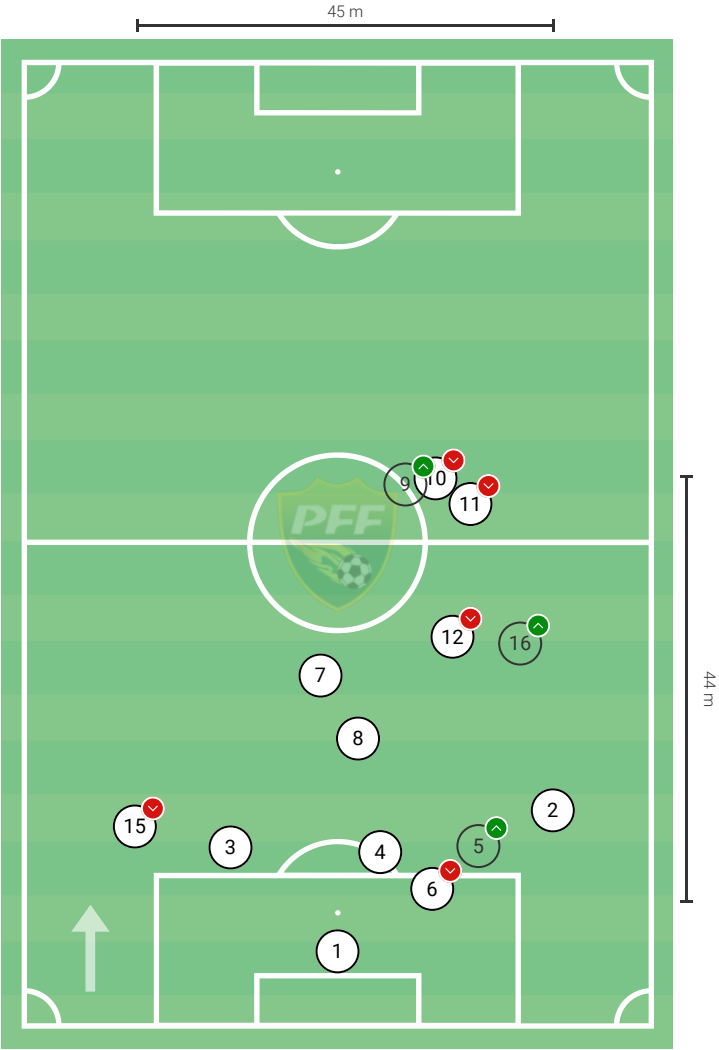
Bench

	㉒	S. Hanif
	㉒	Hassan Ali
	⑭	Muhammad Sadam
	⑮	M. Fazal
	⑬	Moin Ahmed
	⑰	Tauqeer Ul Hassan
	⑱	Shayak Dost
	㉒	A. Zafar Hazara

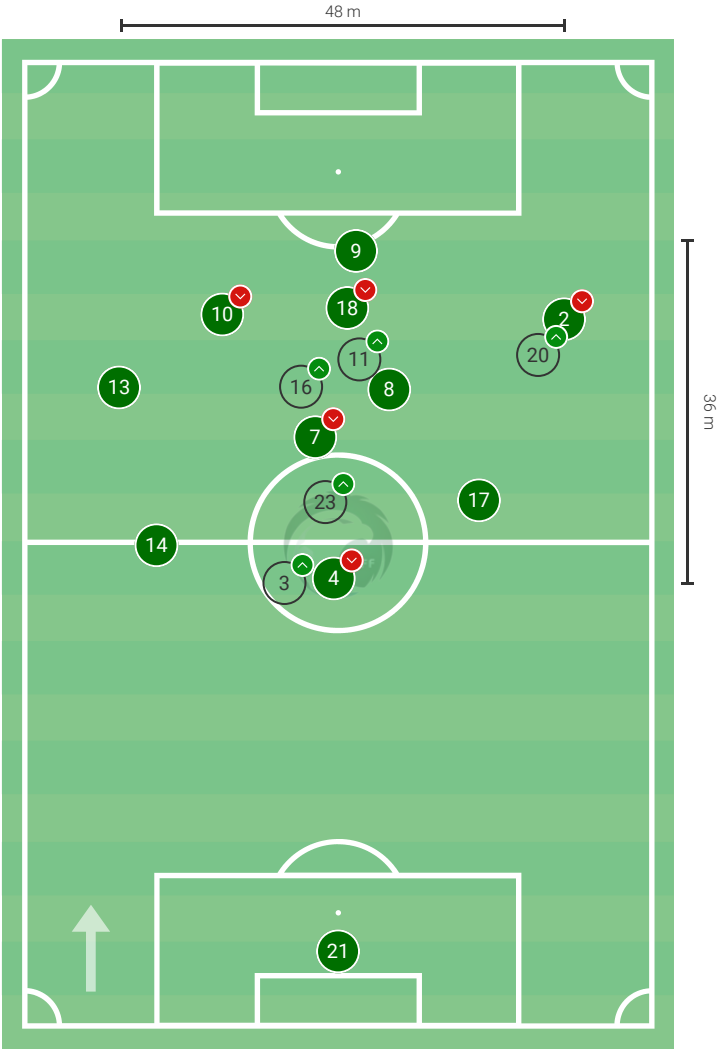
	①	Mohammed Al Rubaie
	㉒	Ahmed Al Kassar
	⑤	Ali Al Bulayhi
	⑥	Mohammed Al Burayk
	⑫	Saud Abdulhamid
	⑮	Abdullah Al Khaibari
	⑱	Abbas Al Hassan



Pakistan



Saudi Arabia




5-3-2 1' – 46'




5-3-2 46' – 70'



3-5-2 1' – 66'




3-5-2 66' – 78'



5-3-2 70' – 90+3'



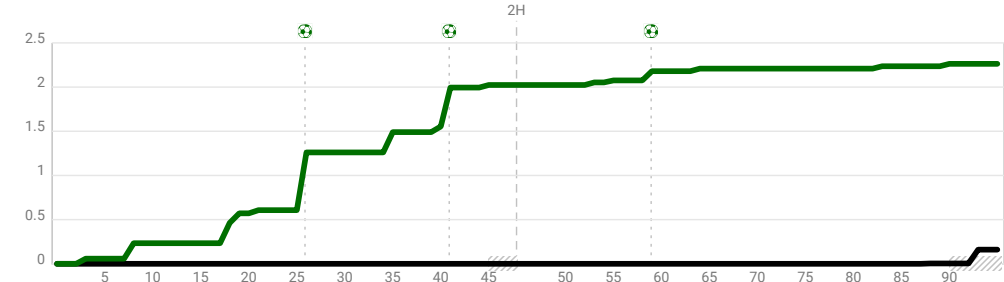
3-5-2 78' – 90+5'



Opportunities (xG)

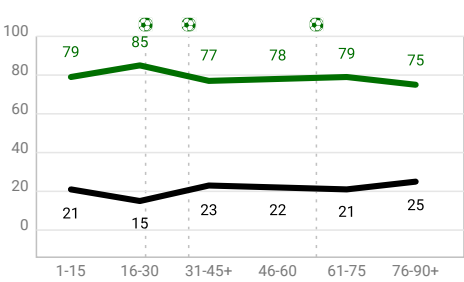
	Total	1st half	2nd half
● Pakistan	0.16	-	0.16
Imran Kayani	0.16	-	0.16
● Saudi Arabia	2.26	2.02	0.24
Firas Al Buraikan	1.35	1.32	0.03
Salem Al Dawsari	0.49	0.46	0.03
Rayan Hamidou	0.17	0.17	-

xG dynamics



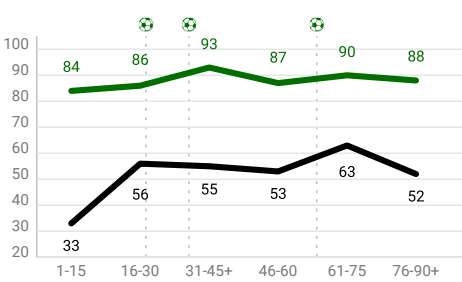
Ball possession, %

	Total	1st half	2nd half
● Pakistan	21%	20%	23%
● Saudi Arabia	79%	80%	77%



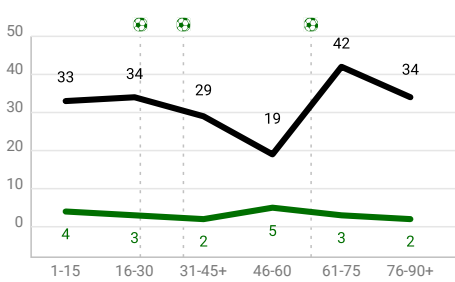
Pass accuracy, %

	Total	1st half	2nd half
● Pakistan	53%	51%	55%
● Saudi Arabia	88%	89%	88%



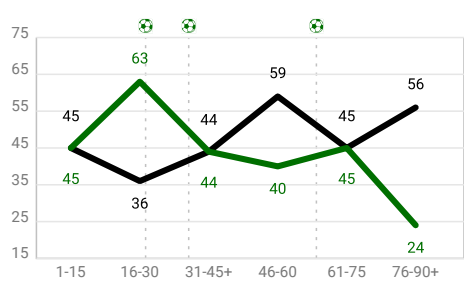
Long pass share, %

	Total	1st half	2nd half
● Pakistan	31%	31%	30%
● Saudi Arabia	3%	3%	4%



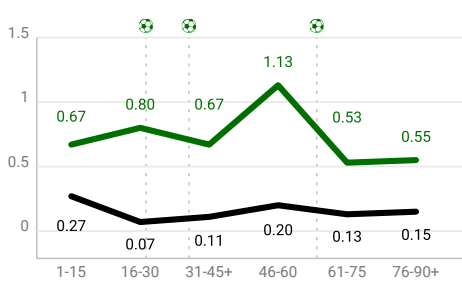
Duels win rate

	Total	1st half	2nd half
● Pakistan	47%	42%	53%
● Saudi Arabia	43%	50%	36%



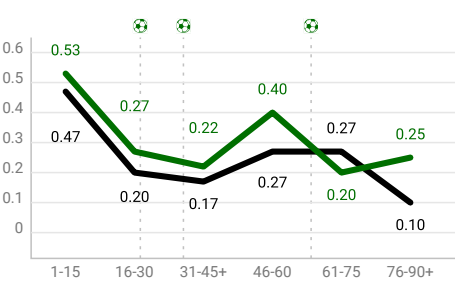
Attacks per minute

	Total	1st half	2nd half
● Pakistan	0.15	0.15	0.16
● Saudi Arabia	0.71	0.71	0.72



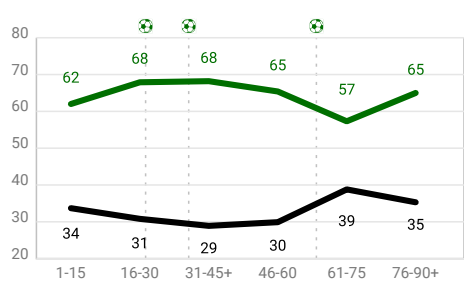
Recoveries per minute

	Total	1st half	2nd half
● Pakistan	0.23	0.27	0.2
● Saudi Arabia	0.31	0.33	0.28



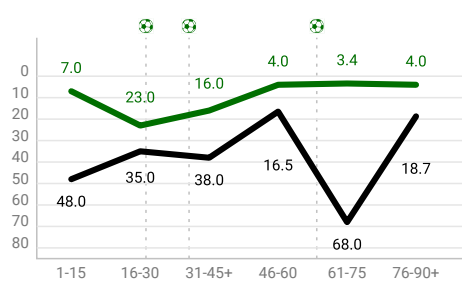
Average formation line, m

	Total	1st half	2nd half
● Pakistan	32.8	30.9	34.5
● Saudi Arabia	64.5	66.4	62.7





Pressing intensity (PPDA)



	Total	1st half	2nd half
● Pakistan	39.7	121.0	26.2
● Saudi Arabia	6.2	13.8	3.8





General

		
Goals	0	3
xG	0.16	2.26
Shots / on target	2/0	17/8
Shots on post / blocked / wide	0/1/1	0/2/7
From penalty area / on target	1/0 0%	7/4 57%
Outside penalty area / on target	1/0 0%	10/4 40%
Average shot distance (m)	24.5	17.9
Corners	0	7
Free kicks	0	1
Offsides	0	4
Fouls / suffered	3/5	5/2
Yellow / red cards	2/0	0/0



Attacks

		
Total / with shots	15/2 13%	70/17 24%
Positional attacks / with shots	10/0 0%	58/12 21%
Counterattacks	2	0
Free kicks / with shots	0	1/0 0%
Corners / with shots	0	7/3 43%



Defence

		
Sliding tackles	3	1
Interceptions	60	18
Clearances	29	10
Passes allowed per def. action (PPDA)	39.7	6.2



Transitions

		
Recoveries / low / medium / high	55/45/8/2	81/26/33/22
Opponent half recoveries	5	39
Losses / low / medium / high	105/37/41/27	95/5/13/77



Duels

		
Total duels / won	140/67 48%	140/61 44%
Offensive duels / won	27/9 33%	56/17 30%
Defensive duels / won	56/39 70%	27/18 67%
Loose ball duels / won	21/7 33%	21/5 24%
Aerial duels / won	36/12 33%	36/21 58%
Challenge intensity	3.5	6.7
Dribbles / successful	5/3 60%	20/8 40%



Possession

		
Possession %	21	79
Pure possession time	10:56	40:37
Number of possessions	93	99
Possessions reaching opponent half	20 22%	87 88%
Possessions reaching opponent penalty area	2 2%	22 22%
Average possession duration	00:07	00:24
Dead time	46:26	

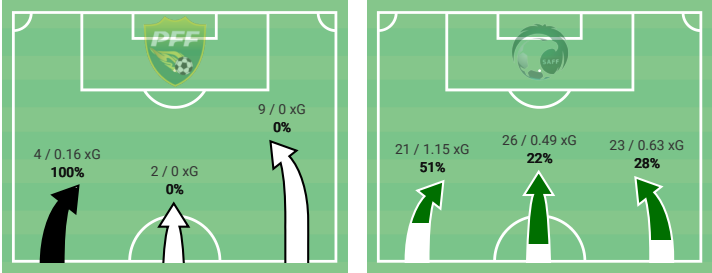
Open play possessions

		
Total	78	85
Short (0-10 sec)	61	22
Medium (10-20 sec)	12	21
Long (20-45 sec)	4	30
Very long (45+ sec)	1	12

Passes

		
Total passes / accurate	140/75 54%	772/686 89%
Forward passes / accurate	65/24 37%	237/195 82%
Back passes / accurate	19/16 84%	121/119 98%
Lateral passes / accurate	38/24 63%	266/244 92%
Progressive passes / accurate	40/9 23%	109/100 92%
Long passes / accurate	44/12 27%	28/13 46%
Passes to final third / accurate	19/4 21%	125/101 81%
Average pass to final third length (m)	51.3	21.5
Passes to penalty area / accurate	1/0 0%	44/23 52%
Smart passes / accurate	0	7/3 43%
Shot assists	0	13
Through passes / accurate	1/0 0%	8/1 13%
Crosses / accurate	0	25/7 28%
Crosses: low / high / blocked	0/0/0	2/19/4
Deep completions	0	16
Match tempo	14	19.3
Average pass length (m)	23.1	16.5

Attacks by flanks and danger level



Player	Minutes played	Goals / xG	Assists / xA	Actions / successful	Shots / on target	Passes / accurate	Crosses / accurate	Dribbles / successful	Duels / won	Losses / own half	Recoveries / opponent half	Touches in penalty area	Offsides	Yellow / Red cards
2 Mohammad Umar Hayat	98'	-	-	34/12 35%	-	19/6 32%	-	-	8/6 75%	14/6	5/0	-	-	-
6 Mamoon Moosa Khan	48'	-	-	9/5 56%	-	4/3 75%	-	-	3/1 33%	2/2	4/0	-	-	-
4 Abdullah Iqbal	98'	-	-	35/21 60%	-	16/11 69%	-	-	9/8 89%	11/9	7/0	-	-	-
3 Haseeb Khan	98'	-	-	24/12 50%	-	13/9 69%	-	-	6/3 50%	3/1	8/0	-	-	-
15 M. Fazal	96'	-	-	31/6 19%	-	10/2 20%	-	1/1 100%	9/4 44%	12/8	3/0	-	-	1/0
12 Umair Ali	48'	-	-	12/4 33%	-	3/1 33%	-	-	7/3 43%	2/1	4/1	-	-	-
8 Rahis Nabi	98'	-	-	27/11 41%	-	16/9 56%	-	-	6/1 17%	9/6	5/0	-	-	-
7 Otis Khan	98'	-	-	33/15 45%	-	13/8 62%	-	1/0 0%	12/7 58%	11/7	6/0	-	-	1/0
10 Fareed Ullah	72'	-	-	34/13 38%	-	8/6 75%	-	1/0 0%	23/7 30%	15/6	2/1	1	-	-
11 Adeel Younas	96'	-	-	31/13 42%	-	9/6 67%	-	-	19/7 37%	7/2	3/1	-	-	-
5 Waqar Ihtisham	50'	-	-	13/7 54%	-	4/2 50%	-	-	6/5 83%	2/1	3/0	-	-	-
16 Ali Uzair	50'	-	-	18/7 39%	-	9/5 56%	-	-	3/1 33%	7/3	3/2	-	-	-
9 Imran Kayani	25'	0/0.16	-	18/6 33%	2/0 0%	3/2 67%	-	2/2 100%	10/4 40%	3/1	-	1	-	-
19 Abdul Rehman	2'	-	-	-	-	-	-	-	-	-	-	-	-	-
23 M. Abdullah	2'	-	-	-	-	-	-	-	-	-	-	-	-	-

Duels

Player	Minutes played	Defensive duels / won	Offensive duels / won	Aerial duels / won	Loose ball duels / won	Shots blocked	Interceptions / Clearances	Sliding tackles / won	Fouls / suffered	Free kicks	Direct free kicks	Corners served	Throw-ins
2 Mohammad Umar Hayat	98'	7/6 86%	-	1/0 0%	-	-	5/5	-	-	-	-	-	13
6 Mamoon Moosa Khan	48'	2/1 50%	1/0 0%	-	-	-	2/1	1/1 100%	-	-	-	-	-
4 Abdullah Iqbal	98'	5/5 100%	2/2 100%	2/1 50%	-	1	12/7	-	0/1	-	-	-	-
3 Haseeb Khan	98'	4/3 75%	1/0 0%	1/0 0%	-	-	4/4	1/1 100%	-	-	-	-	-
15 M. Fazal	96'	2/1 50%	2/2 100%	1/0 0%	4/1 25%	-	8/6	-	1/1	-	-	-	5
12 Umair Ali	48'	6/3 50%	-	-	1/0 0%	-	2/0	-	-	-	-	-	-
8 Rahis Nabi	98'	3/1 33%	-	-	3/0 0%	-	9/0	-	-	-	-	-	-
7 Otis Khan	98'	7/4 57%	3/1 33%	1/1 100%	1/1 100%	1	6/0	-	2/0	-	-	-	-
10 Fareed Ullah	72'	2/2 100%	7/0 0%	13/5 38%	1/0 0%	-	1/0	-	-	-	-	-	-
11 Adeel Younas	96'	4/3 75%	5/2 40%	3/0 0%	7/2 29%	-	2/0	-	0/3	-	-	-	-
5 Waqar Ihtisham	50'	3/2 67%	-	2/2 100%	1/1 100%	1	3/2	1/1 100%	-	-	-	-	-
16 Ali Uzair	50'	1/0 0%	-	2/1 50%	-	-	3/3	-	-	-	-	-	-
9 Imran Kayani	25'	4/2 50%	2/2 100%	4/0 0%	-	-	1/1	-	-	-	-	-	-
19 Abdul Rehman	2'	-	-	-	-	-	-	-	-	-	-	-	-
23 M. Abdullah	2'	-	-	-	-	-	-	-	-	-	-	-	-

Set pieces

Passing

Player	Minutes played	Forward passes / accurate	Back passes / accurate	Lateral passes / accurate	Short + medium passes / accurate	Long passes / accurate	Progressive passes / accurate	Passes to final third / accurate	Through passes / accurate	Deep completions	Key passes	Second / third assists	Shot assists	Average pass length
2 Mohammad Umar Hayat	98'	13/3 23%	1/1 100%	2/1 50%	9/5 56%	10/1 10%	8/0 0%	2/0 0%	1/0 0%	-	-	-	-	25.3
6 Mamoon Moosa Khan	48'	1/1 100%	-	2/1 50%	4/3 75%	-	1/0 0%	-	-	-	-	-	-	9.7
4 Abdullah Iqbal	98'	6/4 67%	1/1 100%	6/4 67%	15/11 73%	1/0 0%	3/0 0%	1/0 0%	-	-	-	-	-	17.1
3 Haseeb Khan	98'	8/4 50%	1/1 100%	4/4 100%	6/6 100%	7/3 43%	2/1 50%	1/0 0%	-	-	-	-	-	24.7
15 M. Fazal	96'	6/0 0%	2/1 50%	2/1 50%	6/1 17%	4/1 25%	3/0 0%	2/0 0%	-	-	-	-	-	29.8
12 Umair Ali	48'	-	-	1/0 0%	3/1 33%	-	1/0 0%	-	-	-	-	-	-	16.4
8 Rahis Nabi	98'	8/2 25%	-	7/6 86%	13/9 69%	3/0 0%	4/0 0%	-	-	-	-	-	-	16.3
7 Otis Khan	98'	4/1 25%	4/3 75%	3/3 100%	11/8 73%	2/0 0%	3/0 0%	1/0 0%	-	-	-	-	-	18.9
10 Fareed Ullah	72'	-	3/3 100%	1/0 0%	8/6 75%	-	1/0 0%	-	-	-	-	-	-	9.9
11 Adeel Younas	96'	2/1 50%	6/5 83%	1/0 0%	8/5 63%	1/1 100%	2/1 50%	2/1 50%	-	-	-	-	-	17.5
5 Waqar Ihtisham	50'	2/1 50%	-	2/1 50%	2/1 50%	2/1 50%	2/1 50%	-	-	-	-	-	-	26.9
16 Ali Uzair	50'	3/2 67%	1/1 100%	5/2 40%	8/5 63%	1/0 0%	2/1 50%	2/0 0%	-	-	-	-	-	18.4
9 Imran Kayani	25'	1/1 100%	-	-	2/1 50%	1/1 100%	2/1 50%	1/1 100%	-	-	-	-	-	29.3
19 Abdul Rehman	2'	-	-	-	-	-	-	-	-	-	-	-	-	-
23 M. Abdullah	2'	-	-	-	-	-	-	-	-	-	-	-	-	-

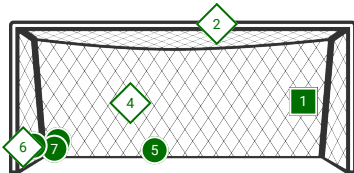
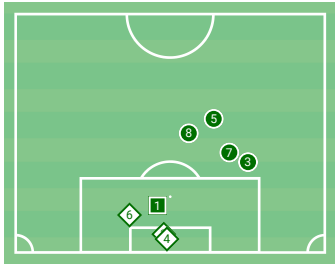
Stats









	Match	1st half	2nd half
Passes / accurate	27/16 59%	16/10 63%	11/6 55%
Passes beyond own third / accurate	25/15 60%	14/9 64%	11/6 55%
Back passes to GK	3	3	0
Shots against	8	4	4
Conceded goals	3	2	1

Shots against

 Goal
  Save
  Reflex save

SHOTS ON TARGET






#	Player	Time	xCG
1	 Firas Al Buraikan	18'	0.67
2	 Firas Al Buraikan	26'	0.86
3	 Salem Al Dawsari	40'	0.20
4	 Firas Al Buraikan	41'	0.57
5	 Mukhtar Ali	53'	0.01
6	 Musab Al Juwayr	59'	0.51
7	 Firas Al Buraikan	83'	0.03
8	 Awn Al Saluli	90'	0.11

Passes beyond own third

● Successful ■ Field player loss — Unsuccessful - - Hand pass

PASSES MAP

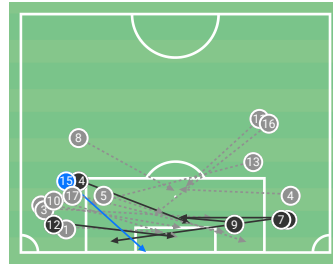


			Σ
Successful	11	4	15
⑩ Fareed Ullah	8	2	10
⑪ Adeel Younas	2	2	4
⑨ Imran Kayani	1	0	1
Unsuccessful			10

Crosses against

— Claimed - - Defender action — Opponent action

CROSSES MAP



Match	1st half	2nd half
5	2	3
1	1	0
0/0	0/0	0/0
0	0	0
2	2	0

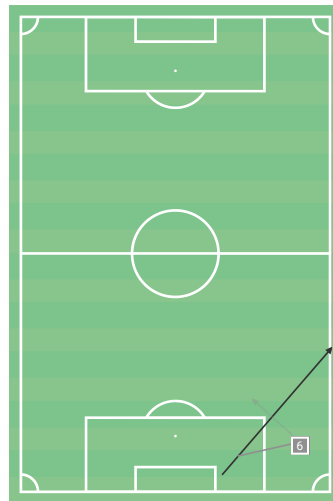
#	Player	Time	Outcome
1	2 Sultan Al Gha...	2'	Defended
2	2 Sultan Al Gha...	2'	Defended
3	2 Sultan Al Gha...	10'	Defended
4	13 Moteb Al Harbi	24'	Defended
5	2 Sultan Al Gha...	24'	Defended
6	18 Abdulrahman...	25'	Duel
7	13 Moteb Al Harbi	26'	Duel
8	8 Musab Al Ju...	28'	Defended
9	13 Moteb Al Harbi	35'	Shot
10	2 Sultan Al Gha...	36'	Defended
11	14 Hassan Kade...	38'	Defended
12	2 Sultan Al Gha...	41'	Goal
13	18 Abdulrahman...	45'	Defended
14	2 Sultan Al Gha...	54'	Duel
15	18 Abdulrahman...	65'	Claim



+ 2

Passes inside own third

● Successful ■ Field player loss — Unsuccessful - - Hand pass

PASSES MAP



			Σ
Successful	0	1	1
⑥ Mamoon Moosa Khan	0	1	1
Unsuccessful		1	

Player	Minutes played	Goals / xG	Assists / xA	Actions / successful	Shots / on target	Passes / accurate	Crosses / accurate	Dribbles / successful	Duels / won	Losses / own half	Recoveries / opponent half	Touches in penalty area	Offsides	Yellow / Red cards
3 Awn Al Saluli	29'	0/0.03	-	26/19 73%	1/1 100%	19/17 89%	-	-	5/1 20%	2/0	4/1	-	-	-
23 Mohamed Kanno	29'	-	-	44/38 86%	-	42/37 88%	-	-	2/1 50%	5/0	-	-	-	-
11 Abdullah Al Hamdan	29'	-	-	17/11 65%	-	9/8 89%	-	-	7/3 43%	3/0	2/1	-	-	-
16 Sami Al Naji	17'	-	0/0.03	16/14 88%	-	14/14 100%	-	-	2/0 0%	-	2/2	2	-	-
20 Marwan Al Sahafi	17'	-	-	13/11 85%	-	11/11 100%	-	-	1/0 0%	-	1/1	-	-	-
2 Sultan Al Ghannam	80'	-	1/0.44	69/50 72%	-	56/45 80%	9/3 33%	1/1 100%	11/5 45%	9/0	4/2	2	1	-
4 Ali Lajami	69'	-	0/0.06	60/55 92%	-	54/51 94%	-	-	4/3 75%	3/0	6/1	-	-	-
13 Moteb Al Harbi	98'	-	0/0.91	85/57 67%	-	68/54 79%	5/2 40%	4/1 25%	13/3 23%	13/1	5/1	4	1	-
14 Hassan Kadesh	98'	-	-	121/100 83%	-	86/79 92%	1/0 0%	1/0 0%	29/20 69%	13/5	26/10	-	-	-
17 Rayan Hamidou	98'	0/0.17	-	97/86 89%	1/0 0%	83/80 96%	-	-	9/4 44%	3/0	11/5	1	-	-
7 Mukhtar Ali	69'	0/0.02	0/0.27	85/72 85%	1/1 100%	75/68 91%	-	3/2 67%	5/3 60%	5/1	8/5	1	-	-
8 Musab Al Juwayr	98'	1/0.16	0/0.17	116/97 84%	3/1 33%	105/92 88%	5/1 20%	1/0 0%	7/3 43%	13/0	5/5	6	-	-
10 Salem Al Dawsari	80'	0/0.49	0/0.03	96/68 71%	6/1 17%	72/63 88%	1/0 0%	5/1 20%	15/4 27%	13/0	3/3	3	1	-
18 Abdulrahman Ghareeb	69'	0/0.04	1/0.10	57/45 79%	1/0 0%	49/41 84%	4/1 25%	3/2 67%	7/4 57%	9/0	-	2	-	-
9 Firas Al Buraikan	98'	2/1.35	0/0.03	40/30 75%	4/4 100%	25/22 88%	-	1/1 100%	8/4 50%	4/0	2/2	4	1	-

Duels

Player	Minutes played	Defensive duels/ won	Offensive duels/ won	Aerial duels / won	Loose ball duels / won	Shots blocked	Interceptions / Clearances	Sliding tackles / won	Fouls / suffered	Set pieces			
3 Awn Al Saluli	29'	-	3/1 33%	-	2/0 0%	-	1/0	-	-	Free kicks	Direct free kicks	Corners served	Throw-ins
23 Mohamed Kanno	29'	-	1/1 100%	1/0 0%	-	-	-	-	-	-	-	-	-
11 Abdullah Al Hamdan	29'	3/2 67%	2/1 50%	2/0 0%	-	-	-	-	1/1	-	-	-	-
16 Sami Al Naji	17'	1/0 0%	1/0 0%	-	-	-	-	-	-	-	-	-	-
20 Marwan Al Sahafi	17'	1/0 0%	-	-	-	-	-	-	1/0	-	-	-	1
2 Sultan Al Ghannam	80'	2/2 100%	2/1 50%	3/1 33%	4/1 25%	-	2/1	-	0/1	-	-	-	7
4 Ali Lajami	69'	1/1 100%	1/1 100%	1/1 100%	1/0 0%	-	1/0	1/1 100%	-	-	-	-	2
13 Moteb Al Harbi	98'	-	8/1 13%	4/2 50%	1/0 0%	-	2/3	-	1/0	-	-	-	12
14 Hassan Kadesh	98'	5/5 100%	2/0 0%	15/13 87%	7/2 29%	-	1/5	-	1/0	-	-	-	4
17 Rayan Hamidou	98'	3/1 33%	1/0 0%	3/3 100%	2/0 0%	-	3/0	-	1/0	-	-	-	2
7 Mukhtar Ali	69'	1/1 100%	3/2 67%	1/0 0%	-	-	5/0	-	-	-	-	-	-
8 Musab Al Juwayr	98'	1/1 100%	2/1 50%	2/0 0%	2/1 50%	-	-	-	-	1	-	7	1
10 Salem Al Dawsari	80'	2/1 50%	12/3 25%	1/0 0%	-	-	2/0	-	-	-	-	-	2
18 Abdulrahman Ghareeb	69'	1/1 100%	4/2 50%	1/0 0%	1/1 100%	-	-	-	-	-	-	-	-
9 Firas Al Buraikan	98'	1/1 100%	5/2 40%	2/1 50%	-	-	1/0	-	-	-	-	-	-

Passing

Player	Minutes played	Forward passes / accurate	Back passes / accurate	Lateral passes / accurate	Short + medium passes / accurate	Long passes / accurate	Progressive passes / accurate	Passes to final third / accurate	Through passes / accurate	Deep completions	Key passes	Second / third assists	Shot assists	Average pass length
3 Awn Al Saluli	29'	9/8 89%	-	8/8 100%	19/17 89%	-	4/4 100%	3/2 67%	-	-	-	-	-	21.1
23 Mohamed Kanno	29'	15/12 80%	3/3 100%	18/18 100%	40/37 93%	2/0 0%	6/6 100%	9/5 56%	-	-	-	-	-	19.8
11 Abdullah Al Hamdan	29'	2/1 50%	3/3 100%	2/2 100%	9/8 89%	-	1/1 100%	1/1 100%	-	-	-	-	-	12.3
16 Sami Al Naji	17'	3/3 100%	5/5 100%	2/2 100%	14/14 100%	-	1/1 100%	2/2 100%	-	1	-	-	1	10.9
20 Marwan Al Sahafi	17'	1/1 100%	7/7 100%	3/3 100%	11/11 100%	-	1/1 100%	2/2 100%	-	-	-	-	-	12.1
2 Sultan Al Ghannam	80'	10/8 80%	18/18 100%	18/13 72%	44/40 91%	4/3 75%	7/7 100%	4/3 75%	1/0 0%	2	1	1/0	1	18.2
4 Ali Lajami	69'	21/18 86%	-	32/32 100%	51/50 98%	3/1 33%	14/13 93%	11/8 73%	-	1	-	-	1	23.9
13 Moteb Al Harbi	98'	8/4 50%	23/22 96%	12/8 67%	62/52 84%	2/0 0%	4/3 75%	1/0 0%	-	2	2	-	4	13.8
14 Hassan Kadesh	98'	46/40 87%	1/1 100%	30/29 97%	81/76 94%	4/3 75%	20/18 90%	35/30 86%	-	1	-	-	-	16.7
17 Rayan Hamidou	98'	32/29 91%	8/8 100%	34/34 100%	83/80 96%	-	11/11 100%	17/15 88%	2/0 0%	-	-	-	-	16.9
7 Mukhtar Ali	69'	22/20 91%	4/4 100%	39/35 90%	72/67 93%	3/1 33%	17/15 88%	16/12 75%	1/0 0%	1	1	0/1	2	19.7
8 Musab Al Juwayr	98'	28/20 71%	12/12 100%	39/35 90%	95/89 94%	6/3 50%	11/11 100%	16/14 88%	2/0 0%	2	-	-	1	15.5
10 Salem Al Dawsari	80'	17/14 82%	15/15 100%	19/17 89%	68/61 90%	3/2 67%	5/4 80%	4/4 100%	-	2	-	1/0	1	13.3
18 Abdulrahman Ghareeb	69'	14/11 79%	9/9 100%	9/7 78%	44/40 91%	1/0 0%	6/5 83%	4/3 75%	2/1 50%	3	1	0/1	1	13.5
9 Firas Al Buraikan	98'	5/2 40%	13/12 92%	1/1 100%	25/22 88%	-	1/0 0%	-	-	1	-	-	1	9.3

Stats

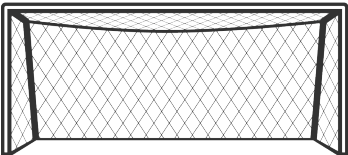
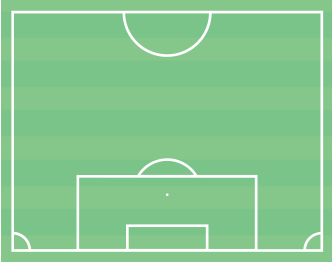
	Match	1st half	2nd half
Passes / accurate	10/8 80%	5/4 80%	5/4 80%
Passes beyond own third / accurate	4/2 50%	2/1 50%	2/1 50%
Back passes to GK	3	2	1
Shots against	0	0	0
Conceded goals	0	0	0

	Match	1st half	2nd half
Saves	0	0	0
Reflex saves	0	0	0
Conceded penalty goals / saved	0/0	0/0	0/0
Aerial duels / won	0	0	0
Exits	0	0	0

Shots against

◆ Goal ○ Save □ Reflex save

SHOTS ON TARGET

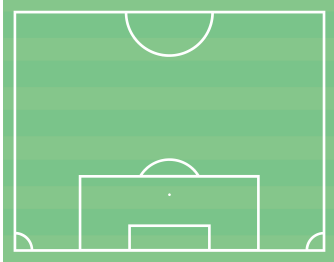


#	Player	Time	xCG
---	--------	------	-----

Crosses against

— Claimed - - Defender action — Opponent action

CROSSES MAP

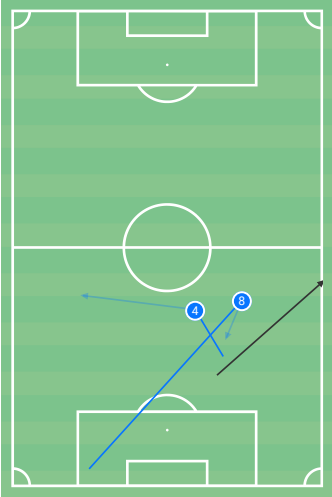


#	Player	Time	Outcome
---	--------	------	---------

Passes beyond own third

● Successful ■ Field player loss — Unsuccessful - - Hand pass

PASSES MAP

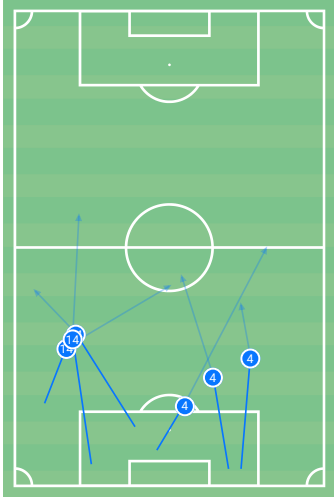


	Successful	Field player loss	Unsuccessful	Hand pass	Σ
8 Musab Al Juwayr	1	0	1		
4 Ali Lajami	1	0	1		
Unsuccessful			2		

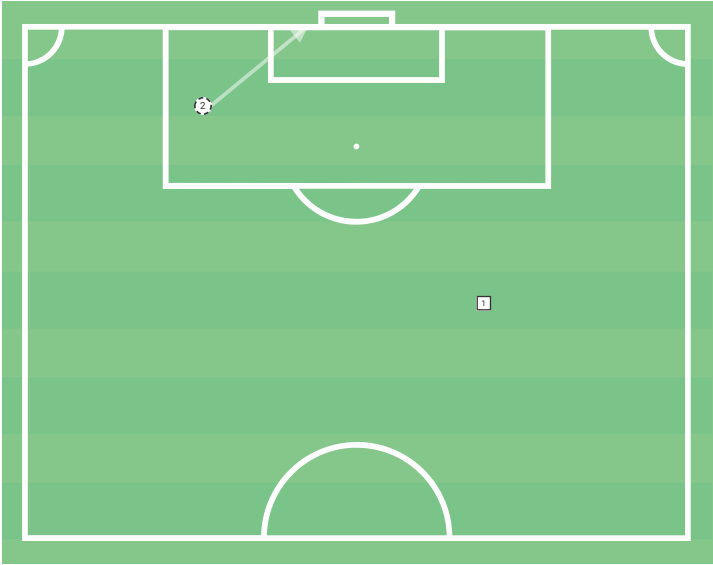
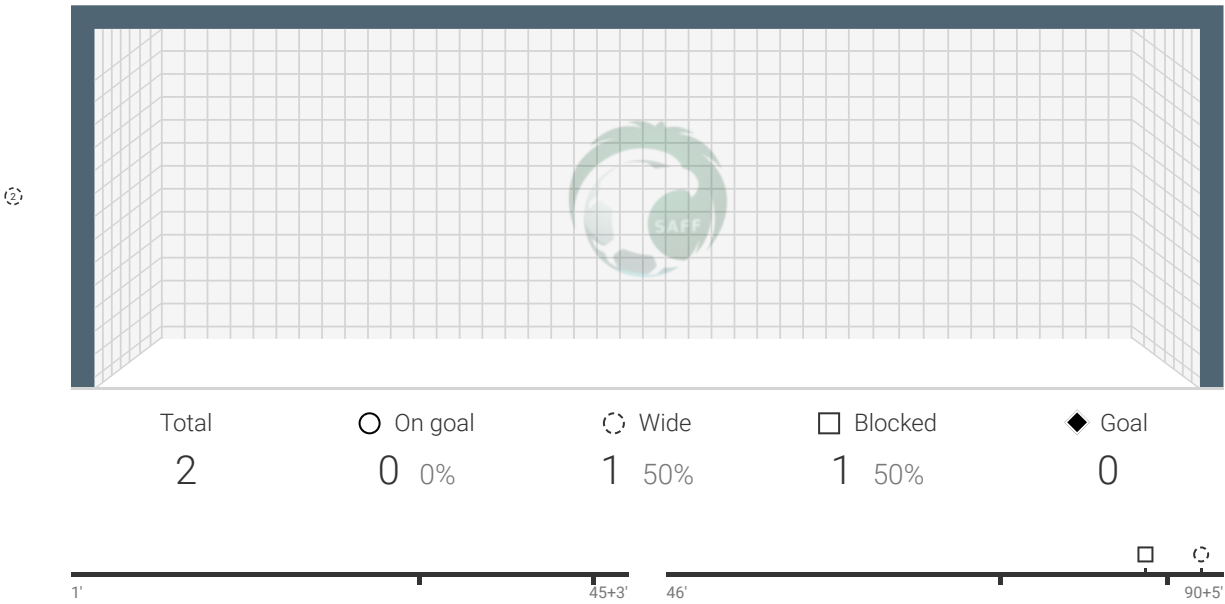
Passes inside own third

● Successful ■ Field player loss — Unsuccessful - - Hand pass

PASSES MAP

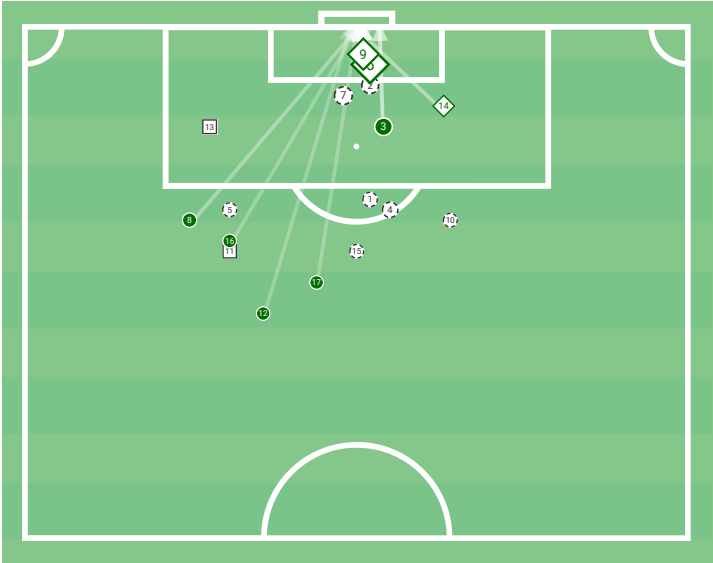
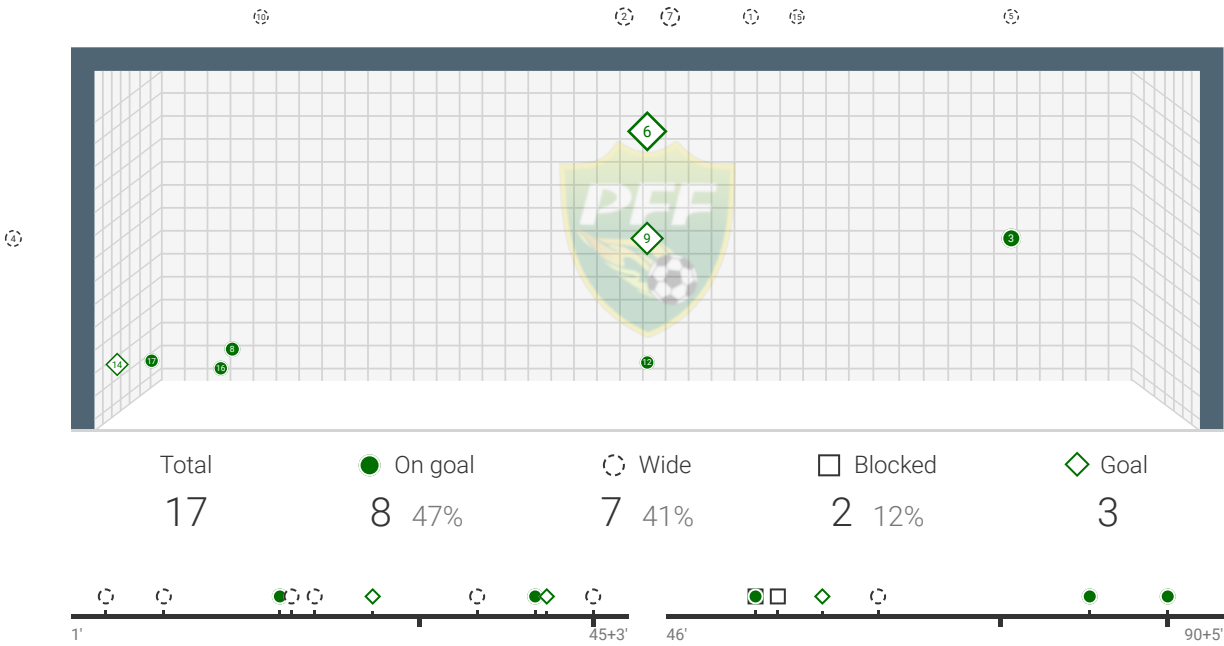


	Successful	Field player loss	Unsuccessful	Hand pass	Σ
14 Hassan Kadesh	3	0	3		
4 Ali Lajami	3	0	3		



#	Player	Time	Shot type	xG*	PsxG*
1	9 Imran Kayani	88'	Left foot	<0.01	-
2	9 Imran Kayani	90+3'	Left foot	0.16	-
Total xG:				0.16	0

* dataglossary.wyscout.com/xg

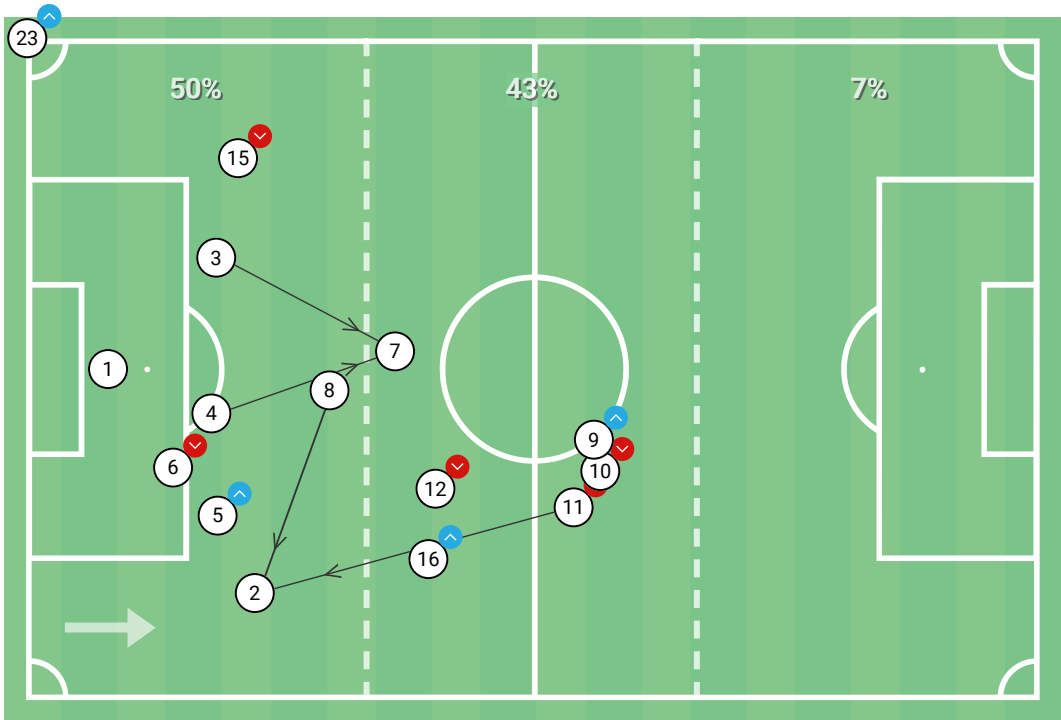


#	Player	Time	Shot type	xG*	PsxG*
1	10 Salem Al Dawsari	3'	Right foot	0.06	-
2	17 Rayan Hamidou	8'	Head, after corner	0.17	-
3	9 Firas Al Buraikan	18'	Right foot, after corner	0.23	0.67
4	10 Salem Al Dawsari	19'	Left foot	0.11	-
5	18 Abdulrahman Ghareeb	21'	Right foot	0.04	-
6	9 Firas Al Buraikan	26'	Left foot	0.65	0.86
7	10 Salem Al Dawsari	35'	Left foot	0.23	-
8	10 Salem Al Dawsari	40'	Right foot	0.06	0.20
9	9 Firas Al Buraikan	41'	Head	0.44	0.57
10	8 Musab Al Juwayr	45'	Left foot	0.03	-
11	10 Salem Al Dawsari	53'	Right foot	<0.01	-
12	7 Mukhtar Ali	53'	Right foot	0.02	0.01
13	8 Musab Al Juwayr	55'	Right foot	0.02	-
14	8 Musab Al Juwayr	59'	Right foot	0.10	0.51
15	10 Salem Al Dawsari	64'	Left foot	0.03	-
16	9 Firas Al Buraikan	83'	Left foot, after corner	0.03	0.03
17	3 Awn Al Saluli	90'	Right foot, after corner	0.03	0.11
Total xG:				2.26	2.97

* dataglossary.wyscout.com/xg

Shows only combinations with more than 3 passes in one direction.

Dot size corresponds to the number of touches.

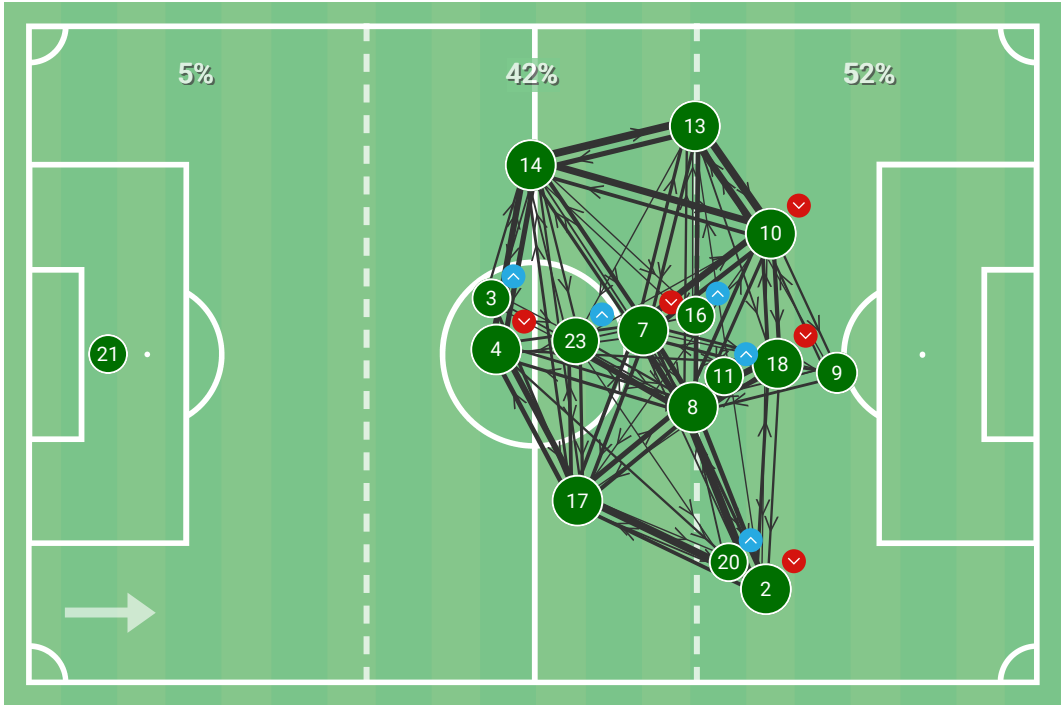


Color intensity indicates the most frequent pass combinations.

→	①	⑮	③	④	②	⑧	⑦	⑪	⑩	⑫	⑥	⑤	⑯	⑨	⑰	⑳	㉓
① Y. Butt								2	2		1						5
⑮ M. Fazal (96')			1						1								2
③ Haseeb Khan		1		1		1	3	1	1					1			9
④ Abdullah Iqbal	1	1			2	2	3						1				10
② Mohammad Umar H...	1					1	1	1					1	1			6
⑧ Rahis Nabi					4		1		2		1	1					9
⑦ Otis Khan		1	2		1	2			1					1			8
⑪ Adeel Younas (96')					3	2								1			6
⑩ Fareed Ullah (72')		1				1	1	1				1					5
⑫ Umair Ali (48')									1								1
⑥ Mamoon Moosa Kh...	1			1					1								3
⑤ Waqar Ihtisham (50')				1				1									2
⑯ Ali Uzair (50')		1			1		2				1						5
⑨ Imran Kayani (25')							1	1									2
⑰ Abdul Rehman (2')																	0
㉓ M. Abdullah (2')																	0
	3	5	3	3	10	10	10	9	9	0	1	3	3	4	0	0	

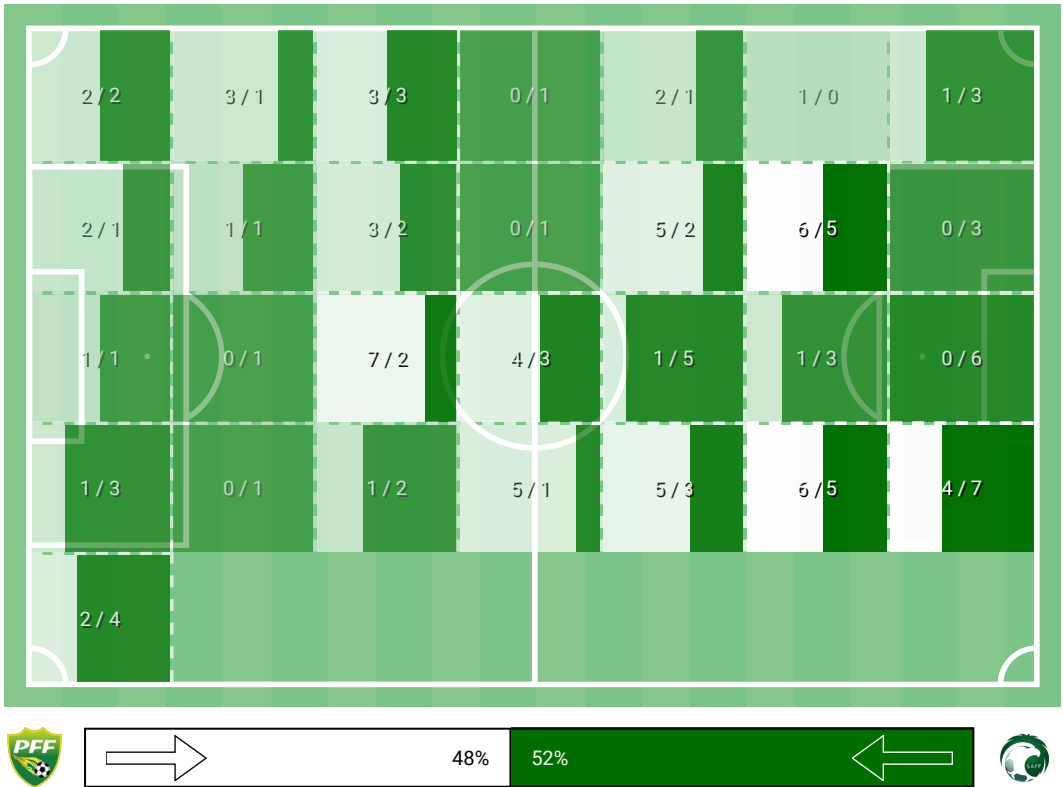
Shows only combinations with more than 3 passes in one direction.

Dot size corresponds to the number of touches.



Color intensity indicates the most frequent pass combinations.

→	21	13	14	4	17	2	7	10	8	9	18	3	23	11	20	16	
21 Mohammed Al Owais			2	2													4
13 Moteb Al Harbi			11	1		1	6	16	10	2	4		3				54
14 Hassan Kadesh	1	20		11	5		9	15	2	2	1	4	5	1		3	79
4 Ali Lajami (69')		2	13		13	4	6	2	6		5						51
17 Rayan Hamidou	2	1	6	10		20	8	1	11		3	7	8		3		80
2 Sultan Al Ghannam (...)		3			8		4	1	19	2	7			1			45
7 Mukhtar Ali (69')		7	7	4	8	7		14	11	2	6						66
10 Salem Al Dawsari (8...)		14	8	1	3	3	10		7	5	9		2				62
8 Musab Al Juwayr		5	4	7	9	10	13	8		4	14		13	1	1	2	91
9 Firas Al Buraikan		3	1	1		1	1	5	6		1			1		1	21
18 Abdulrahman Ghare...		2	1		1	5	7	8	10	6							40
3 Awn Al Saluli (29')			5		2	1		1	4				3	1			17
23 Mohamed Kanno (2...)		1	4		7	2		3	5	2		3		2	3	4	36
11 Abdullah Al Hamdan...			1		1							1	1		2	1	7
20 Marwan Al Sahafi (1...)					4				4					2		1	11
16 Sami Al Naji (17')		3	3		1				2	1			1	2	1		14
	3	61	66	37	62	54	64	74	97	26	50	15	36	11	10	12	



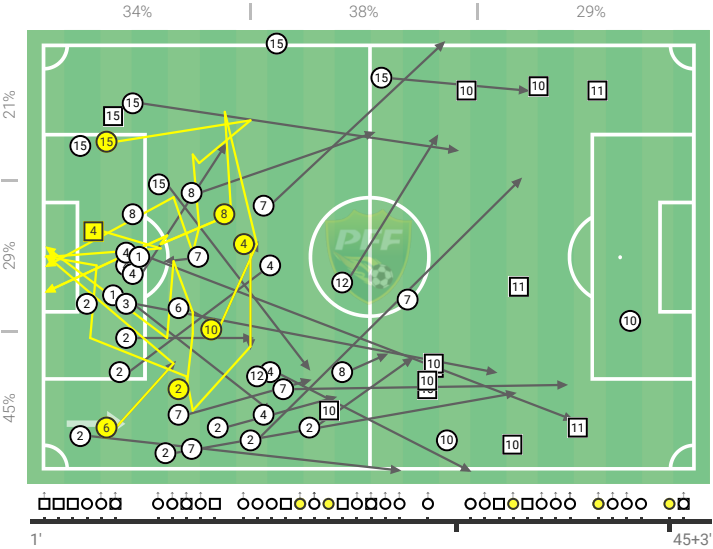
	● SAUDI ARABIA														
	13	14	4	17	2	7	10	8	9	18	3	23	11	20	16
○ PAKISTAN															
15 M. Fazal (96')					5			1		1			1		8
3 Haseeb Khan			1			1	1	3							6
4 Abdullah Iqbal						2	1					2		1	6
2 Mohammad Umar Hayat	4	1				1		1							7
8 Rahis Nabi			1		1	1	1			1					5
7 Otis Khan				1		2	1	1	2			2		1	10
11 Adeel Younas (96')	1	7	2	4		1	1			1					17
10 Fareed Ullah (72')	2	14	1		3						1				21
12 Umair Ali (48')	2				2	1			1						6
6 Mamoon Moosa Khan (48')						2			1						3
5 Waqar Ihtisham (50')						1	1		1			2			5
16 Ali Uzair (50')		1			1	1									3
9 Imran Kayani (25')	1	3		2						2	1				9
	10	26	3	8	9	5	13	6	5	6	4	2	6	1	2

Pakistan

Player	Last 5 matches	
10 Fareed Ullah	15	16.3
2 Mohammad Umar Hayat	14	9.4
15 M. Fazal	12	11.3
7 Otis Khan	11	11.3
Total	105	98.2

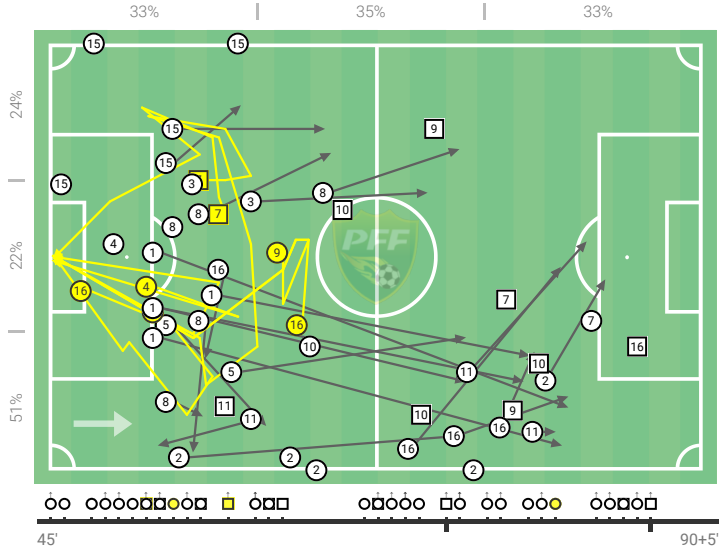
○→ Pass □ Ground duel ○ Other ● Loss leading to opponent shot

1ST HALF



Losses type	
Forward pass	34
Ground duel	23
Lateral or back pass	15
Other	33

2ND HALF

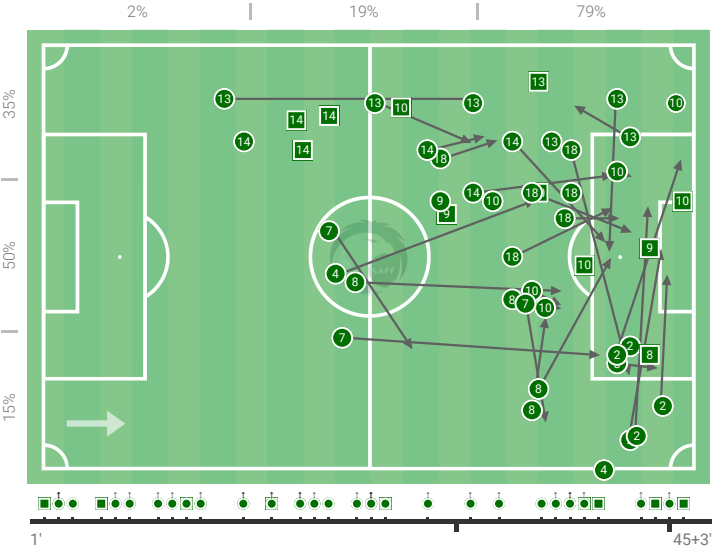


Saudi Arabia

Player	Last 5 matches	
10 Salem Al Dawsari	13	9.2
8 Musab Al Juwayr	13	9.2
13 Moteb Al Harbi	13	8.6
14 Hassan Kadesh	13	5.0
Total	95	90.8

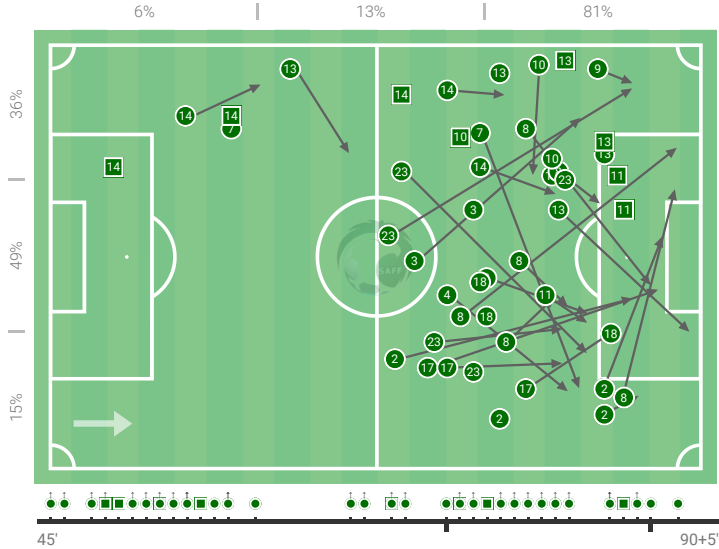
●→ Pass ■ Ground duel ■→ Cross ● Other

1ST HALF



Losses type	
Forward pass	36
Ground duel	19
Lateral or back pass	18
Cross	1
Other	21

2ND HALF

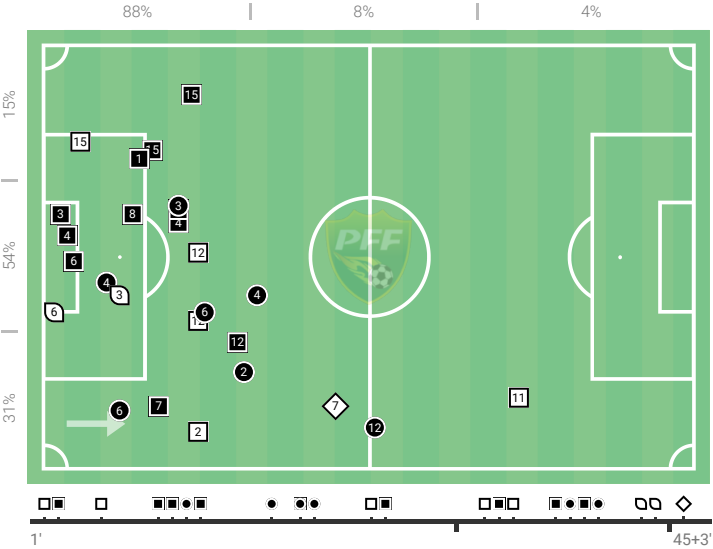


Pakistan

Player	Last 5 matches	
③ Haseeb Khan	8	6.5
④ Abdullah Iqbal	7	11.1
⑦ Otis Khan	6	5.0
② Mohammad Umar Hayat	5	5.5
Total	55	64.3

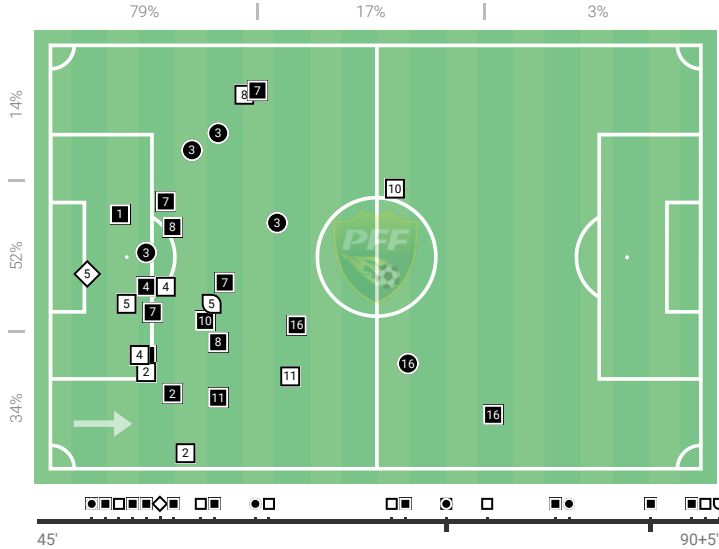
■ Interception □ Ground duel ● Positioning □ Sliding tackle ◇ Aerial duel

1ST HALF



Recoveries type	
Interception	25
Ground duel	13
Positioning	12
Sliding tackle	3
Aerial duel	2

2ND HALF

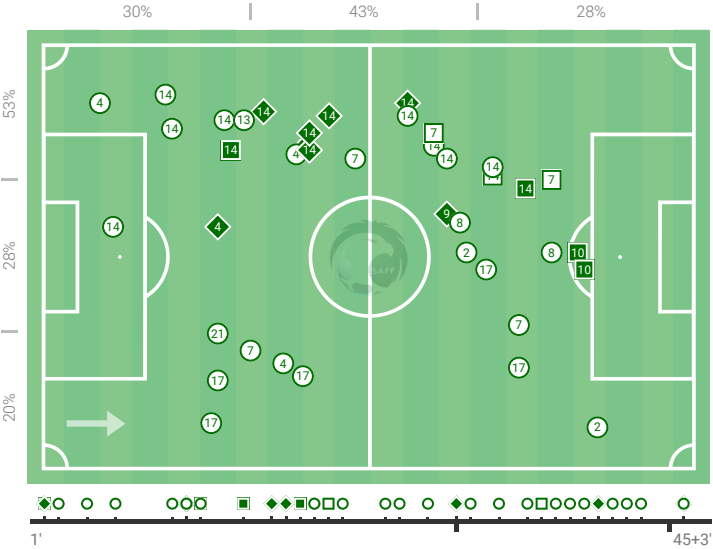


Saudi Arabia

Player	Last 5 matches	
⑭ Hassan Kadesh	26	11.8
⑰ Rayan Hamidou	11	9.9
⑦ Mukhtar Ali	8	7.3
④ Ali Lajami	6	7.5
Total	81	72.3

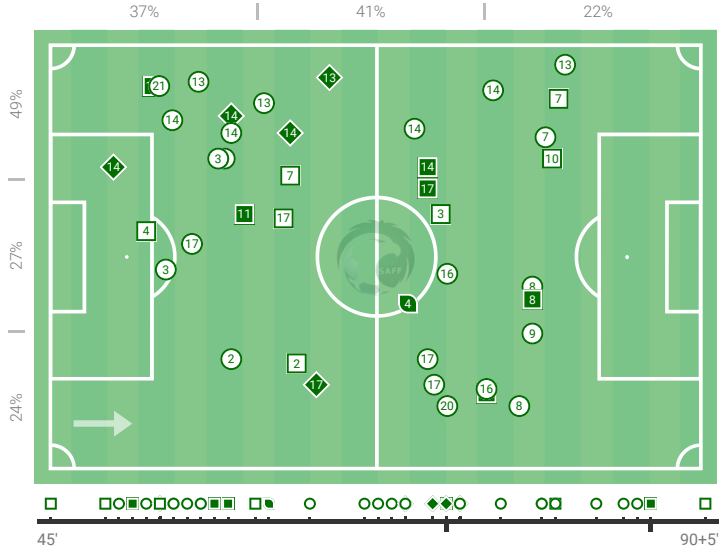
○ Positioning ◆ Aerial duel ■ Ground duel □ Interception ● Sliding tackle

1ST HALF



Recoveries type	
Positioning	47
Aerial duel	13
Ground duel	10
Interception	10
Sliding tackle	1

2ND HALF

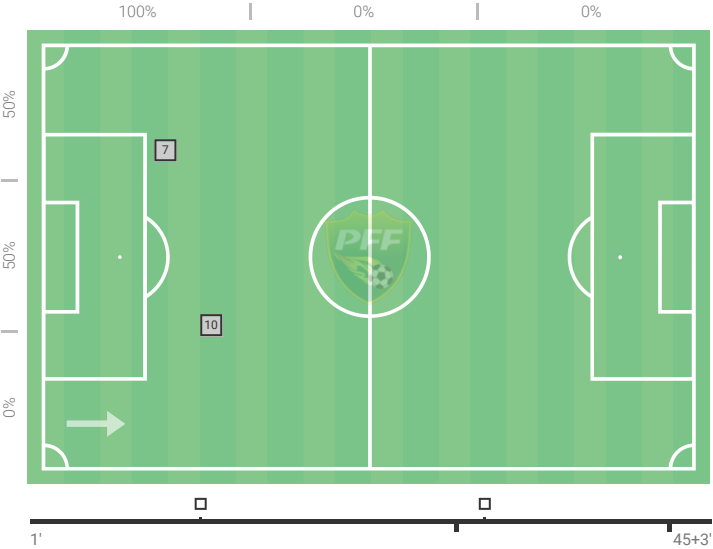


Pakistan

Player			Last 5 matches	
9	Imran Kayani	2/2 100%	2.1	71%
10	Fareed Ullah	1/0 0%	1.6	
7	Otis Khan	1/0 0%	3.5	33%
15	M. Fazal	1/1 100%	0.9	100%
Total		5/3 60%	14.6	53%

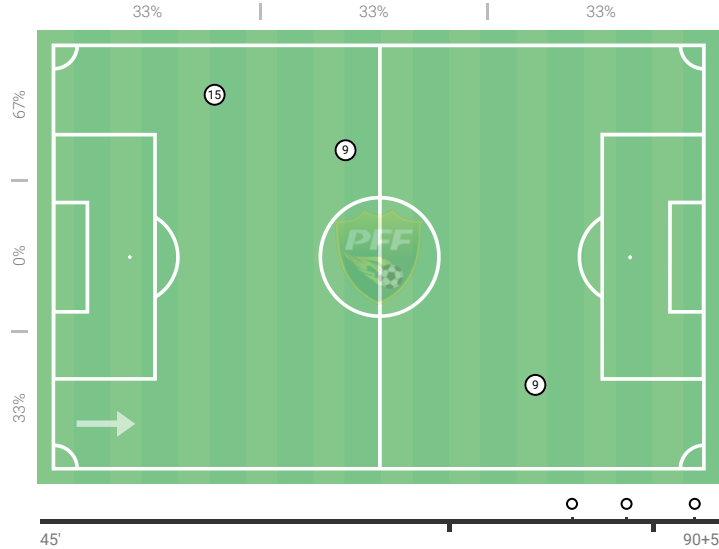
○ Successful □ Unsuccessful

1ST HALF



Player		Rayan Hamidou		Abdulrahman Ghareeb		Hassan Kadesh	
9	Imran Kayani	1/1 100%	-	-	-	-	-
10	Fareed Ullah	-	-	-	-	1/0	
7	Otis Khan	-	1/1 100%	-	-	-	
15	M. Fazal	-	-	-	-	-	
Total		1/1	1/1	1/1	1/0		

2ND HALF

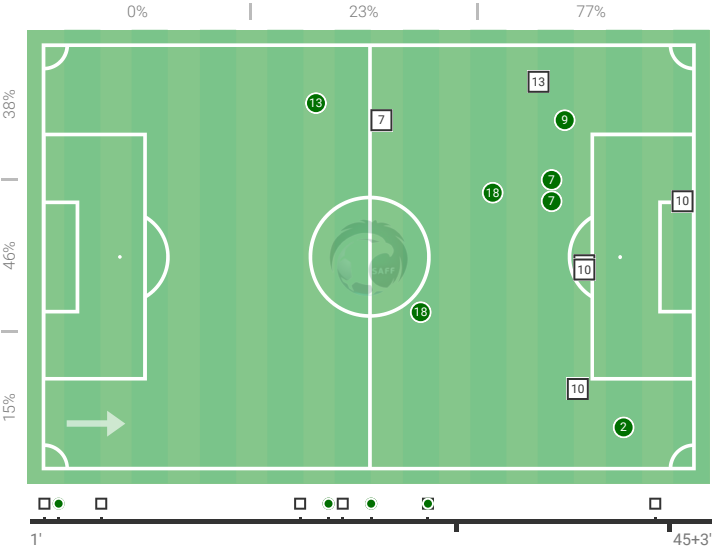


Saudi Arabia

Player			Last 5 matches	
10	Salem Al Dawsari	5/1 20%	5.6	54%
13	Moteb Al Harbi	4/1 25%	1.5	44%
7	Mukhtar Ali	3/2 67%	1.8	50%
18	Abdulrahman Ghareeb	3/2 67%	5.1	47%
Total		19/8 42%	19.2	51%

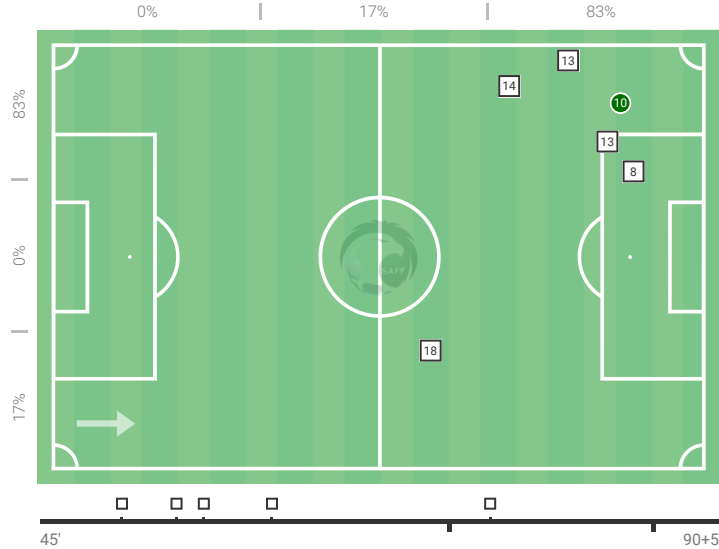
● Successful □ Unsuccessful

1ST HALF



Player		Umair Ali		Mohammad Umar Hayat		Mamoon Moosa Khan		Rahis Nabi	
10	Salem Al Dawsari	-	-	-	1/0	1/1 100%			
13	Moteb Al Harbi	1/1 100%	3/0	-	-	-			
7	Mukhtar Ali	2/2 100%	-	-	-	1/1 100%			
18	Abdulrahman Ghareeb	1/1 100%	-	1/1 100%	-	-			
Total		4/4	4/1	2/1	2/2				

2ND HALF



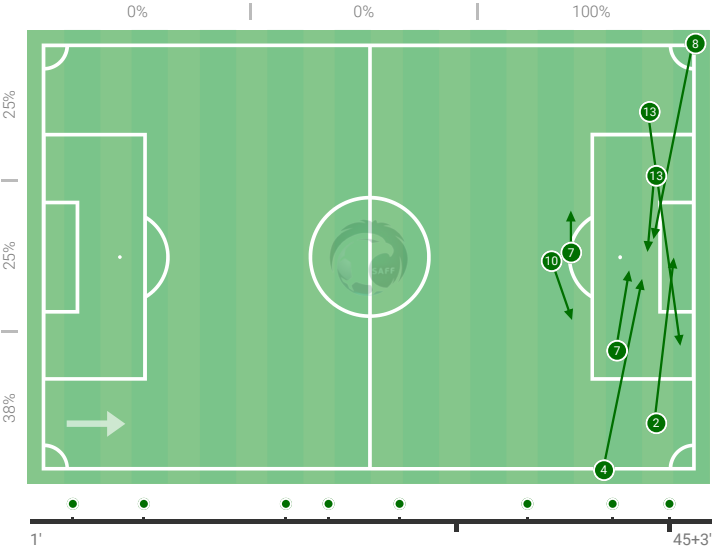


Saudi Arabia

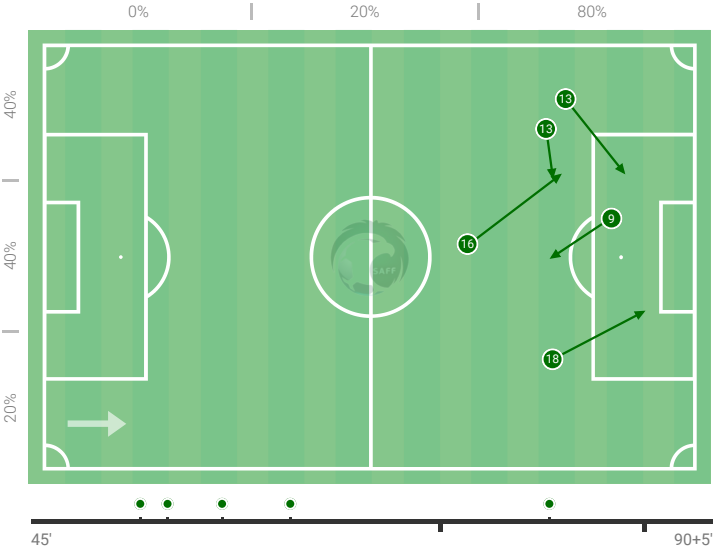
Player		Last 5 matches
13 Moteb Al Harbi	4	1.2
7 Mukhtar Ali	2	0.9
4 Ali Lajami	1	0.4
8 Musab Al Juwayr	1	0.3
Total	13	7.1

Player	Firas Al Buraikan	Sultan Al Ghannam	Salem Al Dawsari	Musab Al Juwayr
13 Moteb Al Harbi	-	1/1 100%	2/2 100%	1/1 100%
7 Mukhtar Ali	1/1 100%	-	-	-
4 Ali Lajami	-	-	-	1/1 100%
8 Musab Al Juwayr	-	-	-	-
Total	3/3	1/1	3/3	4/4

1ST HALF



2ND HALF

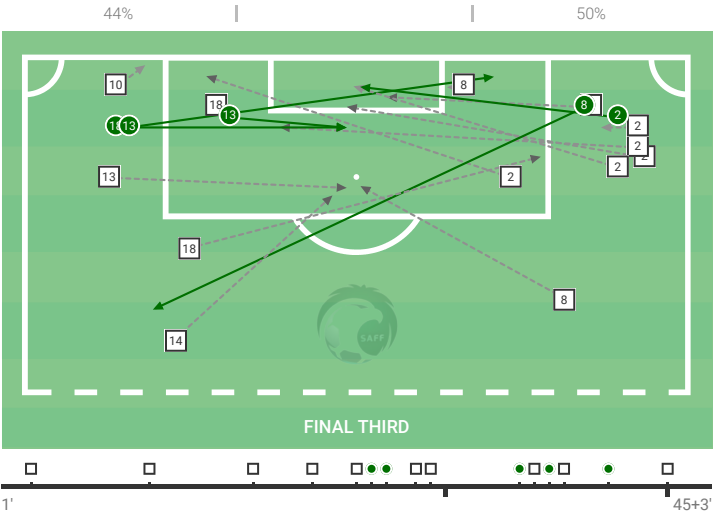


Saudi Arabia

Player	Last 5 matches		
2 Sultan Al Ghannam	9/3	33%	4.6
8 Musab Al Juwayr	5/1	20%	3.0
13 Moteb Al Harbi	5/2	40%	2.4
18 Abdulrahman Ghareeb	4/1	25%	1.9
Total	25/7	28%	11.6 39%

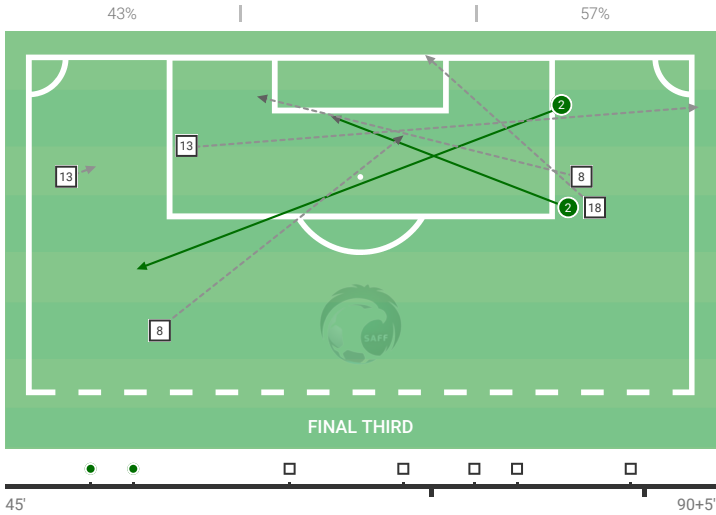
● Successful □ Unsuccessful

1ST HALF



Player	Firas Al Buraikan	Abdulrahman Ghareeb	Sultan Al Ghannam	Salem Al Dawsari
2 Sultan Al Ghannam	1/1 100%	1/1 100%	-	-
8 Musab Al Juwayr	-	1/1 100%	-	-
13 Moteb Al Harbi	-	-	1/1 100%	1/1 100%
18 Abdulrahman Ghareeb	1/1 100%	-	-	-
Total	2/2	2/2	1/1	1/1

2ND HALF

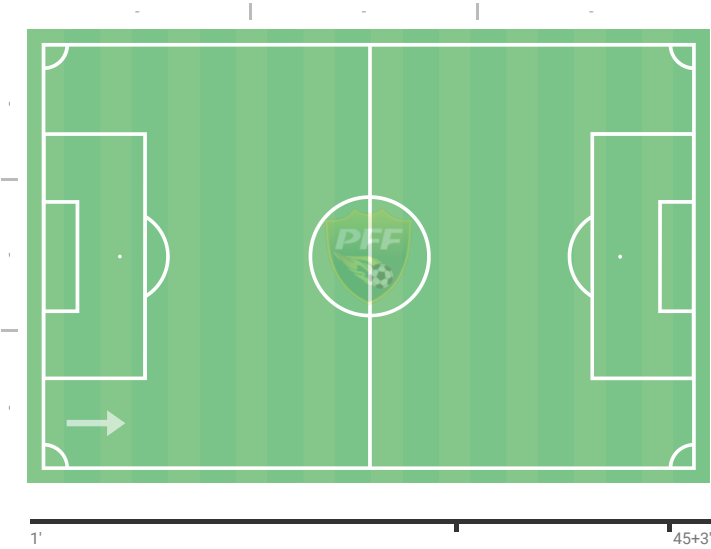


Pakistan

Player	Last 5 matches	
7 Otis Khan	2	1.6
15 M. Fazal	1	0.9
Total	3	7.7

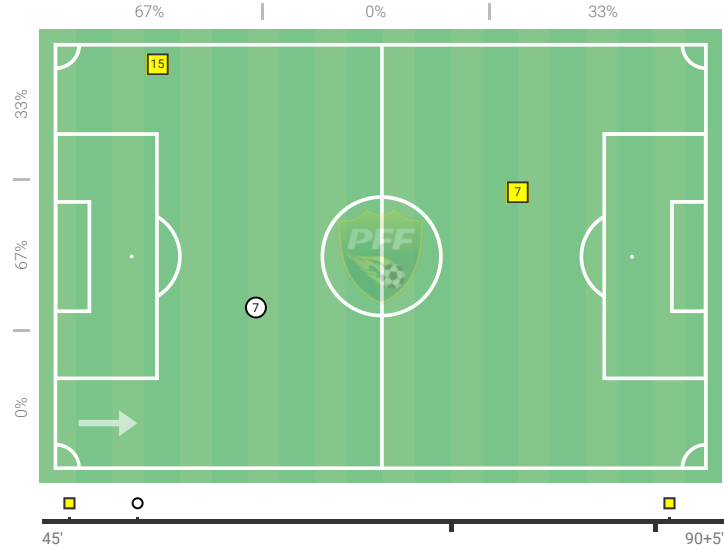
Regular foulYellow card

1ST HALF



Player	Abdullah Al Hamdan	Sultan Al Ghannam
7 Otis Khan	1/0	-
15 M. Fazal	-	1/0
Total	1/0	1/0

2ND HALF

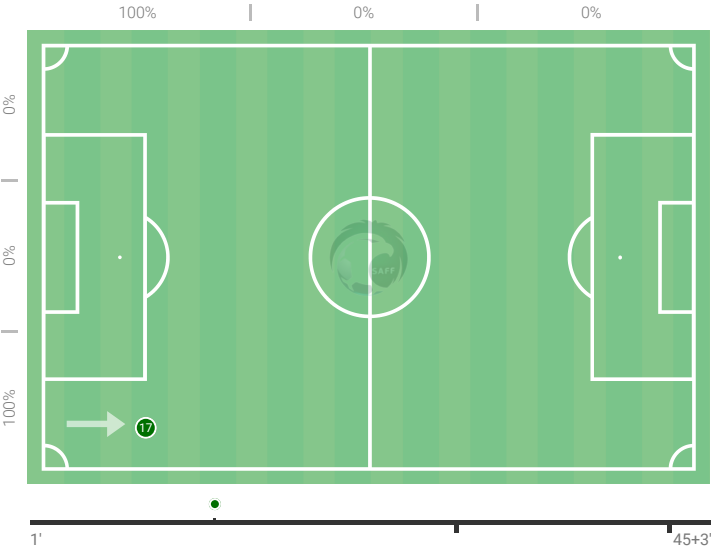


Saudi Arabia

Player	Last 5 matches	
17 Rayan Hamidou	1	1.3
14 Hassan Kadesh	1	0.4
20 Marwan Al Sahafi	1	0.6
13 Moteb Al Harbi	1	0.2
Total	5	7.4

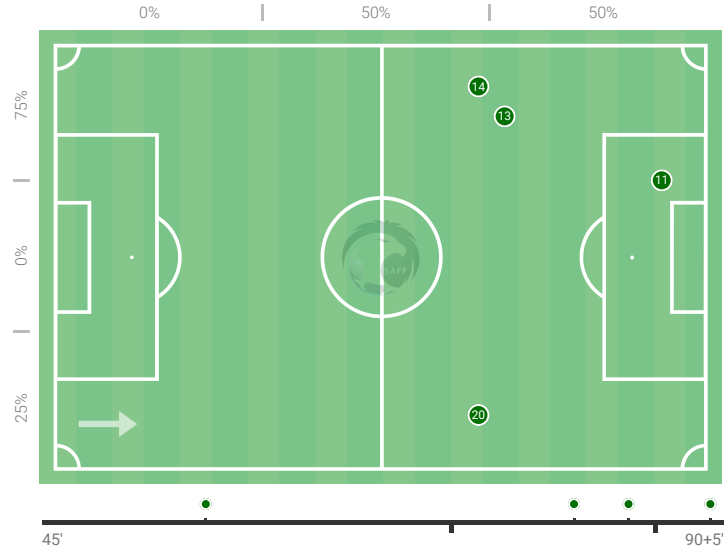
Regular foul

1ST HALF



Player	Adeel Younas	Abdullah Iqbal	M. Fazal
17 Rayan Hamidou	1/0	-	-
14 Hassan Kadesh	1/0	-	-
20 Marwan Al Sahafi	-	-	1/0
13 Moteb Al Harbi	1/0	-	-
Total	3/0	1/0	1/0

2ND HALF



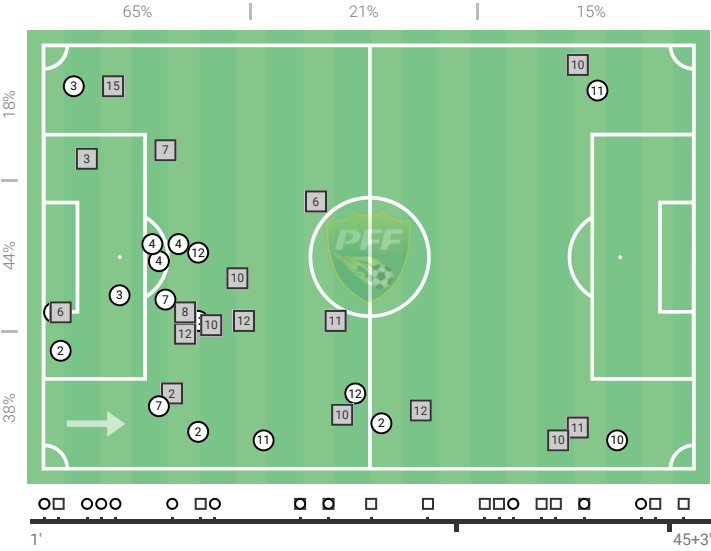


Pakistan

Player			Last 5 matches	
7	Otis Khan	10/5 50%	15.1	46%
10	Fareed Ullah	9/2 22%	16.3	27%
11	Adeel Younas	9/5 56%	14.2	39%
4	Abdullah Iqbal	7/7 100%	7.1	58%
Total		73/42 58%	100.2	51%

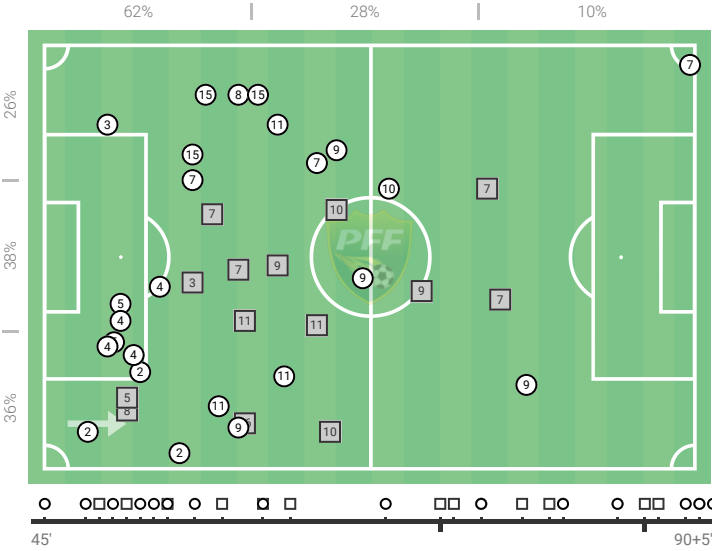
○ Successful □ Unsuccessful

1ST HALF



Player	Salem Al Dawsari	Moteb Al Harbi	Hassan Kadesh	Firas Al Buraikan
7 Otis Khan	1/1 100%	-	-	1/0
10 Fareed Ullah	-	1/0	4/0	-
11 Adeel Younas	1/1 100%	1/0	-	-
4 Abdullah Iqbal	2/0	-	-	-
Total	12/5	7/3	5/0	5/0

2ND HALF

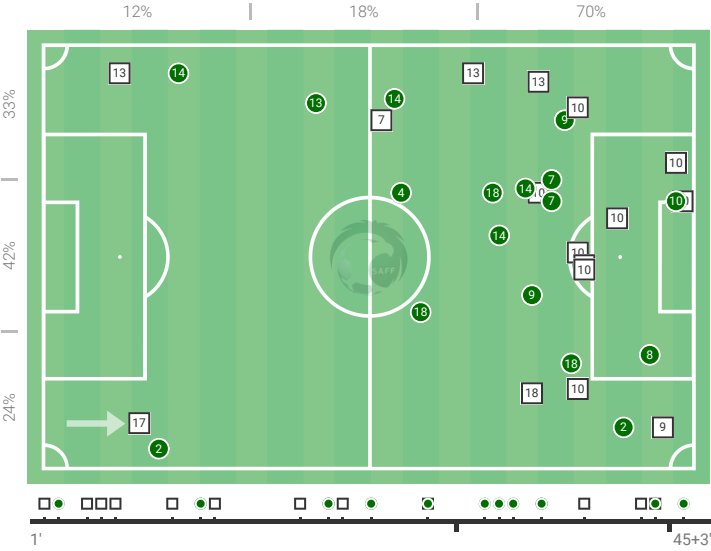


Saudi Arabia

Player			Last 5 matches	
10	Salem Al Dawsari	14/4 29%	13.3	55%
13	Moteb Al Harbi	8/1 13%	6.8	53%
14	Hassan Kadesh	7/5 71%	3.5	61%
9	Firas Al Buraikan	6/3 50%	5.9	32%
Total		69/32 46%	106.5	48%

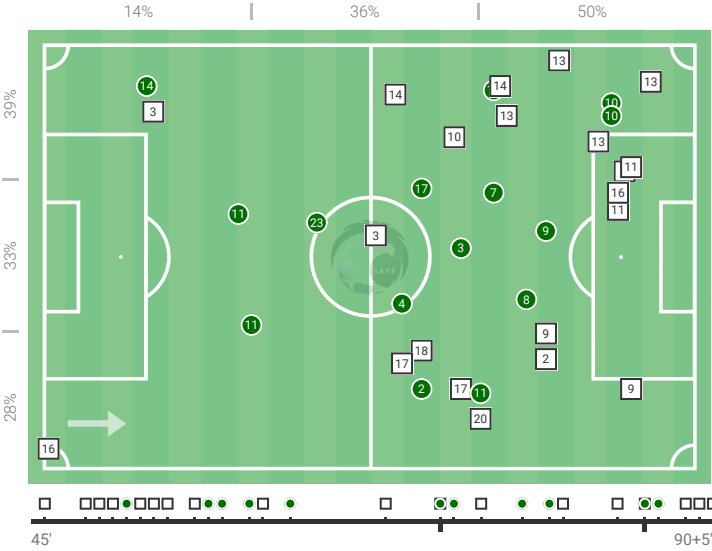
● Successful □ Unsuccessful

1ST HALF



Player	Otis Khan	Adeel Younas	Fareed Ullah	Mohammad Umar Hayat
10 Salem Al Dawsari	1/0	1/0	-	1/1 100%
13 Moteb Al Harbi	-	1/0	1/0	4/0
14 Hassan Kadesh	-	-	4/1 25%	-
9 Firas Al Buraikan	1/0	-	-	1/1 100%
Total	8/3	7/3	7/2	6/2

2ND HALF

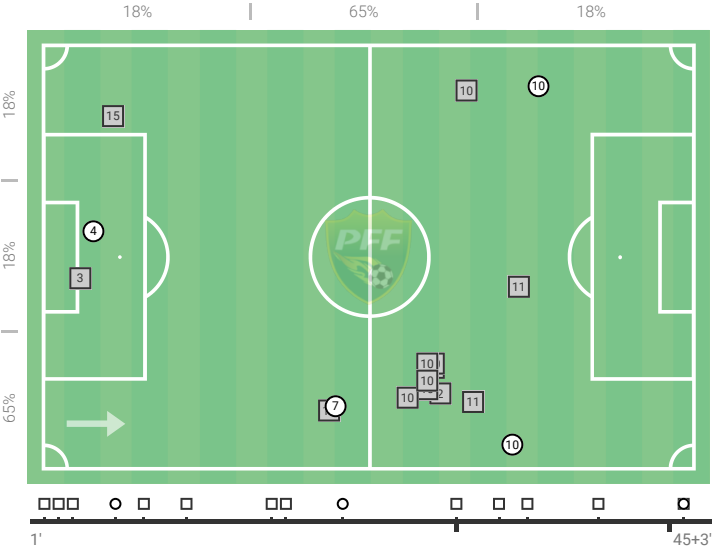


Pakistan

Player	Last 5 matches			
10 Fareed Ullah	13/5	38%	12.8	20%
9 Imran Kayani	4/0	0%	4.5	13%
11 Adeel Younas	3/0	0%	2.0	
4 Abdullah Iqbal	2/1	50%	3.3	61%
Total	30/10	33%	28.4	30%

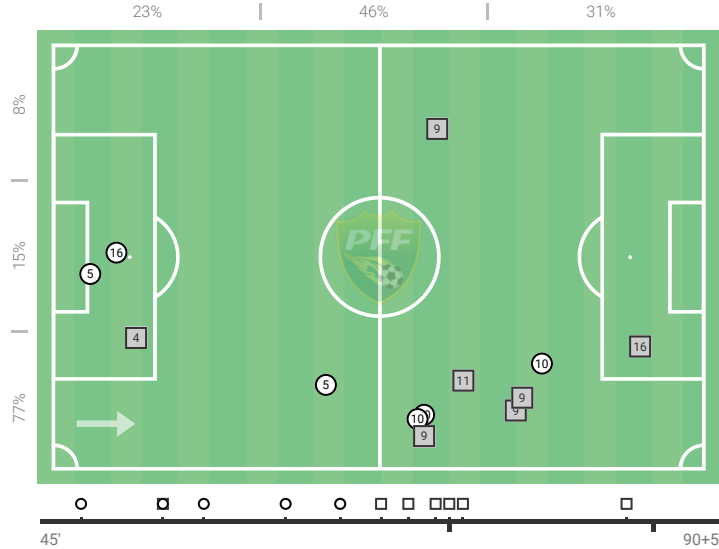
○ Successful □ Unsuccessful

1ST HALF



Player	Hassan Kadesh	Abdullah Al Hamdan	Moteb Al Harbi	Rayan Hamidou
10 Fareed Ullah	9/2 22%	-	1/1 100%	-
9 Imran Kayani	2/0	-	1/0	1/0
11 Adeel Younas	2/0	-	-	-
4 Abdullah Iqbal	-	1/0	-	-
Total	15/2	2/1	2/1	2/0

2ND HALF

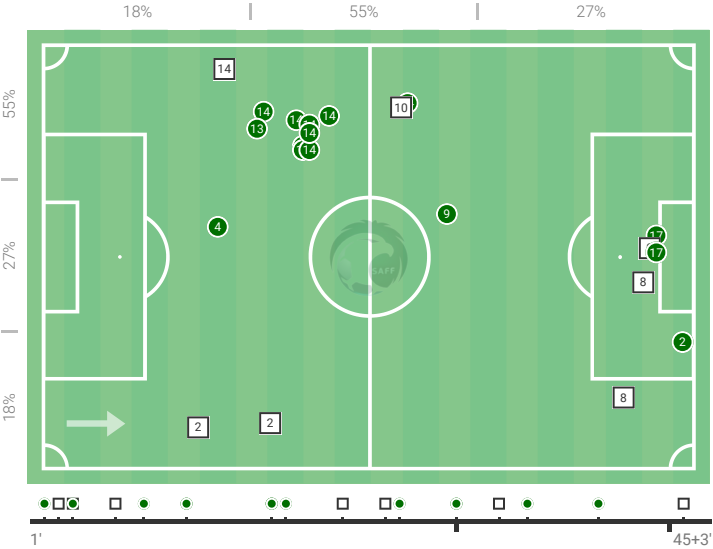


Saudi Arabia

Player	Last 5 matches			
14 Hassan Kadesh	15/13	87%	4.1	76%
13 Moteb Al Harbi	4/2	50%	1.5	56%
2 Sultan Al Ghannam	3/1	33%	1.5	44%
17 Rayan Hamidou	3/3	100%	3.6	71%
Total	36/21	58%	24.7	56%

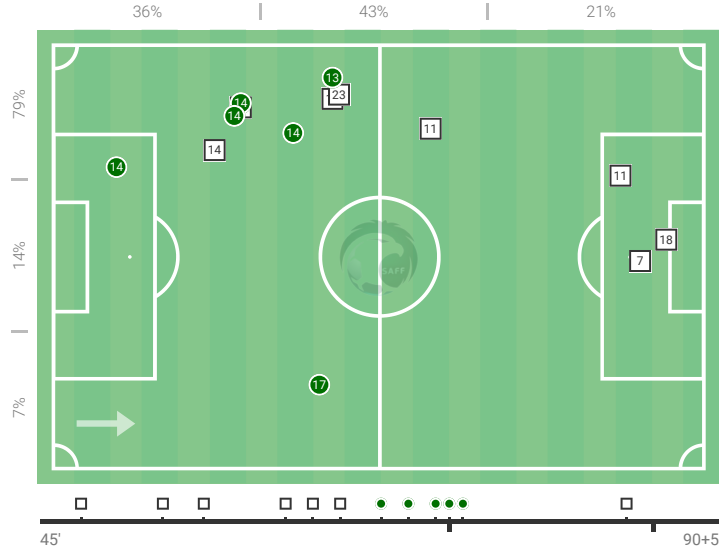
● Successful □ Unsuccessful

1ST HALF



Player	Fareed Ullah	Imran Kayani	Adeel Younas	Waqar Ihtisham
14 Hassan Kadesh	9/7 78%	2/2 100%	2/2 100%	-
13 Moteb Al Harbi	1/0	1/1 100%	-	-
2 Sultan Al Ghannam	2/0	-	-	-
17 Rayan Hamidou	-	1/1 100%	-	-
Total	13/7	4/4	3/3	2/0

2ND HALF



AVERAGE POSITIONS

Players' positions are calculated as an average point of all actions where they touched the ball.

XG (EXPECTED GOALS)

A metric that assigns to every shot a probability (based on historical stats) of how likely it is to score from the position, type of assist, preceding events etc. A modern metric that allows to study the results of the matches with more stress on predictability of moments creation and less on pure luck.

FORWARD / BACK / LATERAL PASS

Passes are quantified in quadrants of 45°. The passes to the side of the field with the length more than 12 meters are considered lateral.

SMART PASS

A pass that develops the attack of the team in a creative way.

SECOND / THIRD ASSIST

A second assist is a pass that immediately leads to an assist. A third assist is a pass that leads to a second assist. Not every assist is guaranteed to have second/third assists to it.

PROGRESSIVE PASS

A pass that moves the ball considerably forward. The minimal requirement for a progressive path progression towards opponent goal is:

- 30 meters, if starting and finishing points there are in own half
- 15 meters, if starting and finishing points there are in other halves
- 10 meters, if starting and finishing points there are in opponent half

PASS TO FINAL THIRD

A pass to a zone within 35 meters from the opponent's goal line.

DEFENSIVE DUEL

A duel that happened when opponent team was in the possession of the ball.

OFFENSIVE DUEL

A duel that happened when the player was in the possession of the ball.

REFLEX SAVE

A goalkeeper save made with a reflexes move.

TRANSITION

Active change in the possession of the ball. Depending on what third of field it took place in, it's divided into Low, Medium and High.

ATTACK

A possession that includes at least one action in opponent's final third.

COUNTERATTACK

An attack that includes a quick transition, attempting to get advantage of the opponent being out of positions.

POSITIONAL ATTACK

Any open play (i.e., not from a set piece) attack that is not considered a Counterattack.

DEEP COMPLETION

A pass (excluding crosses) that was received in a 20-meter radius from the opponent goal line.

PPDA

Opponent passes per defensive action in opponent's final 60% of the pitch. A well-studied metric used to qualify pressing intensity.

MATCH TEMPO

Number of passes per minute of possession.