



Hospital Emergency Room Dashboard: Monthly Insights

- Jan
- Feb
- Mar
- Apr
- May
- Jun
- Jul
- Aug
- Sep
- Oct
- Nov
- Dec

2023

2024

Select Year



513

No. of Patient



36.32

Average Wait Time

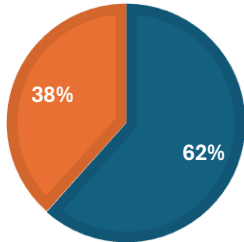


4.96

Patient Satisfaction Score

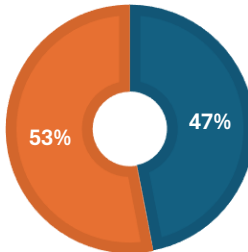


Delay Ontime

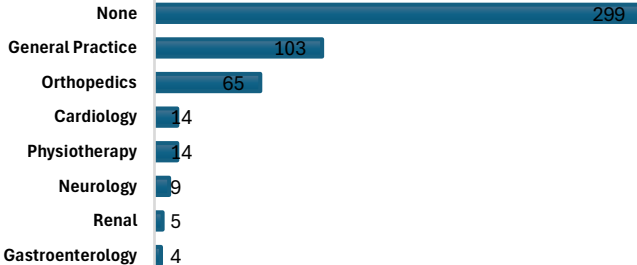


Patient Attended Status

Female Male



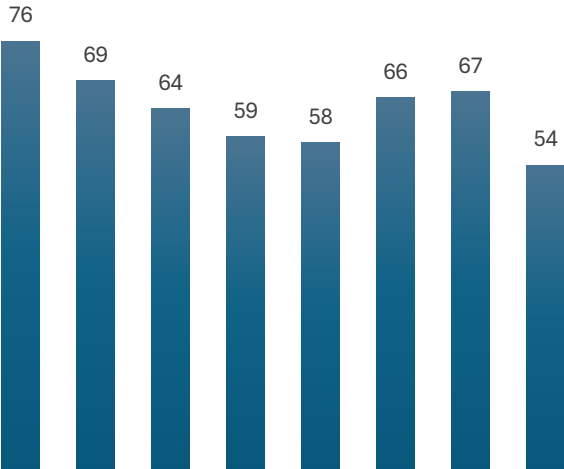
No. Of Patients By Gender



No. Of Patients By Department Referral

Admission Status Patients % Status

Not Admitted	244	47.56%	<div></div> 47.56%
Admitted	269	52.44%	<div></div> 52.44%



No. Of Patient By Age Group