







Mohamed Alsaffar  
Company Administrator

-  Dashboard >
-  Data Entry >
-  Report Center >
-  Policies Repository >
-  User Administrator >
-  Settings >







## Waste Managment Usage Report



		2022	2023	2024
Non Hazardous Waste MT	Paper Recycled	13718.601	13718.601	7.888
	Plastic Recycled	13718.601	13718.601	105.448
	Metal Recycled	13718.601	13752.815	0.000
	General Waste	13718.601	13718.601	676.304
	Paper Consumed	13086.367	13752.815	0.000
Hazardous Waste MT	E-Waste	13256.180	13718.601	0.000
Total Waste in MT		81216.951	82380.034	789.640
Total Waste per Employee		132.060	133.951	1.284



Mohamed Alsaffar  
Company Administrator

-  Dashboard >
-  Data Entry >
-  Report Center >
-  Policies Repository >
-  User Administrator >
-  Settings >