

# Super Store

## Sales

2,297,200.86

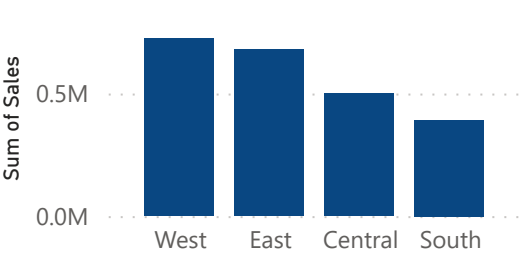
## Profit

286,397.02

### Region

- ☐ Central
- ☐ East
- ☐ South
- ☐ West

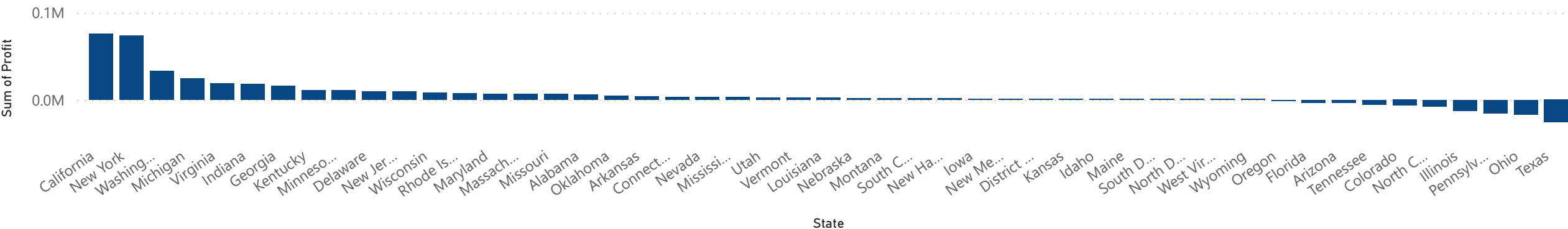
### Sum of Sales by Region



### Country



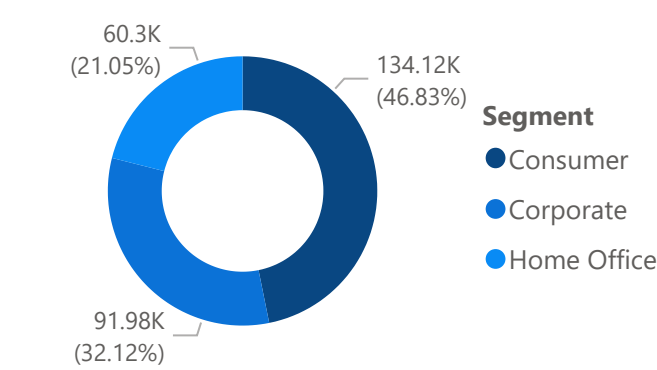
### Sum of Profit by State



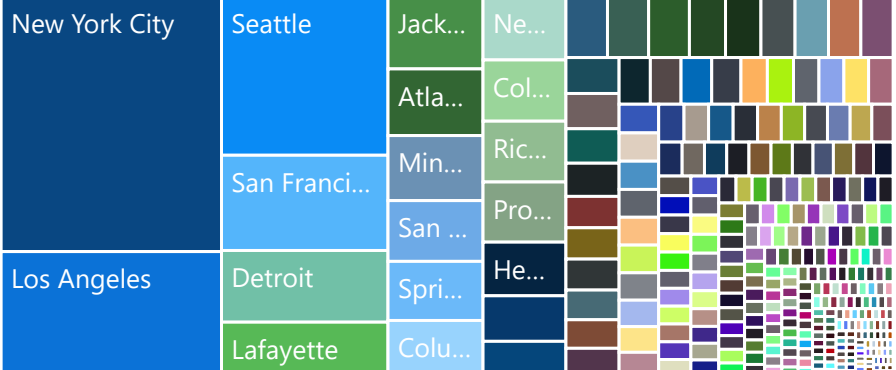
Category	Sum of Sales
Furniture	741,999.80
Office Supplies	719,047.03
Technology	836,154.03
Total	2,297,200.86

Sub-Category	Sum of Sales
Accessories	167,380.32
Appliances	107,532.16
Art	27,118.79
Binders	203,412.73
Bookcases	114,880.00
Chairs	328,449.10
Copiers	149,528.03
Envelopes	16,476.40
Total	2,297,200.86

### Sum of Profit by Segment



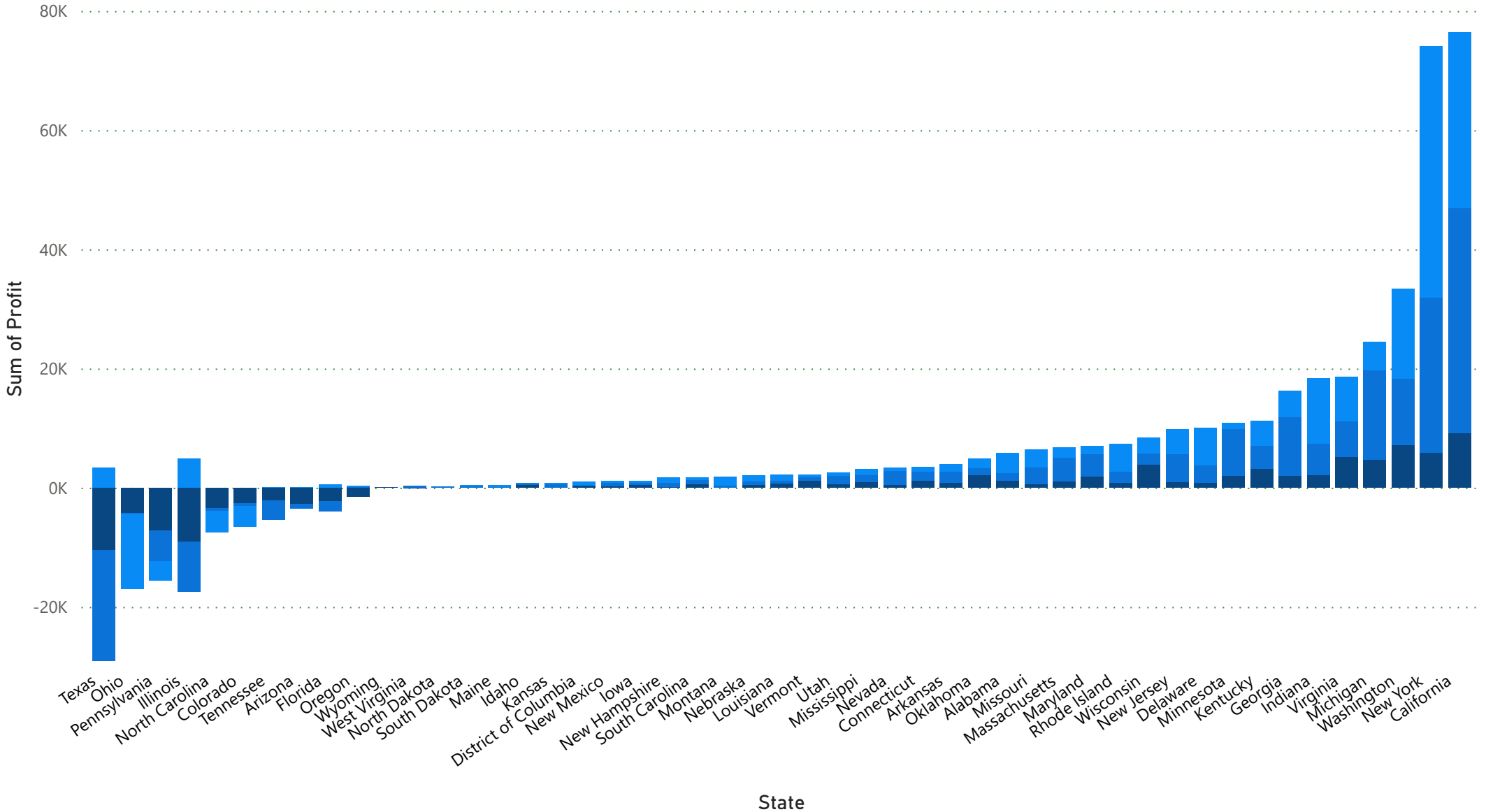
### Sum of Profit by City



# Less profits states and city

Sum of Profit by State and Category

Category ● Furniture ● Office Supplies ● Technology



- State
- Alabama
  - Arizona
  - Arkansas
  - California
  - Colorado
  - Connecticut
  - Delaware
  - District of Columbia
  - Florida
  - Georgia
  - Idaho
  - Illinois
  - Indiana
  - Iowa
  - Kansas
  - Kentucky
  - Louisiana
  - Maine
  - Maryland
  - Massachusetts
  - Michigan