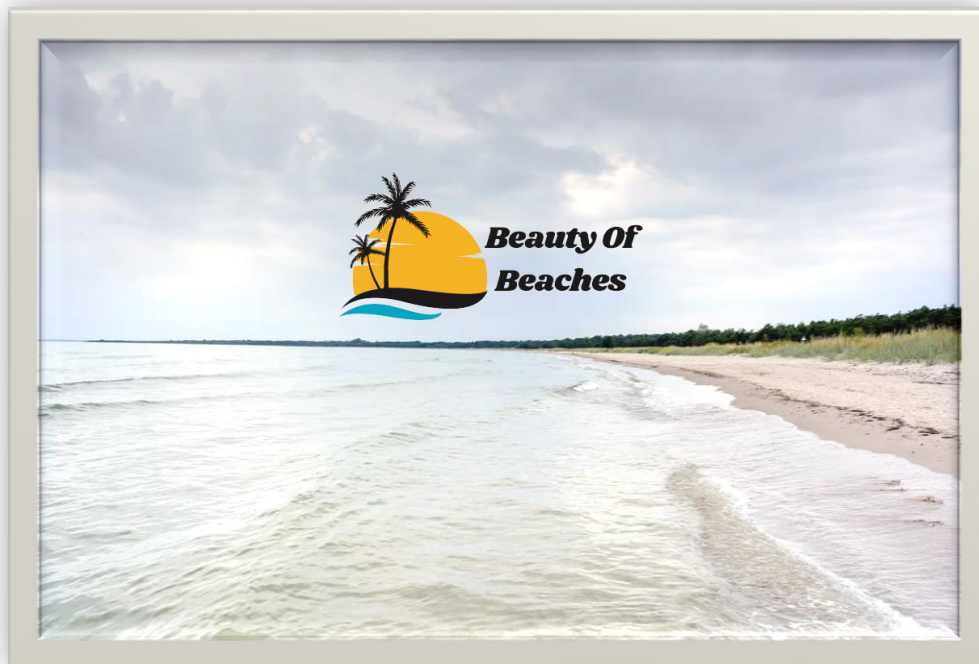




# Project Report

## Beauty Of Beaches



# Group Members

Zayed Rashid Ghouri

Masharib Najam

Haroon Afridi

Inzimam Ul Haq

# CONTENTS

.....Introduction.....

1. Definition of the problem.....	4
2. Requirement Analysis.....	
3. Design Phase.....	
4. Source Code.....	
5. User Guide.....	

# INTRODUCTION

Welcome to Beauty Of Beaches. This website provides the information about famous beaches in the world. The information is categorized zone wise (NORTH, SOUTH, WEST and EAST).



## **1. DEFINITION OF THE PROBLEM**

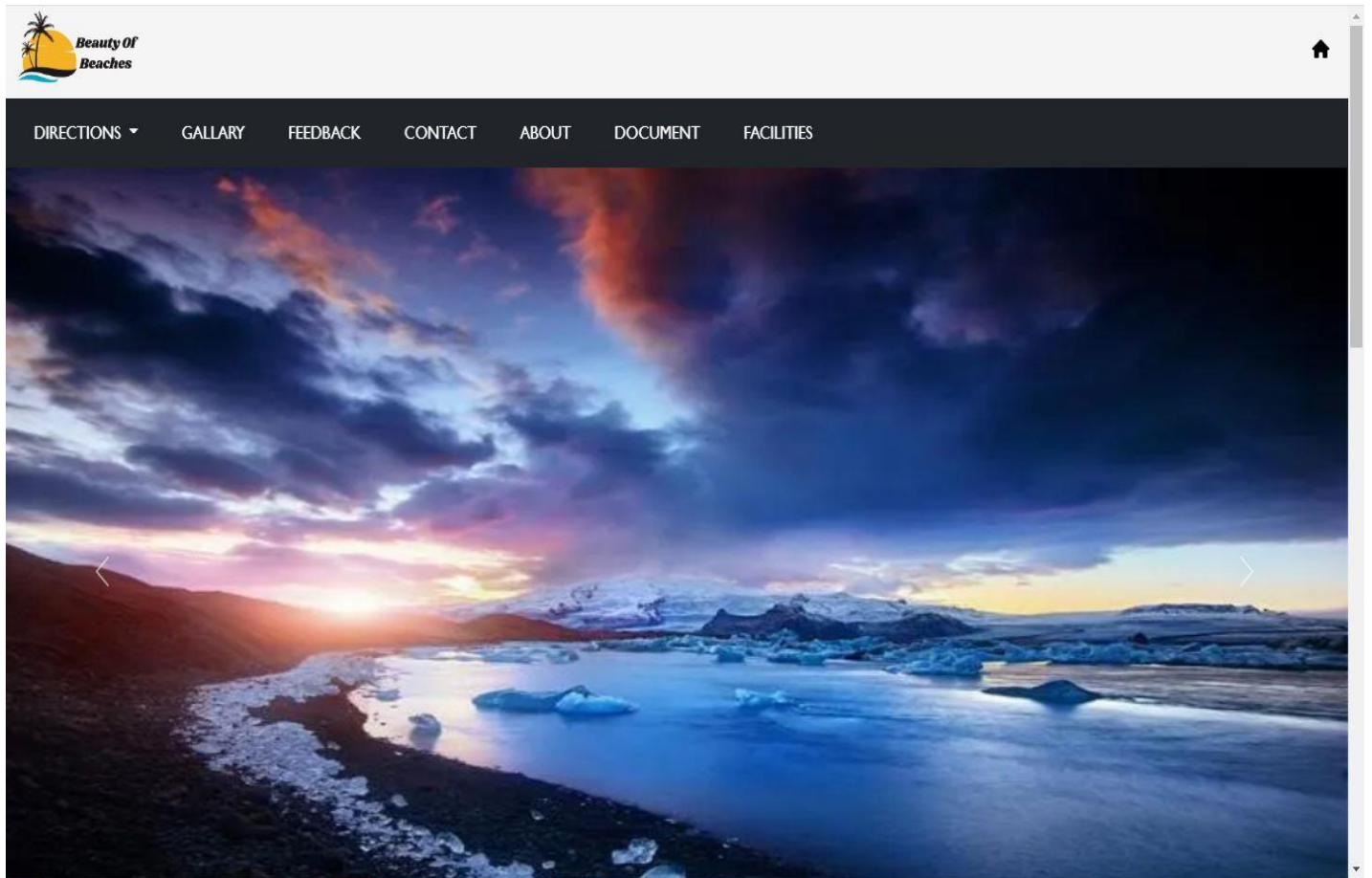
The most important economic benefit of beaches is that they serve as a tourist attraction site. Tourism is the largest economic activity in the world and it not only earns countries foreign revenue, but also acts as a large employer for the local population. "BeautyOfBeaches" is the website that provide the information about famous beaches in the world. The information is categorized zone wise (NORTH, SOUTH, WEST and EAST).

## **2. REQUIREMENT ANALYSIS**

- The Top of the Page presented with a suitable logo and various famous images of respective beaches.
- The site contain the links to navigate through any zone for the information.
- Links of beaches can be categorized by zone wise like (East, North, West and South)
- Gallery is added for viewing different images.
- Feedback is allowed to enter by the viewer
- Site map, Gallery, about us, Queries link, Contact us link is added.
- About Us and Contact Us: This menu option display Email id, address, and contact number of the organization.
- The advertise section of bus, flights is included for reaching the places.

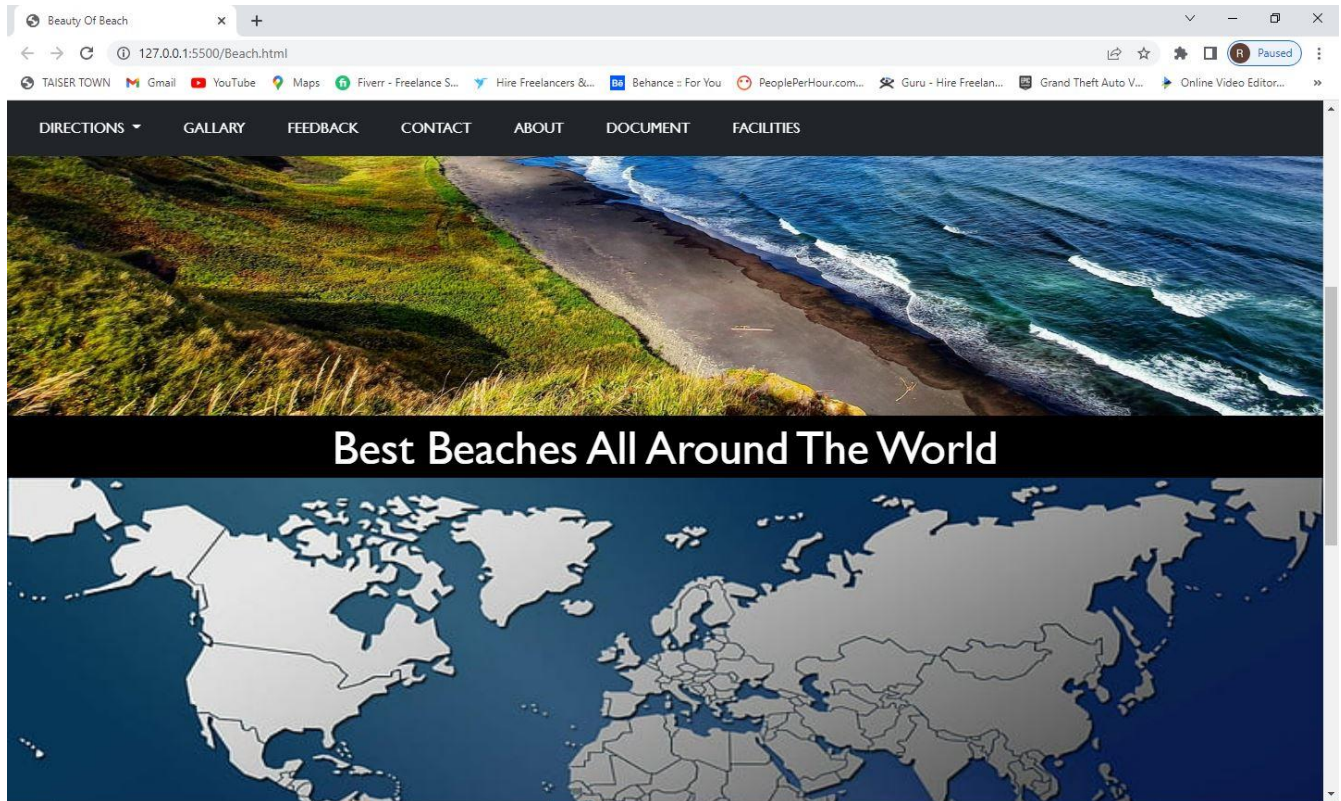
### 3. DESIGN PHASE

#### a. Home page navigation bar with Dropdown images

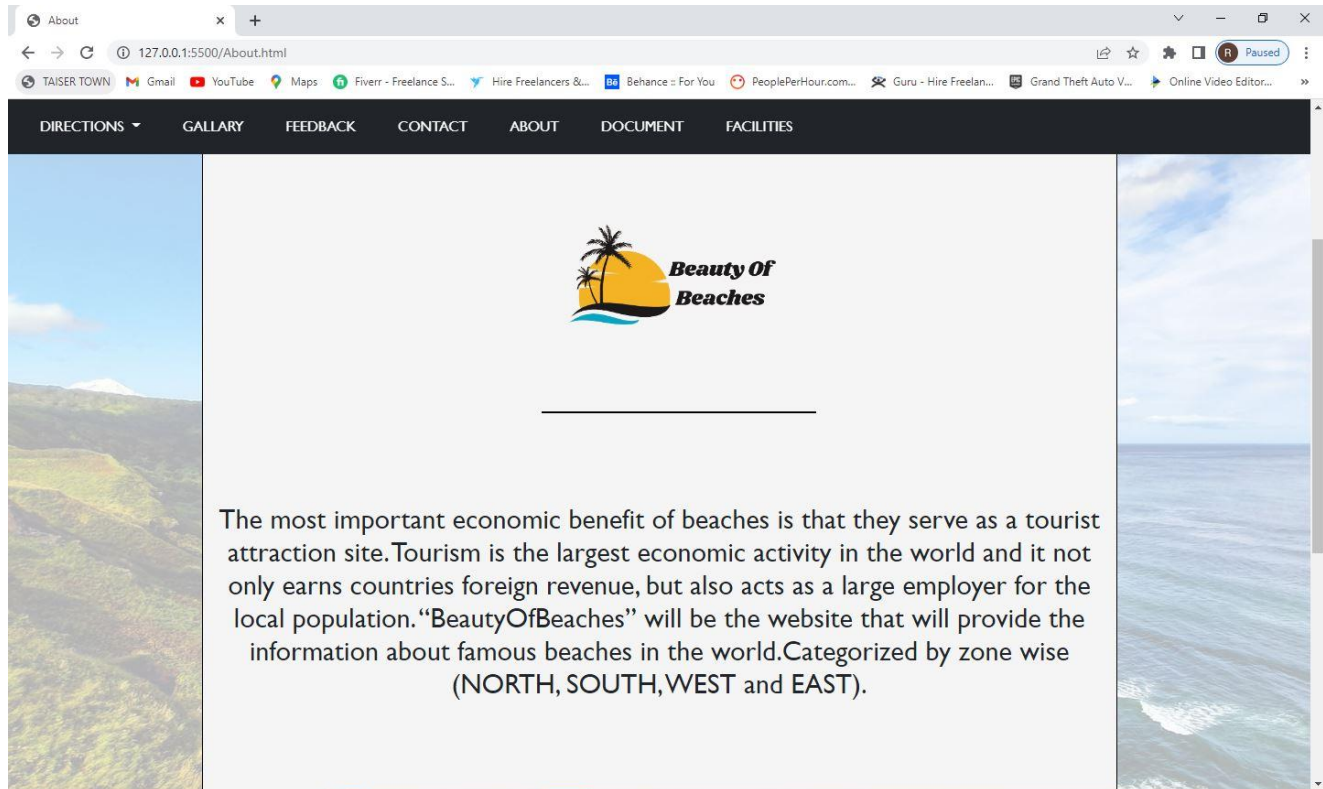




## 3.2 Home page main content

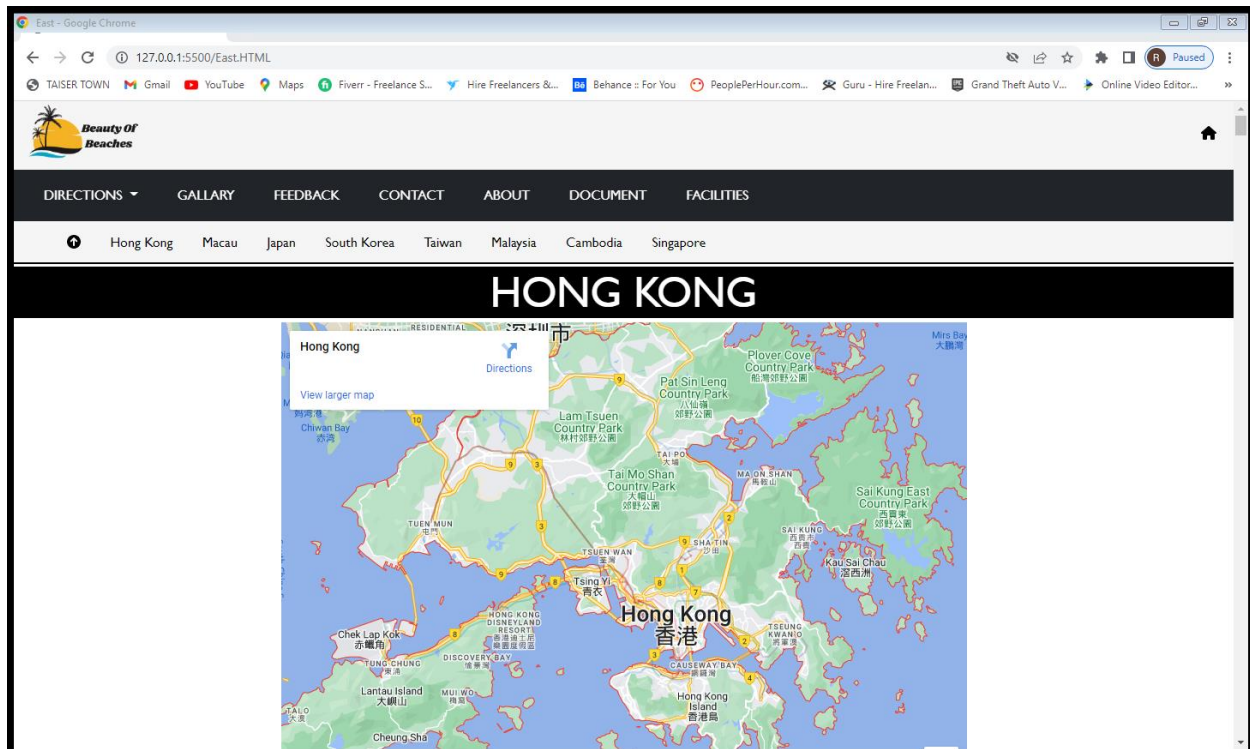


### 3.3 About Us Page

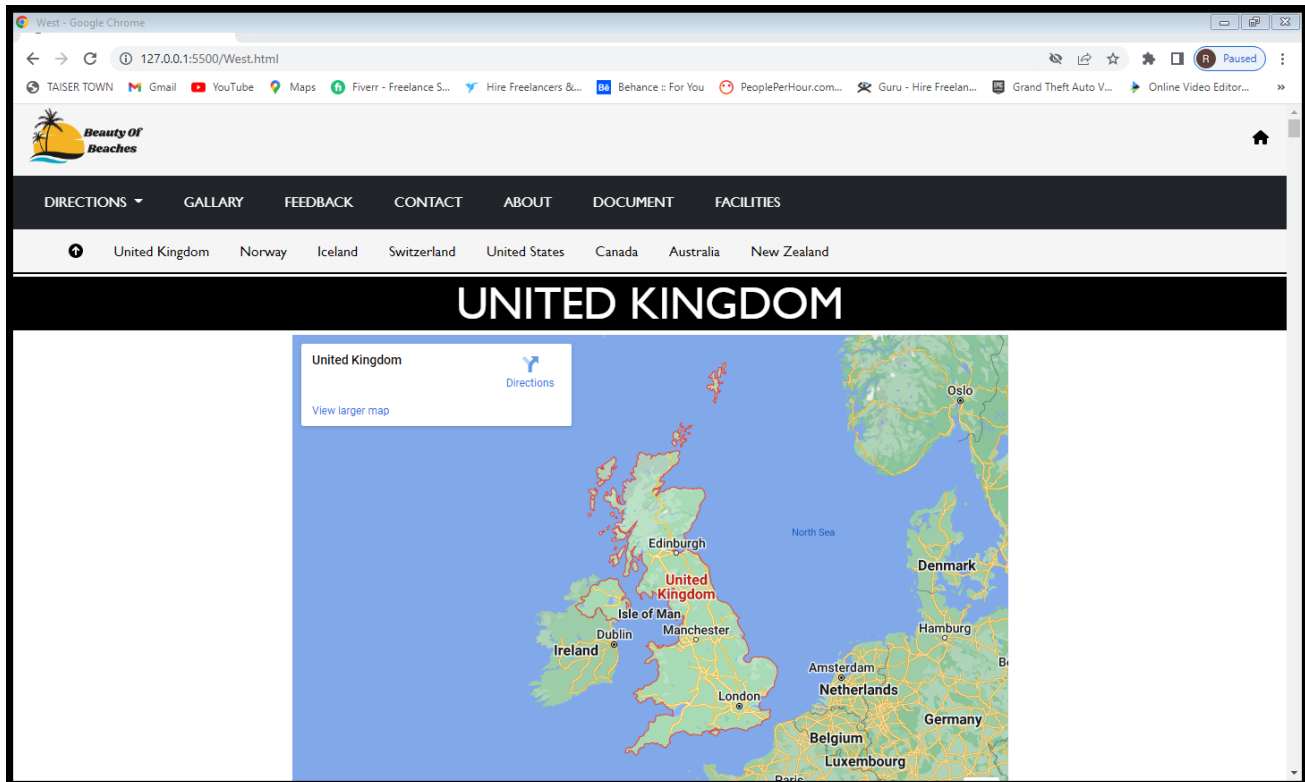




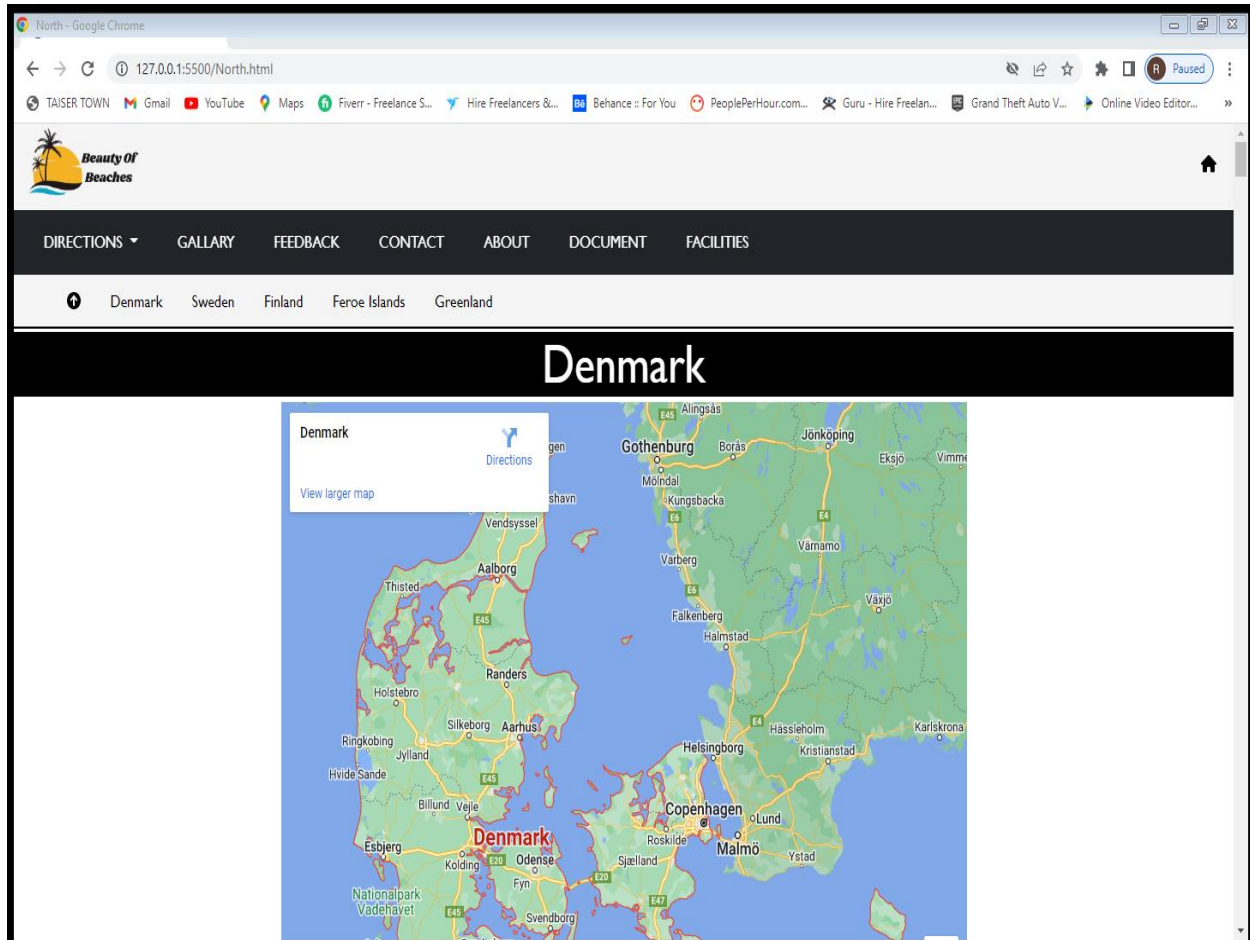
## 3.4 East



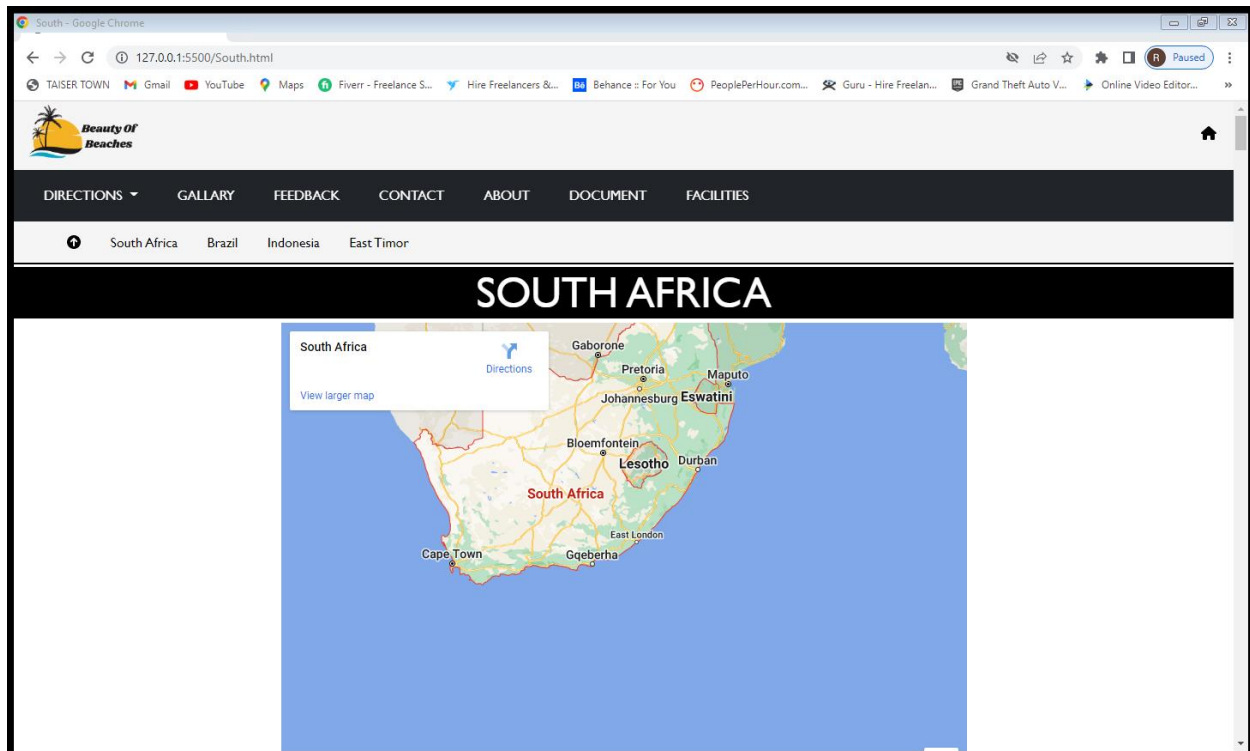
## 3.4 West



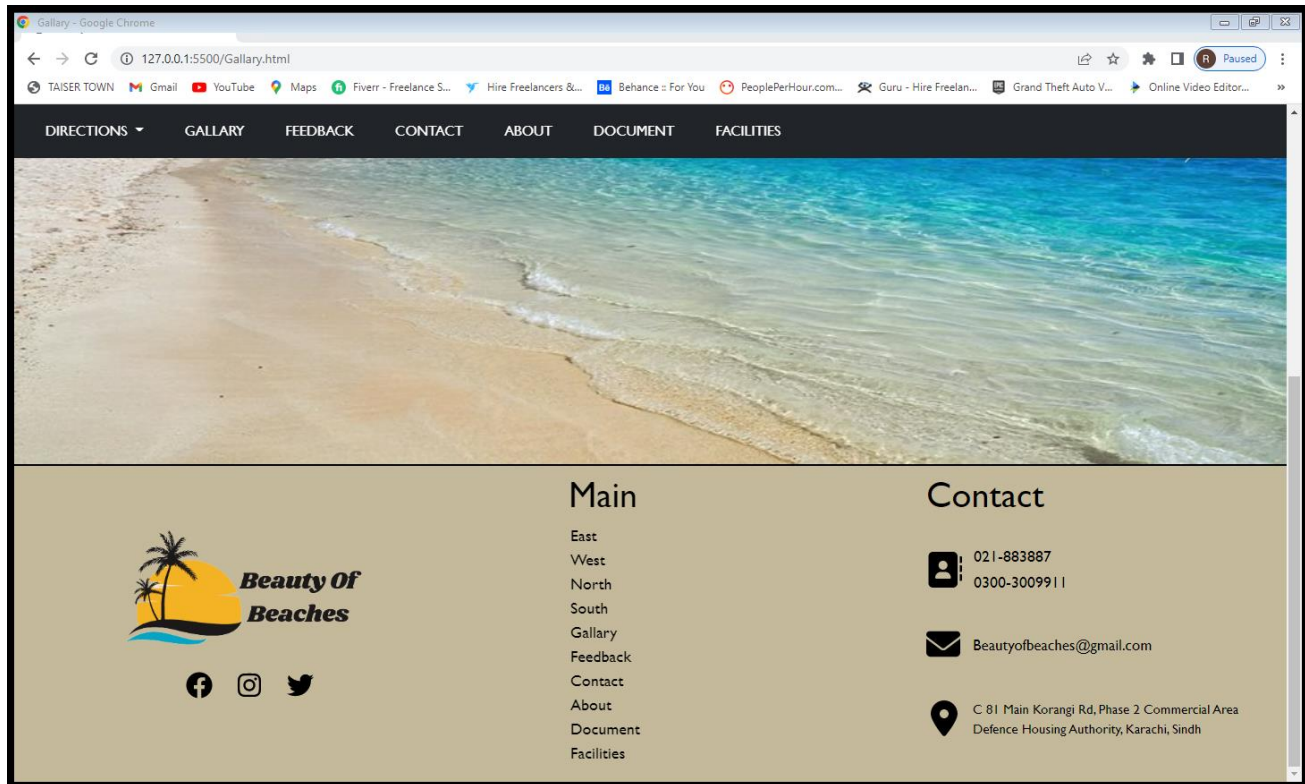
## 3.5 North



## 3.6 South

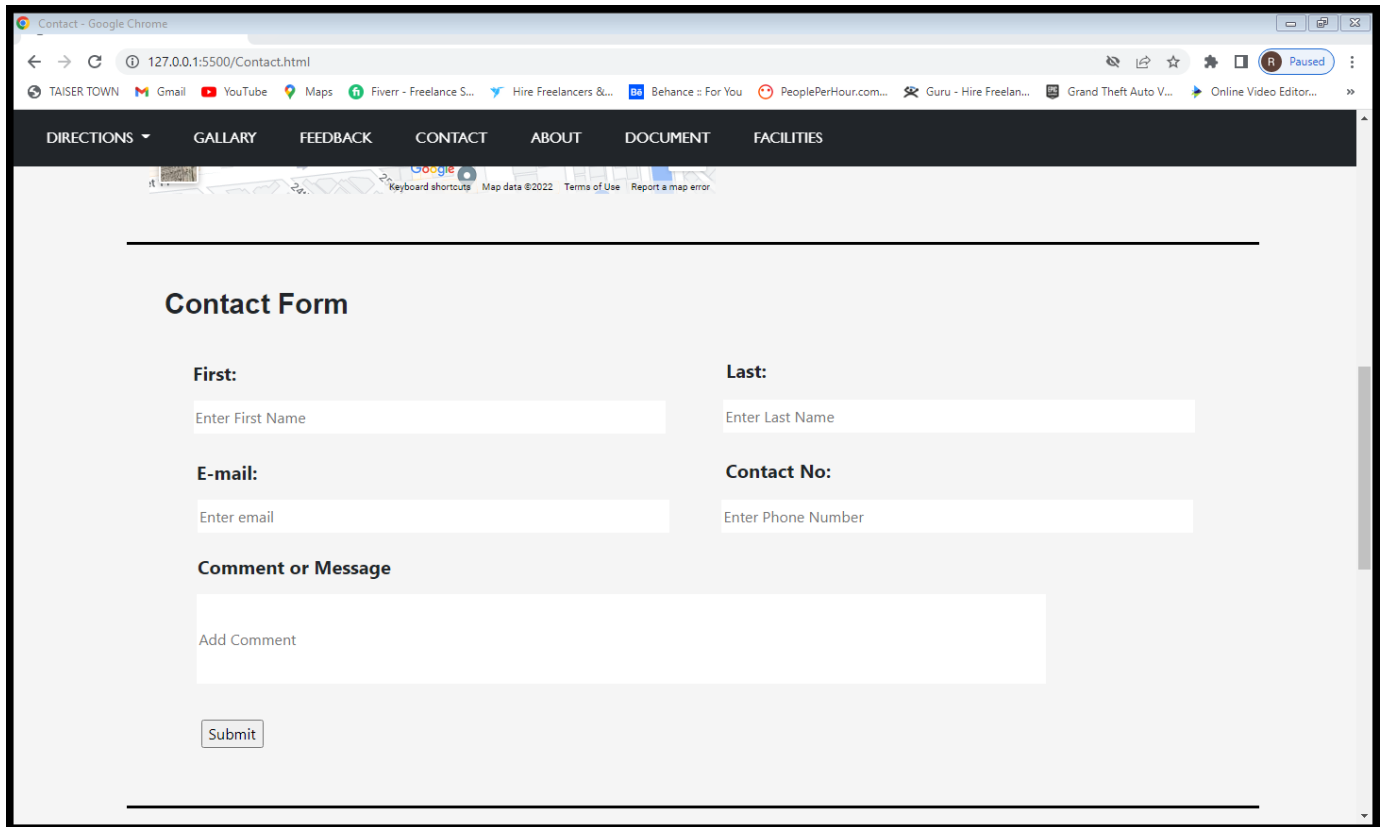


## 3.7 Footer





## 3.8 Contact Form with validation



The screenshot shows a web browser window with the address bar displaying "127.0.0.1:5500/Contact.html". The browser's address bar and tabs are visible at the top. The page has a dark navigation bar with links: DIRECTIONS, GALLERY, FEEDBACK, CONTACT, ABOUT, DOCUMENT, and FACILITIES. Below the navigation bar is a Google Maps section with a map and links for keyboard shortcuts, map data, terms of use, and reporting a map error. The main content area is titled "Contact Form" and contains several input fields and a submit button.

**Contact Form**

**First:** Enter First Name

**Last:** Enter Last Name

**E-mail:** Enter email

**Contact No:** Enter Phone Number

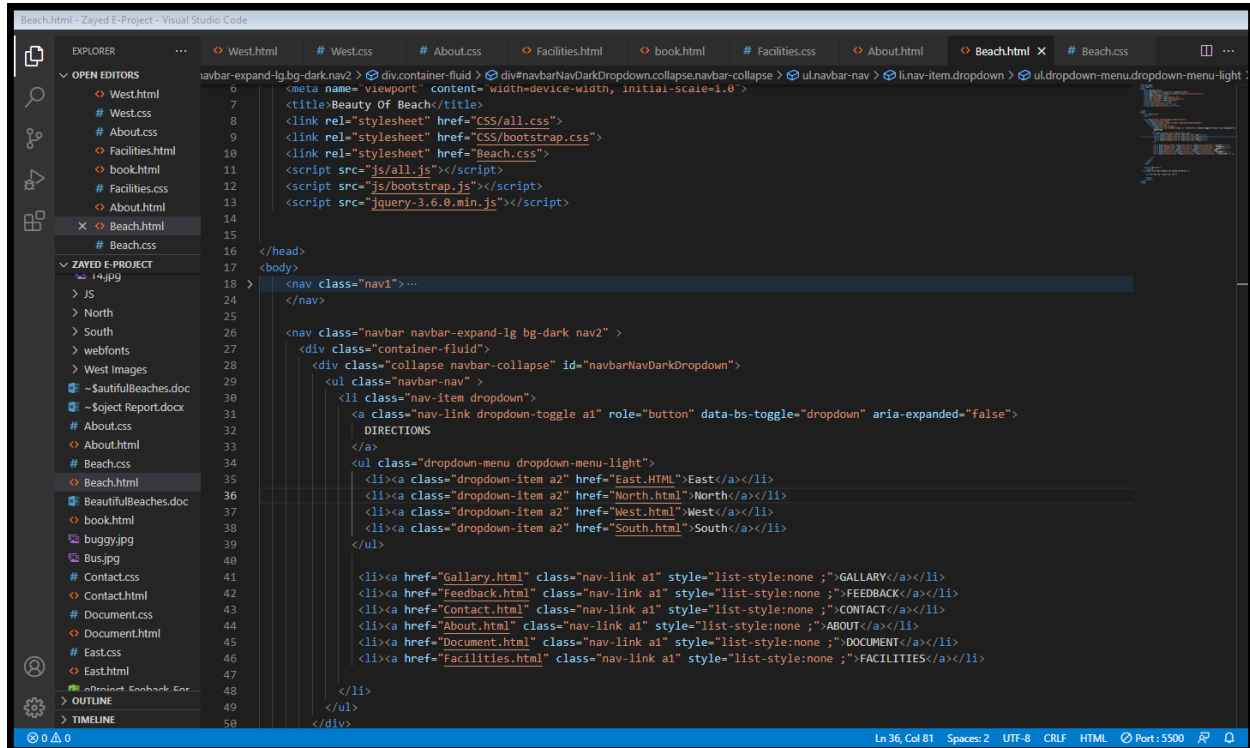
**Comment or Message**

Add Comment

Submit

## 4. SOURCE CODE

### 4.1 Navigation bar

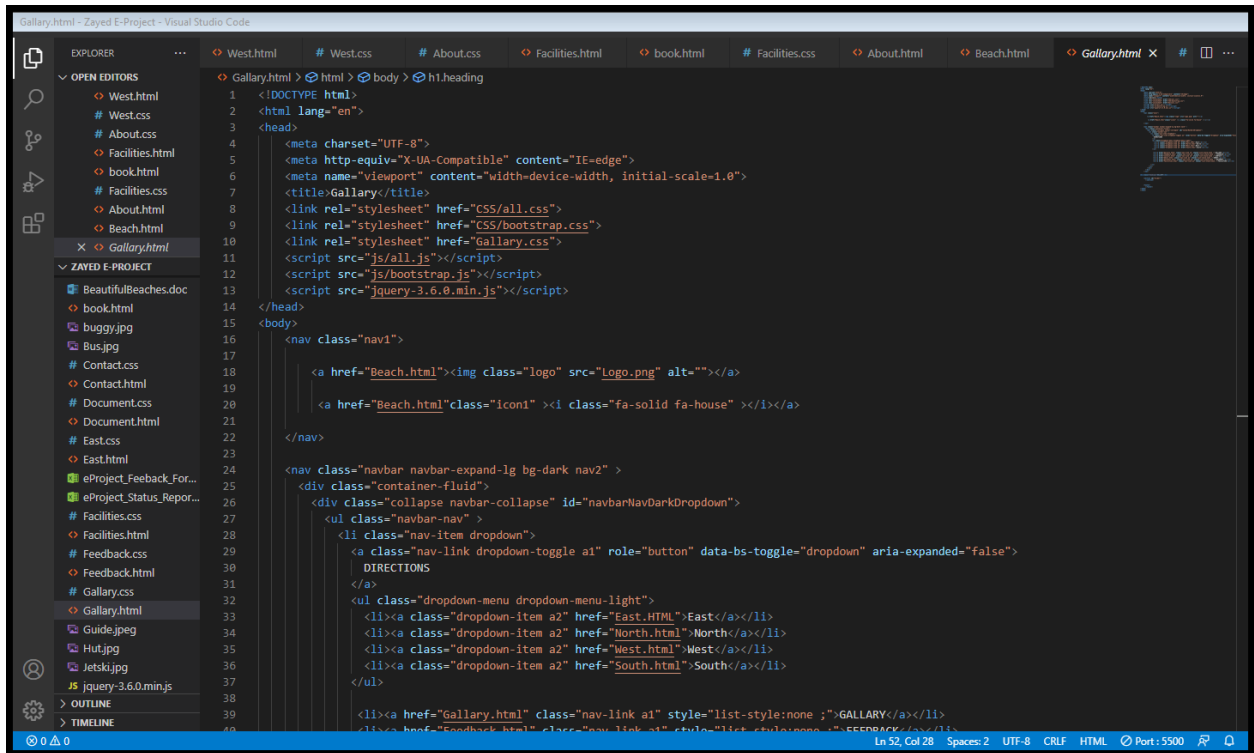


```

6 <meta name="viewport" content="width=device-width, initial-scale=1.0">
7 <title>Beauty Of Beach</title>
8 <link rel="stylesheet" href="CSS/all.css">
9 <link rel="stylesheet" href="CSS/bootstrap.css">
10 <link rel="stylesheet" href="Beach.css">
11 <script src="js/all.js"></script>
12 <script src="js/bootstrap.js"></script>
13 <script src="jquery-3.6.0.min.js"></script>
14
15
16 </head>
17 <body>
18 <div class="nav1">...
19 </div>
20
21 <div class="navbar navbar-expand-lg bg-dark nav2">
22 <div class="container-fluid">
23 <div class="collapse navbar-collapse" id="navbarNavDarkDropdown">
24 <ul class="navbar-nav">
25 <li class="nav-item dropdown">
26 <a class="nav-link dropdown-toggle" href="#" data-bs-toggle="dropdown" aria-expanded="false">
27 DIRECTIONS
28 </a>
29 <ul class="dropdown-menu dropdown-menu-light">
30 <li><a class="dropdown-item" href="East.html">East</a></li>
31 <li><a class="dropdown-item" href="North.html">North</a></li>
32 <li><a class="dropdown-item" href="West.html">West</a></li>
33 <li><a class="dropdown-item" href="South.html">South</a></li>
34 </ul>
35 </li>
36 <li><a href="Gallery.html" class="nav-link" style="list-style: none;">GALLERY</a></li>
37 <li><a href="Feedback.html" class="nav-link" style="list-style: none;">FEEDBACK</a></li>
38 <li><a href="Contact.html" class="nav-link" style="list-style: none;">CONTACT</a></li>
39 <li><a href="About.html" class="nav-link" style="list-style: none;">ABOUT</a></li>
40 <li><a href="Document.html" class="nav-link" style="list-style: none;">DOCUMENT</a></li>
41 <li><a href="Facilities.html" class="nav-link" style="list-style: none;">FACILITIES</a></li>
42 </li>
43 </ul>
44 </div>
45 </div>
46
47
48
49
50 </body>
51 </div>

```

## 4.2 Gallery Section



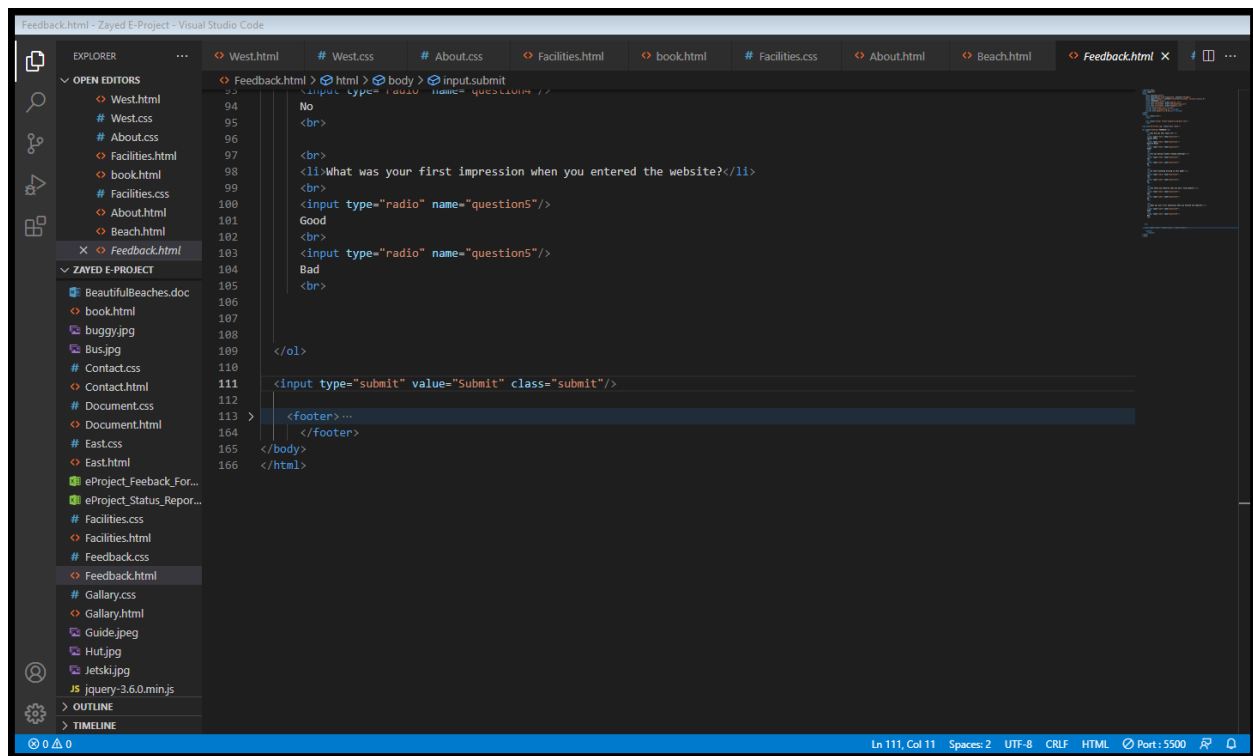
The screenshot shows the Visual Studio Code editor with the 'Gallery.html' file open. The Explorer sidebar on the left lists the project files, including 'West.html', 'West.css', 'About.css', 'Facilities.html', 'book.html', 'Facilities.css', 'About.html', 'Beach.html', and 'Gallery.html'. The main editor area displays the HTML code for 'Gallery.html', which includes a DOCTYPE declaration, meta tags for charset, viewport, and title, and links to CSS and JavaScript files. The code also features a navigation bar with a logo and a dropdown menu for directions.

```

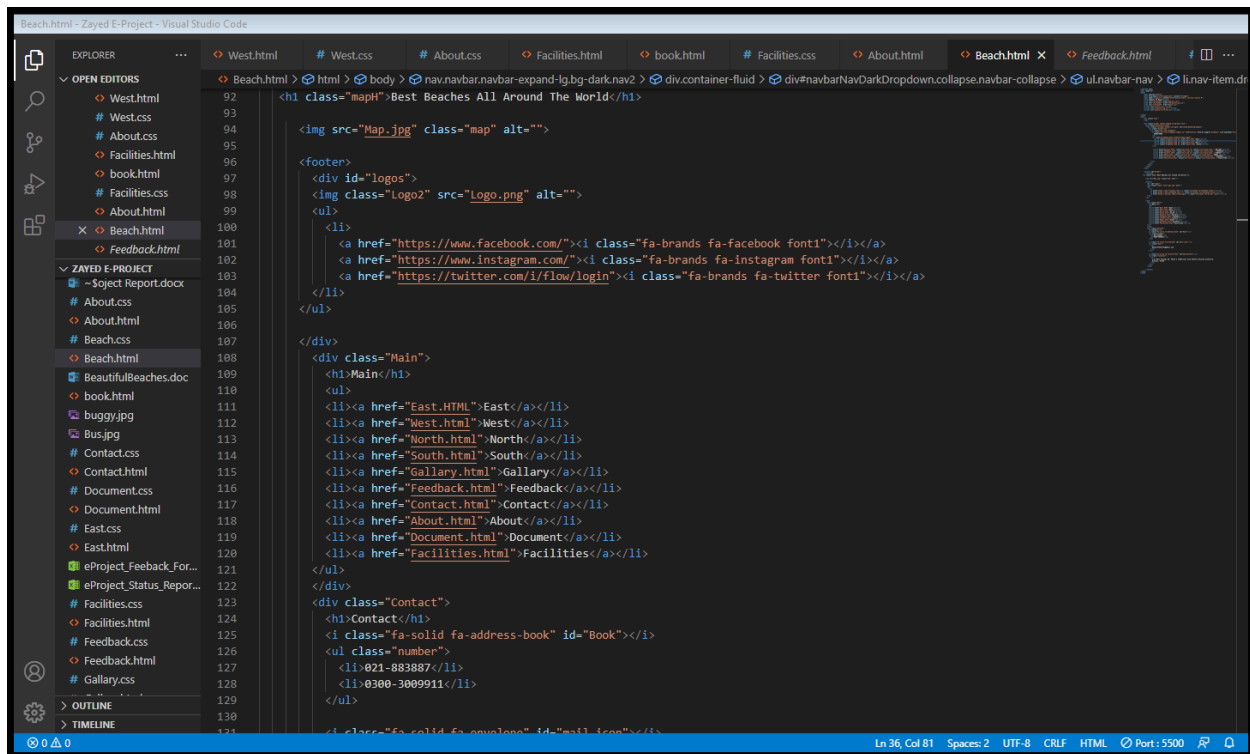
1 <!DOCTYPE html>
2 <html lang="en">
3 <head>
4   <meta charset="UTF-8">
5   <meta http-equiv="X-UA-Compatible" content="IE=edge">
6   <meta name="viewport" content="width=device-width, initial-scale=1.0">
7   <title>Gallery</title>
8   <link rel="stylesheet" href="CSS/all.css">
9   <link rel="stylesheet" href="CSS/bootstrap.css">
10  <link rel="stylesheet" href="Gallery.css">
11  <script src="js/all.js"></script>
12  <script src="js/bootstrap.js"></script>
13  <script src="jquery-3.6.0.min.js"></script>
14 </head>
15 <body>
16   <nav class="nav1">
17     <a href="Beach.html"></a>
18     <a href="Beach.html" class="icon1"><i class="fa-solid fa-house"></i></a>
19   </nav>
20
21   <nav class="navbar navbar-expand-lg bg-dark nav2">
22     <div class="container-fluid">
23       <div class="collapse navbar-collapse" id="navbarNavDarkDropdown">
24         <ul class="navbar-nav">
25           <li class="nav-item dropdown">
26             <a class="nav-link dropdown-toggle a1" role="button" data-bs-toggle="dropdown" aria-expanded="false">
27               DIRECTIONS
28             </a>
29             <ul class="dropdown-menu dropdown-menu-light">
30               <li><a class="dropdown-item a2" href="East.html">East</a></li>
31               <li><a class="dropdown-item a2" href="North.html">North</a></li>
32               <li><a class="dropdown-item a2" href="West.html">West</a></li>
33               <li><a class="dropdown-item a2" href="South.html">South</a></li>
34             </ul>
35           </li>
36           <li><a href="Gallery.html" class="nav-link a1" style="list-style:none ;">GALLERY</a></li>
37           <li><a href="Feedback.html" class="nav-link a1" style="list-style:none ;">FEEDBACK</a></li>
38         </ul>
39       </div>
40     </div>
41   </nav>

```

## 4.3 Feed Back Page



## 4.4 Footer



```

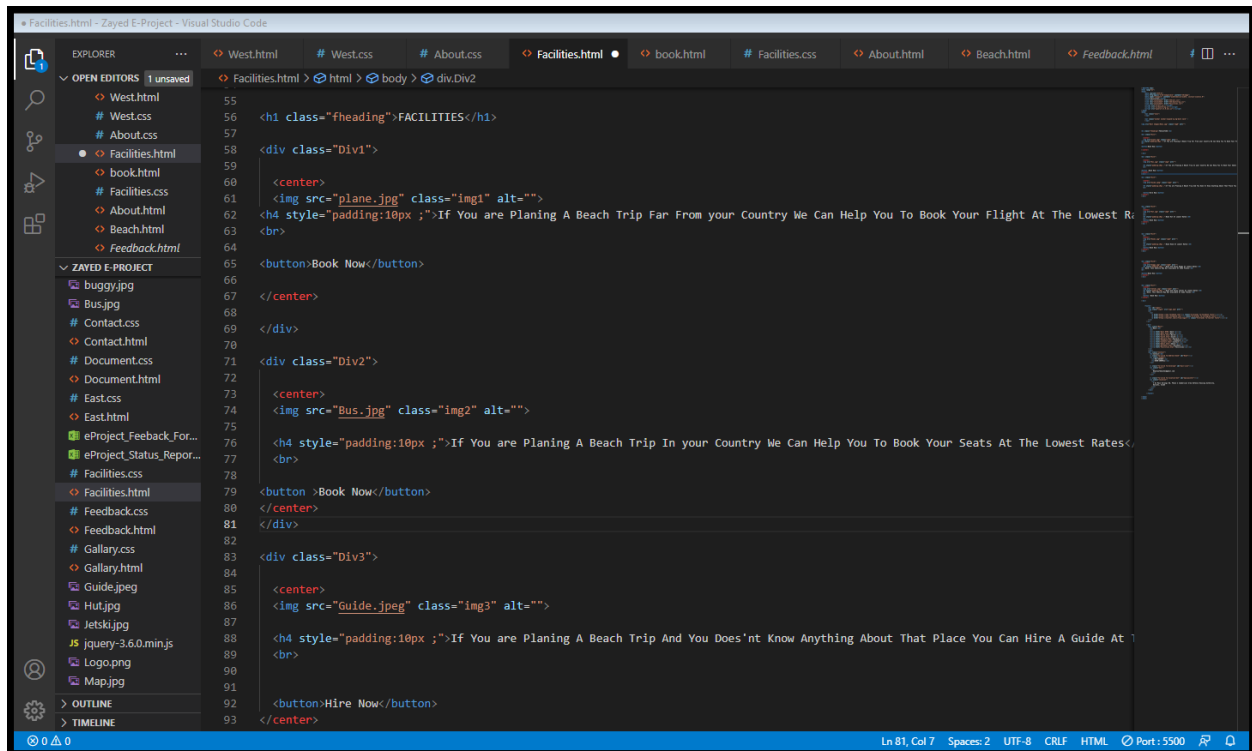
Beach.html - Zayed E-Project - Visual Studio Code
EXPLORER
  OPEN EDITORS
    West.html
    # West.css
    # About.css
    Facilities.html
    book.html
    # Facilities.css
    # About.html
    X Beach.html
    Feedback.html
  ZAYED E-PROJECT
    -Soyect Report.docx
    # About.css
    # About.html
    # Beach.css
    Beach.html
    BeautifulBeaches.doc
    book.html
    buggy.jpg
    Bus.jpg
    Contact.css
    Contact.html
    # Document.css
    Document.html
    # East.css
    East.html
    eProject_Feedback_For...
    eProject_Status_Repor...
    # Facilities.css
    Facilities.html
    # Feedback.css
    Feedback.html
    # Gallery.css
  OUTLINE
  TIMELINE

Beach.html
92 <h1 class="mapH">Best Beaches All Around The World</h1>
93
94
95
96
97 
98
99
100 <footer>
101   <div id="logos">
102     
103   </div>
104   <ul>
105     <li>
106       <a href="https://www.facebook.com/"><i class="fa-brands fa-facebook font1"></i></a>
107       <a href="https://www.instagram.com/"><i class="fa-brands fa-instagram font1"></i></a>
108       <a href="https://twitter.com/i/flow/login"><i class="fa-brands fa-twitter font1"></i></a>
109     </li>
110   </ul>
111 </div>
112 <div class="Main">
113   <h1>Main</h1>
114   <ul>
115     <li><a href="East.html">East</a></li>
116     <li><a href="West.html">West</a></li>
117     <li><a href="North.html">North</a></li>
118     <li><a href="South.html">South</a></li>
119     <li><a href="Gallery.html">Gallery</a></li>
120     <li><a href="Feedback.html">Feedback</a></li>
121     <li><a href="Contact.html">Contact</a></li>
122     <li><a href="About.html">About</a></li>
123     <li><a href="Document.html">Document</a></li>
124     <li><a href="Facilities.html">Facilities</a></li>
125   </ul>
126 </div>
127 <div class="Contact">
128   <h1>Contact</h1>
129   <i class="fa-solid fa-address-book" id="Book"></i>
130   <ul class="number">
131     <li>021-883887</li>
132     <li>0300-3009911</li>
133   </ul>
134   <i class="fa-solid fa-envelope" id="mail icon"></i>

```



## 4.5 Facilities



```

55 <h1 class="fheading">FACILITIES</h1>
56
57
58 <div class="Div1">
59
60 <center>
61 
62 <h4 style="padding:10px ;">If You are Planing A Beach Trip Far From your Country We Can Help You To Book Your Flight At The Lowest R
63 <br>
64
65 <button>Book Now</button>
66
67 </center>
68
69 </div>
70
71 <div class="Div2">
72
73 <center>
74 
75
76 <h4 style="padding:10px ;">If You are Planing A Beach Trip In your Country We Can Help You To Book Your Seats At The Lowest Rates<
77 <br>
78
79 <button>Book Now</button>
80
81 </center>
82 </div>
83
84 <div class="Div3">
85
86 <center>
87 
88
89 <h4 style="padding:10px ;">If You are Planing A Beach Trip And You Does'nt Know Anything About That Place You Can Hire A Guide At
90 <br>
91
92 <button>Hire Now</button>
93 </center>
  
```

## 5. USER GUIDE

### Hard Ware

- Intel Core i3/i5 Processor or higher
- 8 GB RAM or above
- Color SVGA
- 500 GB Hard Disk space
- Mouse
- Keyboard

## Soft Ware

- Frontend: HTML5, CSS, Bootstrap, JavaScript, jQuery,
- Data Store: JSON files or TXT files

### 5.2 Technology used





**THANK YOU**

