

ZecHub Treasury Report

Q4 2025

The purpose of this presentation is to transparently provide insight into ZecHub Treasury expenditure & Task allocation. This information is intended to inform DAO members on areas in which progress is needed.



January 6th 2026

Treasury Funds

FPF Treasury: 91.97 ZEC

ZecHub Treasury: 58.6 ZEC

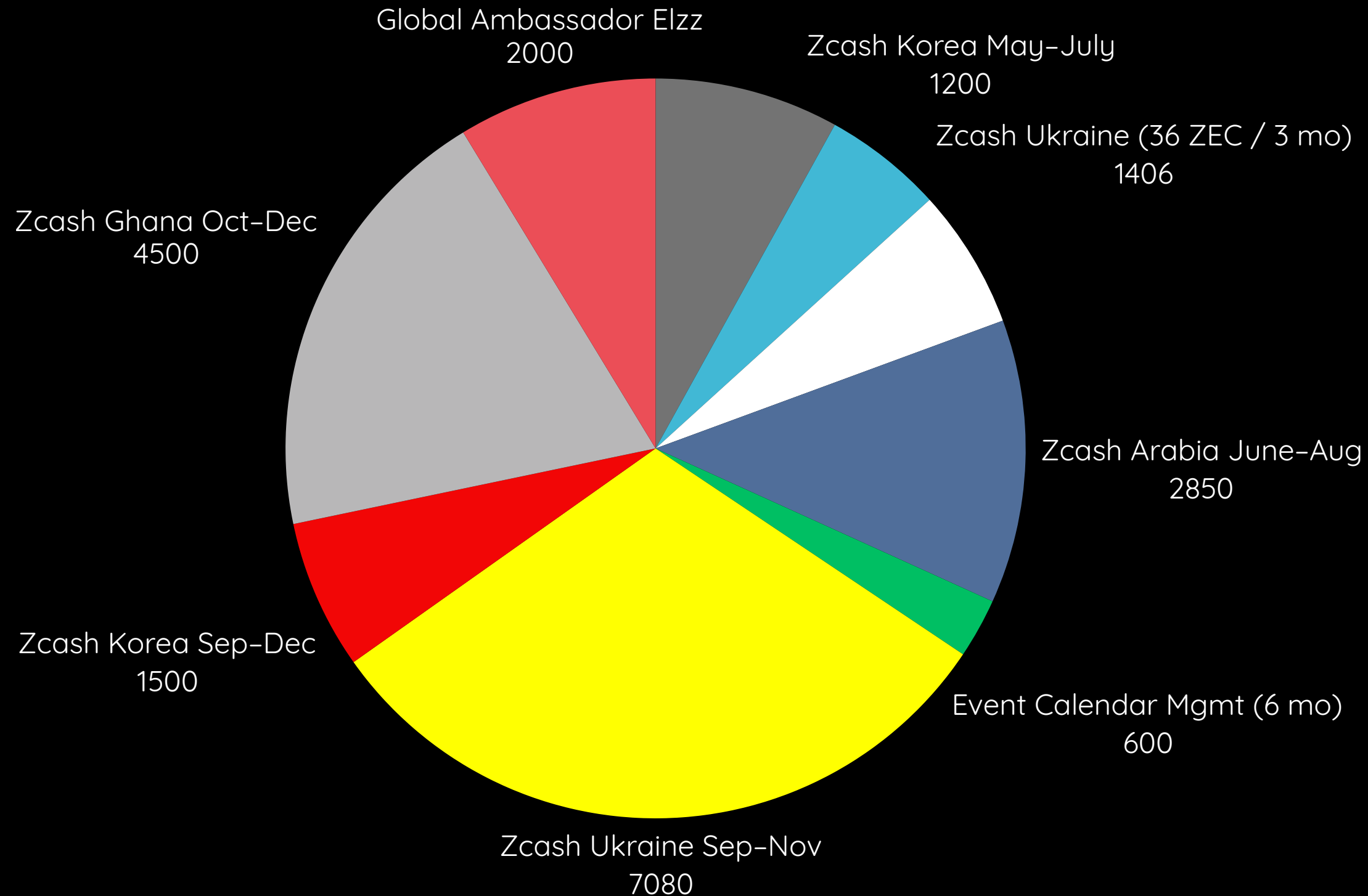
Donations Address: 417 ZEC

FPF Treasury Monthly Reports

	A	G	H	I	J	K	L	M	N	O	P	Q	R	S
1		Dec 2024	Jan 2025	Feb 2025	Mar 2025	Apr 2025	May 2025	Jun 2025	Jul 2025	Aug 2025	Sep 2025	Oct 2025	Nov 2025	Dec 2025
2	Total ZEC paid out	14.45	57.05	82.55	185.34	125.56	48.40	87.22	48.16	88.15	117.62	141.93	44.28	23.82
3	Total USD Value paid out	\$882.06	\$2,714.72	\$2,704.78	\$6,281.00	\$4,481.75	\$2,168.63	\$3,700.49	\$1,913.05	\$3,365.14	\$5,304.88	\$37,670.25	\$26,166.71	\$9,428.04
4	Total ZEC Remaining	142.03	1,084.98	1,002.43	817.09	691.53	643.13	555.91	507.75	419.60	301.99	160.07	115.79	91.97
5	Total USD Value of ZEC Remaining	\$7,983.51	\$46,860.29	\$37,691.37	\$32,218.03	\$24,936.73	\$32,362.52	\$20,385.38	\$18,751.37	\$16,952.02	\$22,480.46	\$64,804.11	\$49,450.19	\$47,048.80
6	USD/ZEC EOM Closing Price	\$56.21	\$43.19	\$37.60	\$39.43	\$36.06	\$50.32	\$36.67	\$36.93	\$40.40	\$74.44	\$404.85	\$427.07	\$511.57

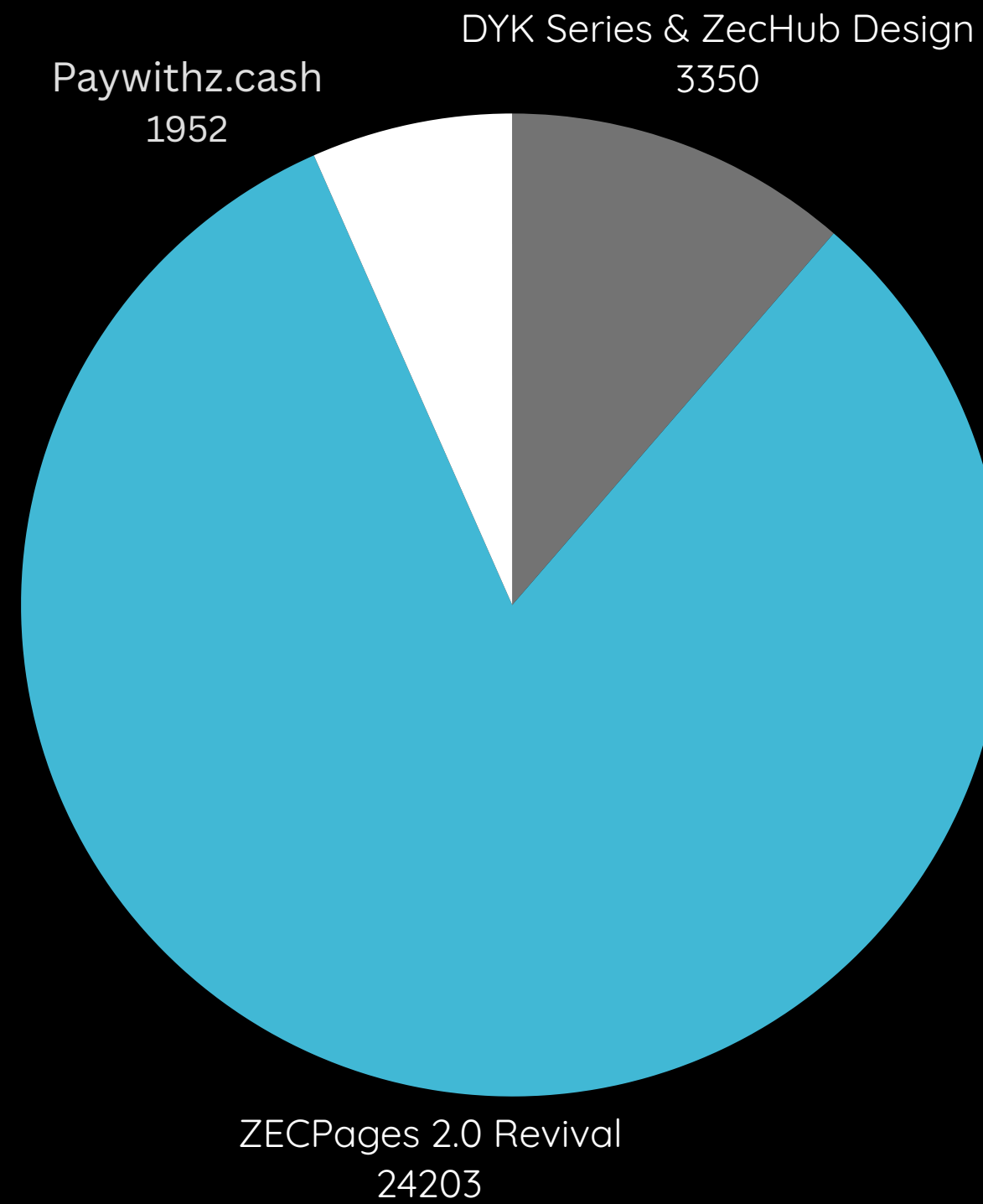
Source: ZecHub Bounty Program

Global Ambassador Projects Paid Out to Date (USD)



Source: DAO Treasury Dashboard

Community Proposal Projects Paid Out to Date (USD)



Source: DAO Treasury Dashboard

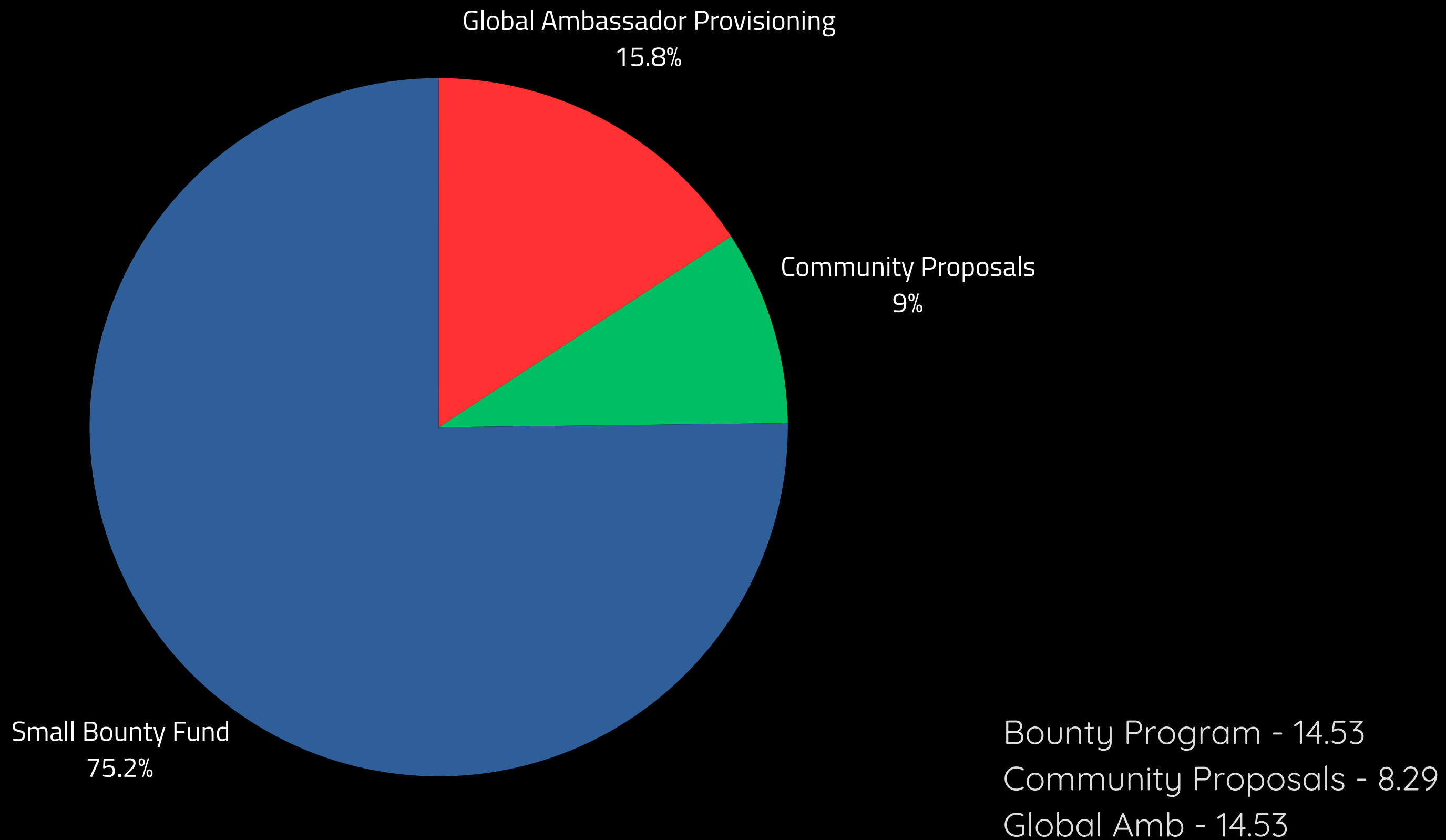
Earmarked ZEC

USD Reserved: \$7,360

ZEC Value: 14.17

ZEC Spendable: 77

Treasury Allocation (ZEC)



Bounty Pool: Basis for Allocation (per month)

- 5 Posters
- 4 Site Features
- 2 Video Tutorials
- 3 Wiki Pages
- 1 Event
- 7 Newsletters (incl. translated)

feedback