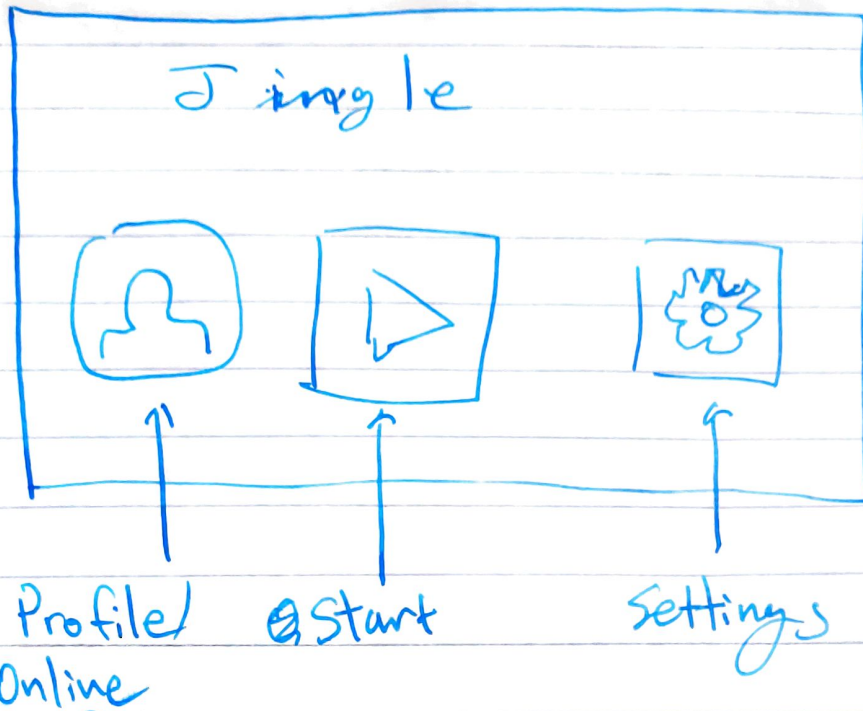


1. Title Page



2. Project Selector

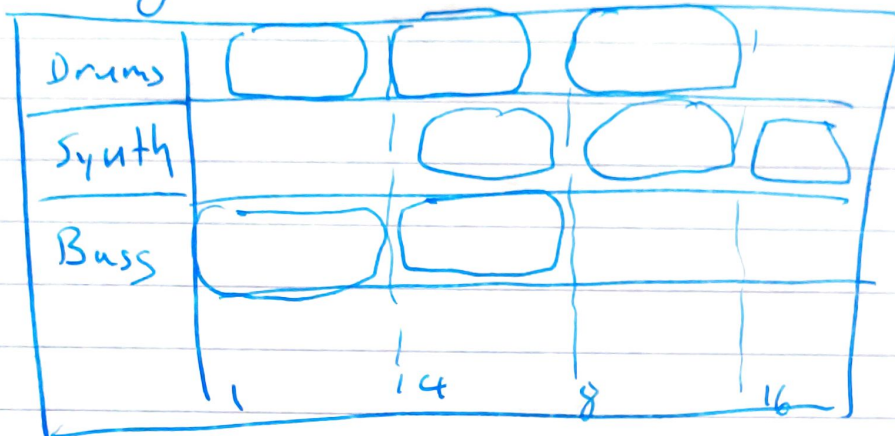
A hand-drawn diagram of a Project Selector interface. It features a table with the heading "Project:" and a list of five rows, each containing a wavy line representing a project name. To the right of the table, there are three input fields labeled "Name:", "Len:", and "Tempo:". Below these fields is a play button icon.

Project:
~~~~~
~~~~~
~~~~~
~~~~~
~~~~~

★ Name: _____  
Len: _____  
~~Tempo~~ Tempo: _____  
▶


• Lists projects and attributes

### 3. Song editor




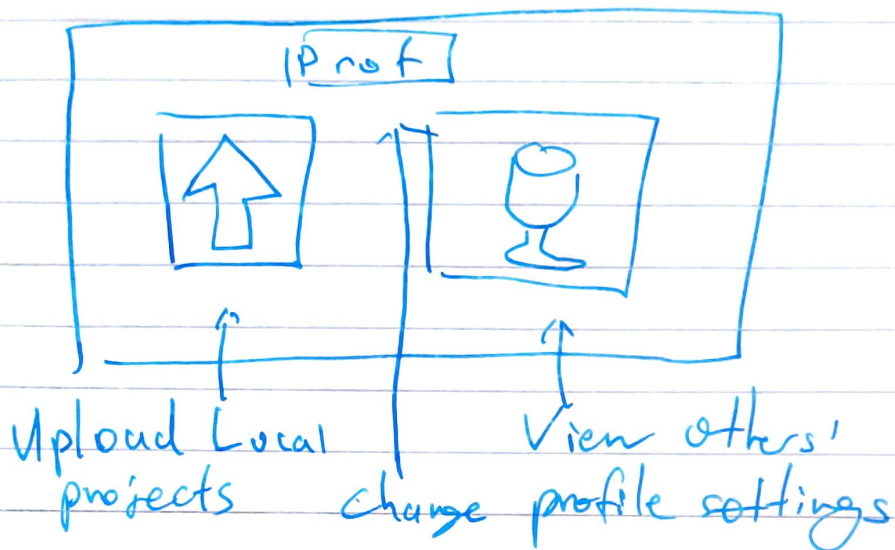
Put Patterns onto the playlist

### 4. ~~Play~~ Pattern Editor



You fill in boxes representing each beat  
↳ You can play or export what you have

### 5. Profile Mode



- ~~V~~ Vote on songs

