

# Sample Superstore profit Report

- ☐ Alabama
- ☐ Alberta
- ☐ Arizona
- ☐ Arkansas
- ☐ British Colu...
- ☐ California
- ☐ Colorado
- ☐ Connecticut
- ☐ Delaware
- ☐ District of C...
- ☐ Florida
- ☐ Georgia
- ☐ Idaho
- ☐ Illinois
- ☐ Indiana
- ☐ Iowa
- ☐ Kansas
- ☐ Kentucky
- ☐ Louisiana
- ☐ Maine
- ☐ Manitoba

2.33M

Sum of Sales

292.30K

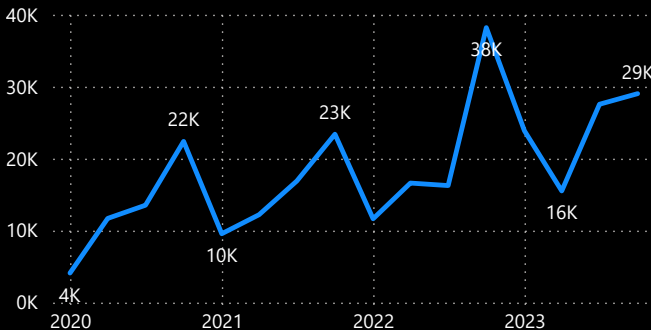
Sum of Profit

39K

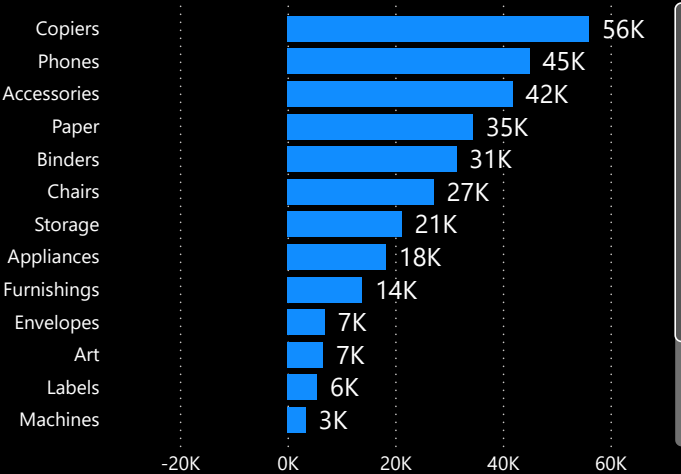
Sum of Quantity

Sub-Category	Central	East	South	West	Total
Accessories	33,956.08	45,033.37	27,276.75	61,114.12	1,67,380.32
Appliances	23,582.03	34,789.87	19,525.33	30,315.96	1,08,213.19
Art	5,765.34	7,917.60	4,655.62	9,320.46	27,659.01
Binders	58,060.79	56,302.64	37,030.34	55,961.11	2,07,354.88
Bookcases	24,157.18	43,963.92	10,899.36	36,340.74	1,15,361.20
Chairs	85,941.14	97,515.68	45,176.45	1,07,134.98	3,35,768.25
Copiers	37,259.57	54,436.72	9,299.76	49,749.24	1,50,745.29
Envelopes	4,636.87	4,375.87	3,345.56	4,170.06	16,528.36
Fasteners	778.03	1,112.82	503.32	6,138.08	8,532.24
Furnishings	15,284.36	30,825.94	17,306.68	32,181.14	95,598.13
Labels	2,451.47	2,811.66	2,353.18	5,078.73	12,695.04
Machines	26,797.38	66,106.17	53,890.96	43,130.52	1,89,925.03
Paper	17,491.90	21,175.13	14,150.98	26,722.53	79,540.54
Phones	72,403.28	1,02,361.81	58,304.44	98,773.11	3,31,842.64
Storage	45,982.90	72,360.74	35,768.06	70,532.85	2,24,644.55
Supplies	9,467.37	10,812.08	8,318.93	18,127.12	46,725.50
Tables	39,154.97	39,926.15	43,916.19	85,022.87	2,08,020.18
Total	5,03,170.67	6,91,828.17	3,91,721.91	7,39,813.61	23,26,534.35

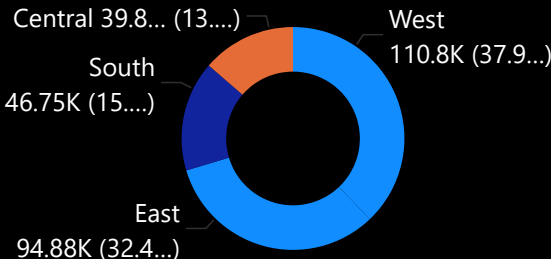
Sum of Profit by Year and Quarter



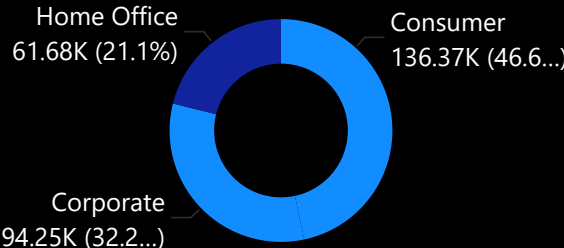
Profit by Sub-Category



Profit by Segment



Profit by Segment



Profit by Category

